Fuel Oil Daily Evening Report

London +44 20 7090 1134 - info@freightinvestor.com | Singapore +65 6535 5189 - info@freightinvestor.asia | Shanghai +86 21 63012568

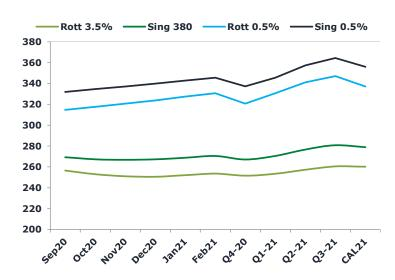
08 December 2020

Oil and Energy Market News

Oil prices end the day down at 1700GMT, printing \$48.74 per barrel, down 0.08%. Highs in the day reached \$49.00 with lows of \$48.09 per barrel.

Iraqi oil minister says that come the new year, oil will exceed the \$50 per barrel yet prices are still volatile said OPEC's second largest oil producer at an oil and gas conference on Sunday. The minister went on to say that the nation is basing its budget on a price of \$42 per barrel. (OilPrice.com)

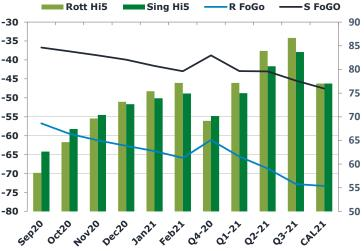
Brent					
48.74	Barges 3.5 %	Sing 380cst	Rott 0.5%	Sing 0.5%	Sing Hi5
Jan21	270.40	287.65	348.55	367.55	80
Feb21	270.40	287.40	348.80	367.80	80
Mar21	269.65	287.15	349.05	368.30	81
Apr21	268.15	285.90	349.30	368.80	83
May21	266.15	284.40	349.55	369.30	85
Jun21	264.15	282.65	349.80	369.80	87
Q1-21	270.15	287.40	348.80	367.90	81
Q2-21	266.15	284.32	349.55	369.30	85
Q3-21	259.57	278.90	350.22	370.30	91
Q4-21	252.40	273.23	350.55	371.13	98
CAL21	263.90	282.65	349.90	370.65	88



Fuel Oil Market News

The front crack opened at -6.30 before strengthening to -6.10 at the highs where it then ended the day printing at -6.15 and trading stable. The Cal21 Crack was valued at -6.90.

The front Sing and Euro weakened from yesterday to print -57.00 and -37.25.



	Rott GOFO	Sing GOFO	R FoGo	S FoGO	Rott Hi5
Jan21	135.15	117.15	-57.00	-37.25	78
Feb21	137.33	118.07	-58.93	-37.67	78
Mar21	139.87	119.29	-60.47	-38.14	79
Apr21	142.74	121.81	-61.59	-38.91	81
May21	145.85	124.57	-62.45	-39.67	83
Jun21	149.59	127.51	-63.94	-40.36	86
Q1-21	137.45	118.17	-58.80	-37.67	79
Q2-21	146.06	124.63	-62.66	-39.65	83
Q3-21	157.52	134.00	-66.87	-42.60	91
Q4-21	169.08	141.90	-70.93	-44.00	98
CAL21	150.69	127.99	-64.69	-39.99	86

DRY FFA | WET FFA | OIL | IRON ORE | STEEL | COKING COAL | CONTAINERS | FERTS | METALS | AFFA | PHYS FREIGHT

FIS Fuel Oil Daily Evening Report

London +44 20 7090 1134 - info@freightinvestor.com | Singapore +65 6535 5189 - info@freightinvestor.asia | Shanghai +86 21 63012568

08 December 2020

TIME SPREADS FUEL

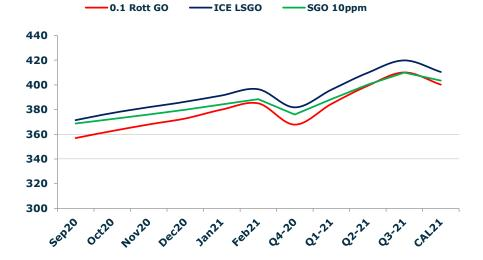
	Barges 3.5	S 380	Rott 0.5%	Sing 0.5%
Jan21/Feb21	0.00	0.25	-0.25	-0.25
Feb21/Mar21	0.75	0.25	-0.25	-0.50
Mar21/Apr21	1.50	1.25	-0.25	-0.50
Apr21/May21	2.00	1.50	-0.25	-0.50
May21/Jun21	2.00	1.75	-0.25	-0.50
Q1-21/Q2-21	4.00	3.08	-0.75	-1.40
Q2-21/Q3-21	6.58	5.42	-0.67	-1.00
Q3-21/Q4-21	7.17	5.67	-0.33	-0.83
CAL21/CAL22	10.75	10.75	10.75	1.25

GASOIL CURVES

	Rott 0.1	SGO 10ppm	ICE GO
Jan21	397.8	404.8	405.6
Feb21	399.7	405.5	407.7
Mar21	401.5	406.4	409.5
Apr21	402.4	407.7	410.9
May21	403.5	409.0	412.0
Jun21	405.2	410.2	413.7
Q1-21	399.1	405.6	407.6
Q2-21	404.0	408.9	412.2
Q3-21	409.1	412.9	417.1
Q4-21	414.2	415.1	421.5
CAL21	406.2	410.6	414.6

EW SPREAD

	EW380	EW0.5%
Jan21	17.25	19.00
Feb21	17.00	19.00
Mar21	17.50	19.25
Apr21	17.75	19.50
May21	18.25	19.75
Jun21	18.50	20.00
Q1-21	17.25	19.10
Q2-21	18.17	19.75
Q3-21	19.33	20.08
Q4-21	20.83	20.58
CAL21	18.75	20.75



Contact US:

Luke Longhurst Email: lukel@freightinvestor.com Mobile: (+44) 7966 968761

Jessie Deng Email: jessied@freightinvestor.com Mobile: (+86) 13524516743

Chris Hudson

Email: chrish@freightinvestor.com Mobile: (+44) 7738 697750

Jarryd Smith Email: jarryds@freightinvestor.com Mobile: (+65) 8798 4987 Ricky Forman Email: rickyf@freightinvestor.com Mobile: (+44) 7868 708719

Sam Twyford Email: samt@freightinvestor.com Mobile: (+44) 7729 118643

The information provided in this communication is not intended for retail clients. It is general in nature only and does not constitute advice or an offer to sell, or the solicitation of an offer to purchase any swap or other financial instruments, nor constitute any recommendation on our part. The information has been prepared without considering your investment objectives, financial situation, or knowledge and experience. This material is not a research report and is not intended as such. FIS is not responsible for any trading decisions taken based on this communication. Trading swaps and over-the-counter derivatives, exchange-traded derivatives, and options involve substantial risk and are not suitable for all investors. You are advised to perform an independent investigation to determine whether a transaction is suitable for you. No part of this material may be copied or duplicated in any form by any means or redistributed without our prior written consent. Freight Investor Services Ltd (FIS) is authorised and regulated by the Financial Conduct Authority (FRN: 211452) and is a member of the National Futures Association ("NFA"). Freight Investor Services PTE Ltd ('FIS PTE') is a private limited company, incorporated and registered in Singapore with company number 200603922G, and has subsidiary offices in India and Shanghai. Freight Investor Solutions DMCC ('FIS DMCC') is a private limited company, incorporated and registered in Dubai with company number DMCC1225. Further information about FIS including the location of its offices can be found on our website at www.freightinvestorservices.com