DRY FFA | WET FFA | <mark>OIL</mark> | IRON ORE | STEEL | COKING COAL | CONTAINERS | FERTS | METALS | AFFA | PHYS FREIGH

FIS Fuel Oil Daily Evening Report

London +44 20 7090 1134 - info@freightinvestor.com | Singapore +65 6535 5189 - info@freightinvestor.asia | Shanghai +86 21 63012568

11 December 2020

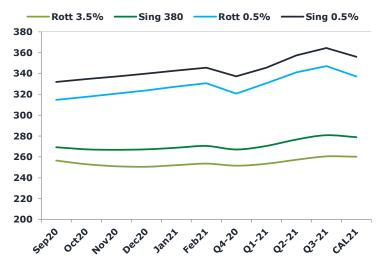
Oil and Energy Market News

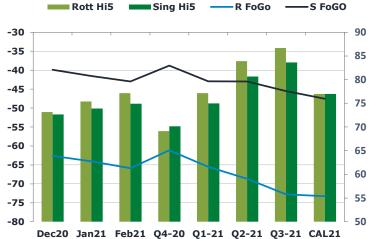
Oil prices end the day down at 1620GMT, printing \$50.14 per barrel, down 0.26%. Highs in the day reached \$50.74 with lows of \$49.74 per barrel.

Oil is well on course for its sixth weekly gain as the Fed approves the vaccine for the Coronavirus as the hopes for demand rebound quickly and demand for oil comes back online just as quick. The one sticking point from the UK perspective is the lack of a BREXIT deal that seems to be ever increasingly unattainable, as the EU and the UK are at loggerheads over fishing deals.

Brent

50.14	Barges 3.5 %	Sing 380cst	Rott 0.5%	Sing 0.5%	Sing Hi5
Jan21	274.85	291.85	356.92	374.92	83
Feb21	275.35	291.60	357.42	375.67	84
Mar21	274.85	291.35	357.92	376.42	85
Apr21	273.35	290.10	358.42	377.17	87
May21	271.60	288.60	358.92	377.92	89
Jun21	269.60	286.85	359.17	378.67	92
Q1-21	275.00	291.60	357.40	375.65	84
Q2-21	271.52	288.52	358.84	377.92	89
Q3-21	264.60	283.35	359.67	379.59	96
Q4-21	257.43	278.18	360.17	379.92	102
CAL21	266.80	285.55	359.80	382.05	97





Fuel Oil Market News

The front crack opened at -7.00 before weakening to a low of -7.30, but then strengthening throughout the afternoon -6.75 The Cal21 Crack was valued at -7.5.

The front Sing and Euro ended the day printing -57.25 and -37.25.

1					
	Rott GOFO	Sing GOFO	R FoGo	S FoGO	Rott Hi5
Jan21	139.32	120.32	-57.25	-37.25	82
Feb21	141.35	121.16	-59.28	-37.10	82
Mar21	143.13	122.01	-60.06	-36.94	83
Apr21	145.68	124.08	-60.61	-37.01	85
May21	148.31	126.32	-60.99	-37.01	87
Jun21	151.53	128.89	-61.96	-37.08	90
Q1-21	141.30	121.16	-58.90	-37.11	82
Q2-21	148.50	126.43	-61.19	-37.03	87
Q3-21	159.37	134.31	-64.31	-38.07	95
Q4-21	170.77	140.62	-68.04	-38.88	103
CAL21	155.32	130.49	-62.32	-33.99	93

DRY FFA | WET FFA | OIL | IRON ORE | STEEL | COKING COAL | CONTAINERS | FERTS | METALS | AFFA | PHYS FREIGH

FIS Fuel Oil Daily Evening Report

London +44 20 7090 1134 - info@freightinvestor.com | Singapore +65 6535 5189 - info@freightinvestor.asia | Shanghai +86 21 63012568

11 December 2020

TIME SPREADS FUEL

	Barges 3.5	S 380	Rott 0.5%	Sing 0.5%
Jan21/Feb21	-0.50	0.25	-0.50	-0.75
Feb21/Mar21	0.50	0.25	-0.50	-0.75
Mar21/Apr21	1.50	1.25	-0.50	-0.75
Apr21/May21	1.75	1.50	-0.50	-0.75
May21/Jun21	2.00	1.75	-0.25	-0.75
Q1-21/Q2-21	3.48	3.08	-1.44	-2.27
Q2-21/Q3-21	6.92	5.17	-0.83	-1.67
Q3-21/Q4-21	7.17	5.17	-0.50	-0.33
CAL21/CAL22	10.75	10.75	10.75	-10.25

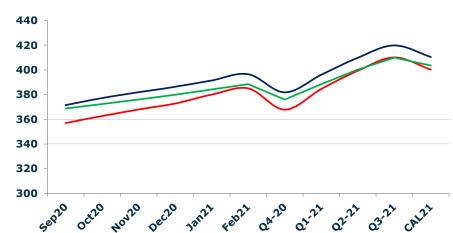
GASOIL CURVES

	Rott 0.1	SGO 10ppm	ICE GO
Jan21	406.4	412.2	414.2
Feb21	408.7	412.8	416.7
Mar21	410.0	413.4	418.0
Apr21	410.5	414.2	419.0
May21	411.4	414.9	419.9
Jun21	412.6	415.7	421.1
Q1-21	407.8	412.8	416.3
Q2-21	411.8	414.9	420.0
Q3-21	416.0	417.7	424.0
Q4-21	421.0	418.8	428.2
CAL21	413.7	416.0	422.1

EW SPREAD

17.00	18.00
16.25	18.25
16.50	18.50
16.75	18.75
17.00	19.00
17.25	19.50
16.60	18.25
17.00	19.08
18.75	19.92
20.75	19.75
18.75	22.25
	16.25 16.50 16.75 17.00 17.25 16.60 17.00 18.75





Contact US:

Luke Longhurst

Email: lukel@freightinvestor.com **Mobile:** (+44) 7966 968761

Jessie Deng

Email: jessied@freightinvestor.com Mobile: (+86) 13524516743

Chris Hudson

Email: chrish@freightinvestor.com **Mobile:** (+44) 7738 697750

Jarryd Smith

Email: jarryds@freightinvestor.com Mobile: (+65) 8798 4987

Ricky Forman

Email: rickyf@freightinvestor.com **Mobile:** (+44) 7868 708719

Sam Twyford

Email: samt@freightinvestor.com Mobile: (+44) 7729 118643

The information provided in this communication is not intended for retail clients. It is general in nature only and does not constitute advice or an offer to sell, or the solicitation of an offer to purchase any swap or other financial instruments, nor constitute any recommendation on our part. The information has been prepared without considering your investment objectives, financial situation, or knowledge and experience. This material is not a research report and is not intended as such. FIS is not responsible for any trading decisions taken based on this communication. Trading swaps and over-the-counter derivatives, exchange-traded derivatives, and options involve substantial risk and are not suitable for all investors. You are advised to perform an independent investigation to determine whether a transaction is suitable for you. No part of this material may be copied or duplicated in any form by any means or redistributed without our prior written consent. Freight Investor Services Ltd (FIS) is authorised and regulated by the Financial Conduct Authority (FRN: 211452) and is a member of the National Futures Association ("NFA"). Freight Investor Services PTE Ltd ('FIS PTE') is a private limited company, incorporated and registered in Singapore with company number 200603922G, and has subsidiary offices in India and Shanghai. Freight Investor Solutions DMCC ('FIS DMCC') is a private limited company, incorporated and registered in Dubai with company number DMCC1225. Further information about FIS including the location of its offices can be found on our website at www.freightinvestorservices.com