

Capesize & Panamax FFA Daily Report

London +44 20 7090 1120 - info@freightinvestor.com | Singapore +65 6535 5189 - info@freightinvestor.asia

Shanghai +86 21 6335 4002 | Dubai +971 4 4493900

29 January 2021

Capesize Commentary

An end of week/month bounce for the derivative as some shorts closed out as the index continued to decline albeit at a slower pace. With February starting to price next week, the discounts started to tempt buyers back with a resultant knock on effect on March and Q2 which also lifted. The physical picture still remians unclear, C3 for end Feb is looking a touch firmer with 17.10, 17.25 and 17.50 reported fixed although discounts are widely available for later stems which become index fixtures next week. All in all, a quiet end in terms of paper volumes with all eyes on next week! Have a great weekend.

Panamax Commentary

A rangebound morning to end the week on as Feb and March hovered around the \$12000 mark and Q2 to Q4 saw good support but people were happy to sit and wait to see how the day unfolded. The main action happened after index (up 15) which was better than many expected prompting an initial fluury of buying with Feb and March pushing to \$12350, q2 to \$12700 and q3 to \$12700 before sellers showed their hand and halted any further push. Further out cal22 printed \$10800 with little change elsewhere. Closed the week just off the days highs with support seen \$150 lower. A good wekend to all after the busiest month in 10+ years on pmx.

Capesize 5 Time Charter Average

Spot	1567	Chg	-	458
MTD	2167	78		
YTD	2167	' 8		
Per	Bid	Offer	Mid	Cho

YTD	2167	8								
Per	Bid	Offer			Mid	Chg				
Jan 21	21678	216	78	2	1678	78				
Feb 21	11900	121	00	1:	2000	875				
Mar 21	10900	111	00	1	1000	450				
Q1 21	14800	150	00	1	4900	475				
Q2 21	12850	13000		1:	2925	325				
Q3 21	17350	17500		17500		17500		1	7425	200
Q4 21	17050	17250		17250		1	7150	175		
Q1. 22	10000	10350		10350		1	0175	125		
Q2. 22	12250	12500		1:	2375	125				
Cal 21	15450	15690		1:	5570	264				
Cal 22	14100	14300		14300		1.	4200	50		
Cal 23	13500	137	'50	1:	3625	200				
Cal 24	13200	136	00	1	3400	100				

Panamax 4 Time Charter Average

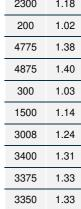
Tunamax Timo Ghartor Avorago							
Spot	13359	Chg	15				
MTD	12989						
YTD	12989						

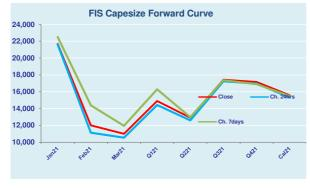
Per	Bid	Offer	Mid	Chg
Jan 21	12989	12989	12989	-11
Feb 21	12300	12400	12350	350
Mar 21	12300	12400	12350	250
Q1 21	12500	12700	12600	238
Q2 21	12700	12750	12725	275
Q3 21	12600	12700	12650	175
Q4 21	12200	12350	12275	150
Q1. 22	9750	10000	9875	25
Q2. 22	10750	11000	10875	0
Cal 21	12500	12625	12563	200
Cal 22	10750	10850	10800	63
Cal 23	10200	10300	10250	0
Cal 24	9950	10150	10050	0

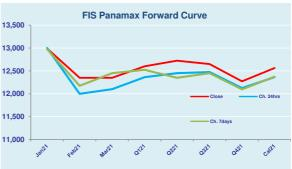
Spread Ratio

2316 1.17

8688	1.67
8688	1.67
Spread	Ratio
8689	1.67
-350	0.97
-1350	0.89
2300	1.18







Page 1 of 2

Disclaimer: The information provided in this communication is not intended for retail clients. It is general in nature only and does not constitute advice of an offer to sell, or the solicitation of an offer to purchase any swap or other financial instruments, nor constitute any recommendation on our part. The information has been prepared without considering your investment objectives, financial situation, or knowledge and experience. This material is not a research report and is not intended as such. FIS is not responsible for any trading decisions taken based on this communication. Trading swaps and overthe-counter derivatives, exchange-traded derivatives, and options involve substantial risk and are not suitable for all investors. You are advised to perform an independent investigation to determine whether a transaction is suitable for you. No part of this material may be copied or duplicated in any form by any means or redistributed without our prior written consent. Freight Investor Services Ltd (FIS) is authorised and regulated by the Financial Conduct Authority (FRN: 211452) and is a member of the National Futures Association ("NFA"). Freight Investor Services PTE Ltd ("FIS PTE") is a private limited company, incorporated and registered in Singapore with company number 200603922G, and has subsidiary offices in India and Shanghai. Freight Investor Solutions DMCC ("FIS DMCC") is a private limited company, incorporated and registered in Dubai with company number DMCC1225. Further information about FIS including the location of its offices can be found on our website at www.freightinvestorservices.com

FIS

Capesize & Panamax FFA Daily Report

London +44 20 7090 1120 - info@freightinvestor.com | Singapore +65 6535 5189 - info@freightinvestor.asia Shanghai +86 21 6335 4002 | Dubai +971 4 4493900

29 January 2021

Capesiz	e C3					
Spot	17.2	17.25		ng	0.27	
MTD	18.29	9	9			
YTD	18.29	9				
Per	Bid	Of	fer		Mid	Chg
Jan 21	18.29	18.	.29	1	8.29	-0.01
Feb 21	15.00	16.00		1	5.50	0.00
Mar 21	14.25	15.25		1	4.75	0.00
Q1 21	15.85	16.	.51	1	6.18	-0.00
Q2 21	14.50	15.	.50	1	5.00	0.00
Cal 21	16.00	17.	.00	1	6.50	0.00
Cal 22	15.00	16.	.00	1	5.50	0.00

Capesize C5							
Spot	6.15		Chg		-0.10		
MTD	8.34	ļ.					
YTD	8.34	ļ					
Per	Bid	Off	er		Mid	Chg	
Jan 21	8.34	8.34			8.34	-0.21	
Feb 21	6.15	6.40			6.28	-0.23	
Mar 21	6.15	6.35			6.25	-0.45	
Q1 21	6.88	7.03			6.96	-0.29	
Q2 21	7.10	7.40			7.25	0.00	
Cal 21	7.00	7.6	65		7.33	0.00	
Cal 22	6.50	7.2	25		6.88	0.00	

Spread	Ratio
11.10	2.81
9.94	2.19
9.94	2.19
Spread	Ratio
9.94	2.19
9.23	2.47
8.50	2.36
9.22	2.33
7.75	2.07
9.18	2.25
8.63	2.25

			\sim
Cai	188	178	/

Capesiz	C 01					
Spot	11.49	11.49		ng	-0.23	
MTD	12.30	6				
YTD	12.30	6				
Per	Bid	Of	fer		Mid	Chg
Jan 21	12.36	12.	.36	1	2.36	-0.04
Feb 21	9.75	10.	.75	1	0.25	0.00
Mar 21	9.25	10.25		,	9.75	0.00
Q1 21	10.45	11.	.12	1	0.79	-0.01
Q2 21	8.50	9.	50		9.00	0.00
Cal 21	9.25	10.	.00		9.63	0.00
Cal 22	8.25	9.	25	- 1	8.75	0.00
Cal 23	8.35	8.8	85		8.60	0.00

Panamax P1A	
-------------	--

Spot	1705	7055		ng	290	
MTD	1647	0				
YTD	1647	0				
Per	Bid	Offer			Mid	Chg
Jan 21	14750	15250		15000		0
Feb 21	13000	14000		1	3500	500
Mar 21	13000	14000		1	3500	625
Q1 21	13600	14400		1	4000	375
Q2 21	13250	139	900	1	3575	0

Panamax P8

Spot	36.5	4	Chg		0.007	
MTD	35.3	2				
YTD	35.3	2				
Per	Bid	Off	er		Mid	Chg
Jan 21	33.40	35.	40	(34.40	0.00
Feb 21	34.40	36.	40	(35.40	0.00
Mar 21	31.50	33.	50	(32.50	0.00
Q1 21	33.10	35.	10	(34.10	0.00
Q2 21	32.05	34.	05	(33.05	0.00

Panamax 2A

Spot	2383	6	Cl	ng	-5	
MTD	2336	2				
YTD	2336	2				
Per	Bid	Of	fer		Mid	Chg
Jan 21	21500	22250		2	1875	0
Feb 21	20500	212	50	2	0875	0
Mar 21	20500	212	50	2	0875	0
Q1 21	20850	21550		2	1200	0
Q2 21	20750	215	00	2	1125	0
Coat Dries C	- Sauraa Bal	.i.				

Panamax	3A
---------	-----------

Spot	1283	8	CI	ng	-2	13
MTD	1261	3				
YTD	1261	3				
Per	Bid	Off	er		Mid	Chg
Jan 21	10750	11500		11125		0
Feb 21	10000	107	50	1	0375	0
Mar 21	10000	107	50	1	0375	0
Q1 21	10250	110	00	1	0625	0
Q2 21	10000	107	50	1	0375	0

10998	1.86
10750	1.85
10750	1.85
Spread	Ratio
Spread 10750	Ratio 1.97
•	

Spread Ratio

10500 2.01 10575 2.00 10750 2.04

Spot Price Source: Baltic

Page 2 of 2