FIS Fuel Oil Daily Evening Report

London +44 20 7090 1134 - info@freightinvestor.com | Singapore +65 6535 5189 - info@freightinvestor.asia | Shanghai +86 21 63012568

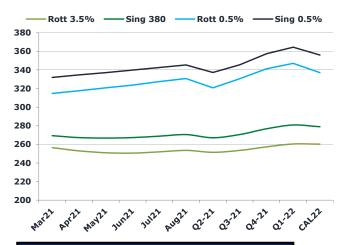
09 February 2021

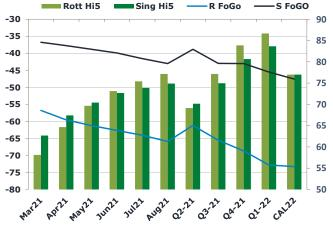
Brent crude oil front month for April futures ended the day up on Tuesday, printing \$60.89 at 1650GMT, up 0.5%. Highs in the day reached \$61.27 and lows touched \$60.05.

Oil and Energy Market News

Top exporter Saudi Arabia is curbing supply in February and March, on top of cuts by producers in the Organization of the Petroleum Exporting Countries and their allies, prompting forecasts of a supply deficit this year. Also, Libya's output has fallen to 1.04 million barrels per day (bpd) from 1.3 million bpd late last year due to an ongoing strike by Petroleum Facilities Guards, a Libyan oil source said on Monday. (Reuters)

Brent					
60.89	Barges 3.5 %	Sing 380cst	Rott 0.5%	Sing 0.5%	Sing Hi5
Mar21	339.35	355.60	447.53	473.78	118
Apr21	338.85	354.10	444.28	468.53	114
May21	336.60	351.60	441.03	464.03	112
Jun21	333.35	348.35	438.28	460.53	112
Jul21	329.85	344.60	435.53	457.03	112
Aug21	325.60	341.10	433.03	454.03	113
Q2-21	336.25	351.35	441.20	464.35	113
Q3-21	325.35	340.93	433.11	454.11	113
Q4-21	310.52	329.52	426.94	446.53	117
Q1-22	302.35	322.35	422.61	441.53	119
CAL22	293.90	314.90	410.90	434.90	120





Fuel Oil Market News

The front crack for march opened at -6.80 this morning before weakening throughout the afternoon. The front Barges crack ended the day printing -7.00 this evening. The Cal 22 crack was valued at -9.15.

The Singapore FOGO ended the day trading at -25.75, with the Euro Fogo printing -51.75.

	Rott GOFO	Sing GOFO	R FoGo	S FoGO	Rott Hi5
Mar21	159.43	143.93	-51.25	-25.75	108
Apr21	160.45	144.31	-55.03	-29.88	105
May21	162.61	145.69	-58.18	-33.26	104
Jun21	165.60	147.82	-60.68	-35.65	105
Jul21	168.94	150.46	-63.26	-38.03	106
Aug21	173.07	152.84	-65.64	-39.91	107
Q2-21	162.90	145.94	-57.95	-32.94	105
Q3-21	173.37	153.03	-65.61	-39.85	108
Q4-21	186.06	160.85	-69.63	-43.84	116
Q1-22	191.69	165.56	-71.43	-46.38	120
CAL22	198.56	170.81	-81.56	-50.81	117

DRY FFA | WET FFA | OIL | IRON ORE | STEEL | COKING COAL | CONTAINERS | FERTS | METALS | AFFA | PHYS FREIGHT

Fuel Oil Daily Evening Report

London +44 20 7090 1134 - info@freightinvestor.com | Singapore +65 6535 5189 - info@freightinvestor.asia | Shanghai +86 21 63012568

09 February 2021

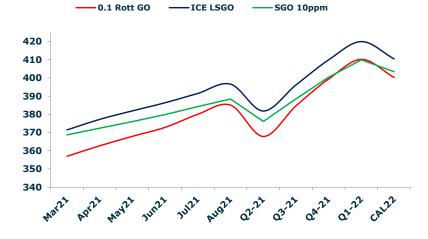
TIME SPREADS FUEL

	Barges 3.5	S 380	Rott 0.5%	Sing 0.5%
Mar21/Apr21	0.50	1.50	3.25	5.25
Apr21/May21	2.25	2.50	3.25	4.50
May21/Jun21	3.25	3.25	2.75	3.50
Jun21/Jul21	3.50	3.75	2.75	3.50
Jul21/Aug21	4.25	3.50	2.50	3.00
Q2-21/Q3-21	10.90	10.42	8.09	10.24
Q3-21/Q4-21	14.83	11.42	6.17	7.58
Q4-21/Q1-22	8.17	7.17	4.33	5.00
CAL22/CAL23	10.75	10.75	10.75	18.25

SGO 10ppm ICE GO Rott 0.1 Mar21 499.5 498.8 491.0 491.3 498.4 499.3 Apr21 491.2 497.3 499.2 Mav21 Jun21 490.5 496.2 499.0 490.3 495.1 498.8 Jul21 490.2 493.9 498.7 Aug21 Q2-21 490.7 497.3 499.2 490.5 498.7 Q3-21 494.0 Q4-21 488.6 490.4 496.6 Q1-22 486.8 487.9 494.0 492.5 CAL22 484.1 485.7

EW SPREAD

	EW380	EW0.5%
Mar21	16.25	26.25
Apr21	15.25	24.25
May21	15.00	23.00
Jun21	15.00	22.25
Jul21	14.75	21.50
Aug21	15.50	21.00
Q2-21	15.10	23.15
Q3-21	15.58	21.00
Q4-21	19.00	19.58
Q1-22	20.00	18.92
CAL22	21.00	24.00



Contact US:

Luke Longhurst Email: lukel@freightinvestor.com Mobile: (+44) 7966 968761

Jessie Deng Email: jessied@freightinvestor.com Mobile: (+86) 13524516743

Chris Hudson Email: chrish@freightinvestor.com Mobile: (+44) 7738 697750

Jarryd Smith Email: jarryds@freightinvestor.com Mobile: (+65) 8798 4987 Ricky Forman Email: rickyf@freightinvestor.com Mobile: (+44) 7868 708719

Sam Twyford Email: samt@freightinvestor.com Mobile: (+44) 7729 118643

The information provided in this communication is not intended for retail clients. It is general in nature only and does not constitute advice or an offer to sell, or the solicitation of an offer to purchase any swap or other financial instruments, nor constitute any recommendation on our part. The information has been prepared without considering your investment objectives, financial situation, or knowledge and experience. This material is not a research report and is not intended as such. FIS is not responsible for any trading decisions taken based on this communication. Trading swaps and over-the-counter derivatives, exchange-traded derivatives, and options involve substantial risk and are not suitable for all investors. You are advised to perform an independent investigation to determine whether a transaction is suitable for you. No part of this material may be copied or duplicated in any form by any means or redistributed without our prior written consent. Freight Investor Services Ltd (FIS) is authorised and regulated by the Financial Conduct Authority (FRN: 211452) and is a member of the National Futures Association ("NFA"). Freight Investor Services PTE Ltd ('FIS DTE') is a private limited company, incorporated and registered in Sudapore with company number 200603922G, and has subsidiary offices in India and Shanghai. Freight Investor Solutions DMCC ('FIS DMCC') is a private limited company, incorporated and registered in Dubai with company number DMCC1225. Further information about FIS including the location of its offices can be found on our website at www.freightinvestorservices.com

GASOIL CURVES