

Capesize & Panamax FFA Daily Report

London +44 20 7090 1120 - info@freightinvestor.com | Singapore +65 6535 5189 - info@freightinvestor.asia Shanghai +86 21 6335 4002 | Dubai +971 4 4493900

05 February 2021

Capesize Commentary

Although paper rates pushed up there was very little on the offer on the way up which left for a very sparse day for volumes. The index is flattening off and was only marginally negative today which may keep buyer's interested as we enter next week.

Panamax Commentary

It was a very busy close to the week on Panamax paper with rates continuing to push as the ATL gains further momentum and shorts are squeezed into covering. Rates shot up sharply in the morning session and continued higher after a good nudge upwards on the index. Feb and Mar traded up in good size to print highs of \$13500 and \$13350 respectively, Q2 pushed north of \$13k resistance and Q34 traded \$12650. There was also renewed interest in the longer dated contracts with Cal22 trading in some size inside \$10900-11000, Cal23-24 traded \$10135 and Cal25 trdd \$9500. Prompts remained supported into the close. Good weekend to all.

Capesize 5 Time Charter Average

Spot	12662	Chg	-	110
мтр	13561			
YTD	20054			
Dor	Rid	Offer	Mid	Chr

YTD	2005	4					
Per	Bid	Of	fer		Mid	Chg	
Feb 21	10700	110	00	1	0850	475	
Mar 21	9250	96	50	9	9450	200	
Apr 21	11150	116	50	1	1400	500	
Q2 21	12600	129	00	1:	2750	300	
Q3 21	17500	178	00	1	7650	250	
Q4 21	17250	176	50	1	7450	125	
Q1. 22	10350	107	'50	1	0550	100	
Q2. 22	12300	126	00	1:	2450	0	
Q3. 22	17000	173	00	1	7150	25	
Cal 22	14400	146	00	1-	4500	100	
Cal 23	13800	14000		1:	3900	0	
Cal 24	13400	13750		1	3575	0	
Cal 25	13100	135	00	1	3300	0	

Panamax 4 Time Charter Average

Tunumux 4 Time Onarter Average							
Spot	13624	Chg	302				
MTD	13365						
YTD	13065						

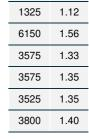
Per	Bid	Offer	Mid	Chg
Feb 21	13350	13500	13425	675
Mar 21	13250	13350	13300	750
Apr 21	13250	13450	13350	450
Q2 21	13250	13400	13325	525
Q3 21	12750	12900	12825	150
Q4 21	12100	12300	12200	175
Q1. 22	9950	10150	10050	175
Q2. 22	11000	11250	11125	375
Q3. 22	10750	11250	11000	0
Cal 22	10900	10950	10925	100
Cal 23	10250	10400	10325	50
Cal 24	9950	10150	10050	0
Cal 25	9400	9600	9500	125

Spread Ratio

0.93

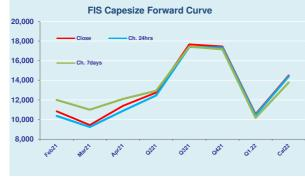
-962

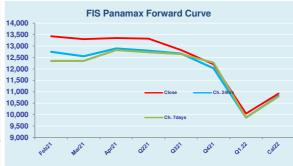
196	1.01
6990	1.54
Spread	Ratio
-2575	0.81
-3850	0.71
-1950	0.85
-575	0.96
4825	1.38
5250	1.43



500

1.05





Page 1 of 2

Disclaimer: The information provided in this communication is not intended for retail clients. It is general in nature only and does not constitute advice or an offer to sell, or the solicitation of an offer to purchase any swap or other financial instruments, nor constitute any recommendation on our part. The information has been prepared without considering your investment objectives, financial situation, or knowledge and experience. This material is not a research report and is not intended as such. FIS is not responsible for any trading decisions taken based on this communication. Trading swaps and overthe-counter derivatives, exchange-traded derivatives, and options involve substantial risk and are not suitable for all investors. You are advised to perform an independent investigation to determine whether a transaction is suitable for you. No part of this material may be copied or duplicated in any form by any means or redistributed without our prior written consent. Freight Investor Services Ltd (FIS) is authorised and regulated by the Financial Conduct Authority (FRN: 211452) and is a member of the National Futures Association ("NFA"). Freight Investor Services PTE Ltd ('FIS PTE') is a private limited company, incorporated and registered in Singapore with company number 200603922G, and has subsidiary offices in India and Shanghai. Freight Investor Solutions DMCC ('FIS DMCC') is a private limited company, incorporated and registered in Dubai with company number DMCC1225. Further information about FIS including the location of its offices can be found on our website at www.freightinvestorservices.com

FIS

Capesize & Panamax FFA Daily Report

London +44 20 7090 1120 - info@freightinvestor.com | Singapore +65 6535 5189 - info@freightinvestor.asia Shanghai +86 21 6335 4002 | Dubai +971 4 4493900

05 February 2021

Capesize C3								
Spot	16.5	2	CI	ng -0		.10		
MTD	16.7	2						
YTD	17.9	7						
Per	Bid	Of	fer		Mid	Chg		
Feb 21	16.00	17.	.00	1	6.50	0.00		
Mar 21	14.75	15.75		1	5.25	0.00		
Apr 21	14.75	15.	.75	15.25		0.00		
Q2 21	15.25	16.	.17	15.71		0.00		
Q3 21	14.50	15.	.50	1	5.00	0.00		
Cal 22	15.00	16.	.00	1	5.50	0.00		

0.00

Capesize C5							
Spot	6.01		Chg		0.07		
MTD	5.98	3					
YTD	7.87	7					
Per	Bid	Off	er		Mid	Chg	
Feb 21	6.20	6.35			6.28	0.13	
Mar 21	6.25	6.50			6.38	-0.03	
Apr 21	6.75	7.1	10		6.93	0.05	
Q2 21	7.00	7.3	30		7.15	0.00	
Q3 21	7.75	8.15			7.95	0.00	
Cal 22	6.50	7.1	15		6.83	0.00	
Cal 23	6.25	7.2	25		6.75	0.00	

Spread	Ratio
10.51	2.75
10.74	2.80
10.10	2.28
Spread	Ratio
10.23	2.63
8.88	2.39
8.33	2.20
8.56	2.20
7.05	1.89
8.68	2.27
8.50	2.26

Capesize C7

Cal 23 14.75 15.75

Capesiz	e 07					
Spot	9.84		Chg		-0.13	
MTD	10.42	2				
YTD	11.97	7				
Per	Bid	Of	fer		Mid	Chg
Feb 21	10.50	11.	.50	1	1.00	0.00
Mar 21	10.00	11.	.00	1	0.50	0.00
Apr 21	10.50	11.	.50	1	1.00	0.00
Q2 21	10.75	11.	.75	1	1.25	0.00
Q3 21	11.50	12.	.50	1	2.00	0.00
Cal 22	9.25	10.25			9.75	0.00
Cal 23	8.25	9.25			8.75	0.00
Cal 24	8.35	8.8	85		8.60	0.00

Panamax	P	8
---------	---	---

· anamax · o							
Spot	36.6	6	Chg		0.528		
MTD	36.32						
YTD	35.5	2					
Per	Bid	Offer			Mid	Chg	
Feb 21	33.40	35.40		(34.40	0.00	
Mar 21	34.40	36.	40	35.40		0.00	
Apr 21	31.50	33.	50	32.50		0.00	
Q2 21	33.10	35.	10	34.10		0.00	
Q3 21	32.05	34.	05	33.05		0.00	

Panamax P1A

Spot 18100

MTD	17513					
YTD	1667	16679				
Per	Bid	Offer			Mid	Chg
Feb 21	14250	15000		1	4625	750
Mar 21	13750	14500		1	4125	1000
Apr 21	13500	14250		1	3875	250
Q2 21	13250	14000		1	3625	667
Q3 21	12750	135	500	1	3125	0

Chg

415

Panamax 2A

Spot	24677		Chg		545	
MTD	24082					
YTD	2350	6				
Per	Bid	Of	fer		Mid	Chg
Feb 21	21250	22000		2	1625	1000
Mar 21	21250	22000		2	1625	500
Apr 21	20750	21500		2	1125	250
Q2 21	20500	21250		20875		250
Q3 21	21000	217	'50	2	1375	0

Panamax 3A

Spot	12513		Chg		15	
MTD	12578					
YTD	1260	6				
Per	Bid	Off	er		Mid	Chg
Feb 21	10750	11250		1	1000	875
Mar 21	10750	11500		1	1125	750
Apr 21	10500	11250		1	0875	500
Q2 21	10250	11000		1	0625	500
Q3 21	10000	107	50	1	0375	250

12164	1.97
11504	1.91
10900	1.86
Spread	Ratio
Spread 10625	Ratio 1.97
•	

Spread Ratio

10500	1.94
10250	1.94
10250	1.96
11000	2.06

Spot Price Source: Baltic

Page 2 of 2