DRY FFA | WET FFA | OIL | IRON ORE | STEEL | COKING COAL | CONTAINERS | FERTS | METALS | AFFA | PHYS FREIGHT

FIS Fuel Oil Daily Evening Report

London +44 20 7090 1134 - info@freightinvestor.com | Singapore +65 6535 5189 - info@freightinvestor.asia | Shanghai +86 21 63012568

19 April 2021

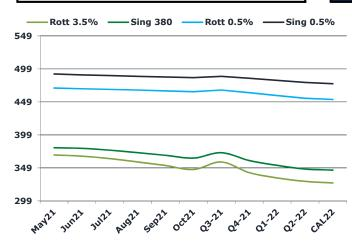
Oil and Energy Market News

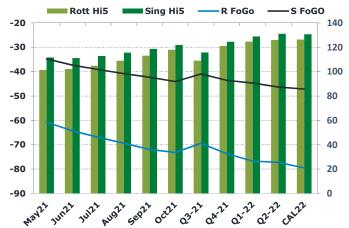
Brent crude oil front month futures ended the day down on Monday, printing \$66.77 at 1650GMT, flat on the day. Highs in the day reached \$67.23 and lows touched \$66.17.

Saudi Arabia drew down on its stock levels in February even though exports fell as the effects of the 1 million barrel per day cuts was seen on the figures from JODI. Exports were down just under one million barrels from January, by 957,000 barrel per day. (S&P Global Platts)

Brent

66.77	Barges 3.5 %	Sing 380cst	Rott 0.5%	Sing 0.5%	Sing Hi5
May21	368.50	379.50	469.92	491.17	112
Jun21	366.75	378.50	468.92	489.67	111
Jul21	363.00	375.75	467.92	488.67	113
Aug21	358.00	372.00	466.92	487.67	116
Sep21	352.50	368.00	465.67	486.67	119
Oct21	346.50	363.75	464.42	485.67	122
Q3-21	357.85	371.90	466.85	487.65	116
Q4-21	341.75	360.08	462.92	484.67	125
Q1-22	333.75	352.75	458.42	481.67	129
Q2-22	328.50	347.25	454.42	478.42	131
CAL22	326.10	345.60	452.61	476.42	131





Fuel Oil Market News

The front crack opened at -7.98 this morning with the front Barges crack ended the day printing -8.15. The Cal 22 crack was valued at -10.05-.

The Singapore FOGO ended the day trading at -34.75, with the Euro Fogo printing -60.75 on both front months, respectively.

	Rott GOFO	Sing GOFO	R FoGo	S FoGO	Rott Hi5
May21	162.17	146.42	-60.75	-34.75	101
Jun21	166.45	148.47	-64.27	-37.29	102
Jul21	171.88	152.04	-66.95	-39.11	105
Aug21	178.31	156.46	-69.39	-40.78	109
Sep21	185.10	160.98	-71.93	-42.30	113
Oct21	191.10	165.97	-73.18	-44.05	118
Q3-21	178.40	156.68	-69.40	-40.93	109
Q4-21	194.91	168.15	-73.74	-43.56	121
Q1-22	201.36	173.62	-76.68	-44.70	125
Q2-22	203.22	177.51	-77.30	-46.33	126
CAL22	206.04	177.95	-79.53	-47.13	127

FIS Fuel Oil Daily Evening Report

London +44 20 7090 1134 - info@freightinvestor.com | Singapore +65 6535 5189 - info@freightinvestor.asia | Shanghai +86 21 63012568

19 April 2021

TIME SPREADS FUEL

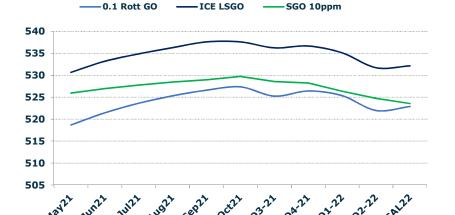
	Barges 3.5	S 380	Rott 0.5%	Sing 0.5%
May21/Jun21	1.75	1.00	1.00	1.50
Jun21/Jul21	3.75	2.75	1.00	1.00
Jul21/Aug21	5.00	3.75	1.00	1.00
Aug21/Sep21	5.50	4.00	1.25	1.00
Sep21/Oct21	6.00	4.25	1.25	1.00
Q3-21/Q4-21	16.10	11.82	3.93	2.98
Q4-21/Q1-22	8.00	7.33	4.50	3.00
Q1-22/Q2-22	5.25	5.50	4.00	3.25
CAL22/CAL23	5.00	5.00	7.5	11.07

GASOIL CURVES

	Rott 0.1	SGO 10ppm	ICE GO
May21	518.7	525.9	530.7
Jun21	521.4	527.0	533.2
Jul21	523.6	527.8	534.9
Aug21	525.3	528.5	536.3
Sep21	526.6	529.0	537.6
Oct21	527.4	529.7	537.6
Q3-21	525.3	528.6	536.3
Q4-21	526.4	528.2	536.7
Q1-22	525.4	526.4	535.1
Q2-22	522.0	524.8	531.7
CAL22	522.9	523.6	532.1

EW SPREAD

	EW380	EW0.5%
May21	11.00	21.25
Jun21	11.75	20.75
Jul21	12.75	20.75
Aug21	14.00	20.75
Sep21	15.50	21.00
Oct21	17.25	21.25
Q3-21	14.05	20.80
Q4-21	18.33	21.75
Q1-22	19.00	23.25
Q2-22	18.75	24.00
CAL22	19.50	23.81



Contact US:

Luke Longhurst

Email: lukel@freightinvestor.com **Mobile:** (+44) 7966 968761

Jessie Deng

Email: jessied@freightinvestor.com Mobile: (+86) 13524516743 **Ricky Forman**

Email: rickyf@freightinvestor.com **Mobile:** (+44) 7868 708719

Jarryd Smith

Email: jarryds@freightinvestor.com

Mobile: (+65) 8798 4987

Sam Twyford

Email: samt@freightinvestor.com Mobile: (+44) 7729 118643

The information provided in this communication is not intended for retail clients. It is general in nature only and does not constitute advice or an offer to sell, or the solicitation of an offer to purchase any swap or other financial instruments, nor constitute any recommendation on our part. The information has been prepared without considering your investment objectives, financial situation, or knowledge and experience. This material is not a research report and is not intended as such. FIS is not responsible for any trading decisions taken based on this communication. Trading swaps and over-the-counter derivatives, exchange-traded derivatives, and options involve substantial risk and are not suitable for all investors. You are advised to perform an independent investigation to determine whether a transaction is suitable for you. No part of this material may be copied or duplicated in any form by any means or redistributed without our prior written consent. Freight Investor Services Ltd (FIS) is authorised and regulated by the Financial Conduct Authority (FRN: 211452) and is a member of the National Futures Association ("NFA"). Freight Investor Services PTE Ltd ('FIS PTE') is a private limited company, incorporated and registered in Singapore with company number 200603922G, and has subsidiary offices in India and Shanghai. Freight Investor Solutions DMCC ('FIS DMCC') is a private limited company, incorporated and registered in Dubai with company number DMCC1225. Further information about FIS including the location of its offices can be found on our website at www.freightinvestorservices.com