DRY FFA | WET FFA | OIL | IRON ORE | STEEL | COKING COAL | CONTAINERS | FERTS | METALS | AFFA | PHYS FREIGHT

FIS Fuel Oil Daily Evening Report

London +44 20 7090 1134 - info@freightinvestor.com | Singapore +65 6535 5189 - info@freightinvestor.asia | Shanghai +86 21 63012568

21 April 2021

Oil and Energy Market News

Brent crude oil front month futures ended the day down on Wednesday, printing \$65.91 at 1650GMT, down 0.9%. Highs in the day reached \$66.52 and lows touched \$64.96.

EIA week ending 4/16

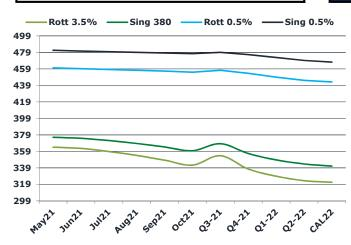
Crude oil: 0.6M Gasoline: +0.1M Distillates: -1.1M Refiner utilz: 85.0%

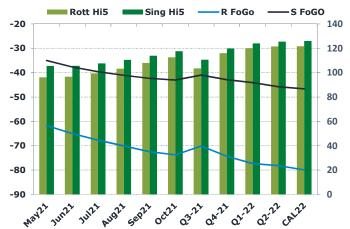
Impld mogas demand: 9.10Mbpd

A Force Majeure was put in place in Libya as a result of the budget dispute with the country's central bank which the National Oil Company said it may extend to other ports and export locations, not just Hariga. This disruption could account for 280,000 barrel a day out of the market from Libya, taking production levels for the nation to below 1 million barrels a day for the first time since October 2020. (Reuters)

Brent

65.91	Barges 3.5 %	Sing 380cst	Rott 0.5%	Sing 0.5%	Sing Hi5
May21	364.05	376.05	460.26	481.51	105
Jun21	362.55	374.80	459.26	480.51	106
Jul21	358.80	372.05	458.26	479.76	108
Aug21	354.05	368.55	457.26	479.01	110
Sep21	348.30	364.30	456.26	478.26	114
Oct21	342.30	359.80	455.01	477.51	118
Q3-21	353.70	368.30	457.25	479.00	111
Q4-21	337.55	356.38	453.51	476.26	120
Q1-22	328.88	348.63	449.01	472.76	124
Q2-22	323.47	343.72	445.01	469.26	126
CAL22	321.55	341.05	443.19	467.17	126





Fuel Oil Market News

The front crack opened at -8.00 this morning with the front Barges crack ended the day printing -7.85. The Cal 22 crack was valued at -9.75.

The Singapore FOGO ended the day trading at -35.50, with the Euro Fogo printing -61.75 on both front months, respectively.

	Rott GOFO	Sing GOFO	R FoGo	S FoGO	Rott Hi5
May21	157.96	140.46	-61.75	-35.00	96
Jun21	161.75	143.34	-65.05	-37.64	97
Jul21	167.16	147.29	-67.70	-39.58	99
Aug21	173.30	151.53	-70.10	-41.08	103
Sep21	180.39	156.30	-72.43	-42.35	108
Oct21	186.43	160.73	-73.72	-43.02	113
Q3-21	173.65	151.71	-70.10	-41.01	104
Q4-21	190.28	162.78	-74.33	-42.91	116
Q1-22	197.46	168.19	-77.34	-44.07	120
Q2-22	199.68	171.30	-78.14	-45.76	122
CAL22	201.58	172.79	-79.93	-46.66	122

FIS Fuel Oil Daily Evening Report

London +44 20 7090 1134 - info@freightinvestor.com | Singapore +65 6535 5189 - info@freightinvestor.asia | Shanghai +86 21 63012568

21 April 2021

TIME SPREADS FUEL

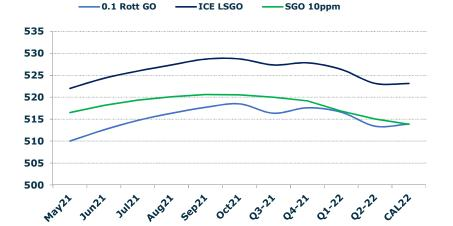
	Barges 3.5	S 380	Rott 0.5%	Sing 0.5%
May21/Jun21	1.50	1.25	1.00	1.00
Jun21/Jul21	3.75	2.75	1.00	0.75
Jul21/Aug21	4.75	3.50	1.00	0.75
Aug21/Sep21	5.75	4.25	1.00	0.75
Sep21/Oct21	6.00	4.50	1.25	0.75
Q3-21/Q4-21	16.15	11.92	3.74	2.74
Q4-21/Q1-22	8.67	7.75	4.50	3.50
Q1-22/Q2-22	5.42	4.92	4.00	3.50
CAL22/CAL23	5.00	5.00	2.6	6.37

GASOIL CURVES

	Rott 0.1	SGO 10ppm	ICE GO
May21	510.0	516.5	522.0
Jun21	512.6	518.1	524.3
Jul21	514.7	519.3	526.0
Aug21	516.4	520.1	527.4
Sep21	517.7	520.6	528.7
Oct21	518.5	520.5	528.7
Q3-21	516.4	520.0	527.4
Q4-21	517.6	519.2	527.8
Q1-22	516.6	516.8	526.3
Q2-22	513.4	515.0	523.1
CAL22	513.9	513.8	523.1

EW SPREAD

	EW380	EW0.5%
May21	12.00	21.25
Jun21	12.25	21.25
Jul21	13.25	21.50
Aug21	14.50	21.75
Sep21	16.00	22.00
Oct21	17.50	22.50
Q3-21	14.60	21.75
Q4-21	18.83	22.75
Q1-22	19.75	23.75
Q2-22	20.25	24.25
CAL22	19.50	23.98
-	·	



Contact US:

Luke Longhurst

Email: lukel@freightinvestor.com **Mobile:** (+44) 7966 968761

Jessie Deng

Email: jessied@freightinvestor.com Mobile: (+86) 13524516743 **Ricky Forman**

Email: rickyf@freightinvestor.com Mobile: (+44) 7868 708719

Jarryd Smith

Email: jarryds@freightinvestor.com

Mobile: (+65) 8798 4987

Sam Twyford

Email: samt@freightinvestor.com Mobile: (+44) 7729 118643

The information provided in this communication is not intended for retail clients. It is general in nature only and does not constitute advice or an offer to sell, or the solicitation of an offer to purchase any swap or other financial instruments, nor constitute any recommendation on our part. The information has been prepared without considering your investment objectives, financial situation, or knowledge and experience. This material is not a research report and is not intended as such. FIS is not responsible for any trading decisions taken based on this communication. Trading swaps and over-the-counter derivatives, exchange-traded derivatives, and options involve substantial risk and are not suitable for all investors. You are advised to perform an independent investigation to determine whether a transaction is suitable for you. No part of this material may be copied or duplicated in any form by any means or redistributed without our prior written consent. Freight Investor Services Ltd (FIS) is authorised and regulated by the Financial Conduct Authority (FRN: 211452) and is a member of the National Futures Association ("NFA"). Freight Investor Services PTE Ltd ('FIS PTE') is a private limited company, incorporated and registered in Singapore with company number 200603922G, and has subsidiary offices in India and Shanghai. Freight Investor Solutions DMCC ('FIS DMCC') is a private limited company, incorporated and registered in Dubai with company number DMCC1225. Further information about FIS including the location of its offices can be found on our website at www.freightinvestorservices.com