

## **Capesize & Panamax FFA Daily Report**

London +44 20 7090 1120 - info@freightinvestor.com | Singapore +65 6535 5189 - info@freightinvestor.asia Shanghai +86 21 6335 4002 | Dubai +971 4 4493900

#### 08 April 2021

#### **Capesize Commentary**

opened a touch firmer in early trading which saw Apr reach 24750, May 26750 & Q2 25750, but optimism faded after the index which disappointed many. The result was an uneventful, rangebound afternoon which did eventually see some offers being paid towards the end of the day. While the C5 is drifting there is still plenty of optimism around C3 with news vale took a numbers of ships in the low 21s for end Apr dates and rumours circulating that 23 may have been fixed for end May which may keep paper rates buoyant as the week draws to a close.

### **Panamax Commentary**

It was a more lacklustre day for capesize paper today. Prompt periods Yesterdays closing interest carried on into today as sellers showed their hand early, May traded \$18500 and q2 at \$18000 before more pressure was applied to the curve. Q2 dipped quickly to a low of \$16900 with good volume trading between \$17000-\$17250. We did see a slight rebound as buyers pushed it back up to \$17600 before running out of steam and quickly trading back down to \$17000 in large size and this was the level throughout the day trading \$100 either side for the rest of the day. Further out q3 and q4 saw smaller losses q3 printing down to \$15500 and q4 to \$14250 but both stayed supported here and pushed back up at the close trading to the morning opening

### **Capesize 5 Time Charter Average**

Spot	2287	Chg		406
MTD	2153	19		
YTD	1738	39		
Per	Bid	Offer	Mid	Chg

YTD	1738	9						
Per	Bid	Of	fer		Mid	Chg		
Apr 21	23850	242	250	2	4050	-450		
May 21	25800	261	50	2	5975	-650		
Jun 21	25000	255	00	2	5250	-300		
Q2 21	24883	253	800	2	5092	-467		
Q3 21	24500	25000		2	4750	-125		
Q4 21	21850	22250		2	2050	-125		
Q1 22	12750	13000		1	2875	-125		
Q2. 22	15500	157	'50	1	5625	-175		
Q3. 22	20700	210	000	2	0850	-50		
Cal 22	17150	174	100	1	7275	-200		
Cal 23	16200	16400		16400		1	6300	0
Cal 24	14750	15250		15250		1	5000	0
Cal 25	13650	138	350	1	3750	0		

### Panamax 4 Time Charter Average

Spot	18108	Chg	-1774
MTD	19888		
YTD	17320		

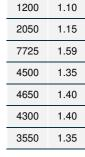
Per	Bid	Offer	Mid	Chg
Apr 21	17100	17300	17200	-950
May 21	17150	17350	17250	-1000
Jun 21	17000	17250	17125	-875
Q2 21	17100	17200	17150	-975
Q3 21	15650	15900	15775	-225
Q4 21	14600	14900	14750	25
Q1 22	11500	11850	11675	-175
Q2. 22	13400	13750	13575	-100
Q3. 22	13000	13250	13125	-350
Cal 22	12650	12900	12775	-225
Cal 23	11500	11800	11650	-250
Cal 24	10500	10900	10700	-50
Cal 25	10000	10400	10200	-50

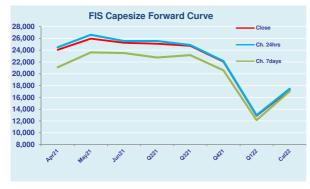
## Spread Ratio

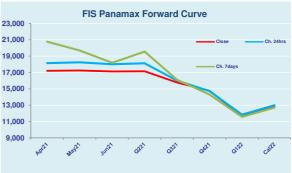
1.26

4766

1651	1.08
69	1.00
Spread	Ratio
6850	1.40
8725	1.51
8125	1.47
7942	1.46
8975	1.57
7300	1.49







Disclaimer: The information provided in this communication is not intended for retail clients. It is general in nature only and does not constitute advice o an offer to sell, or the solicitation of an offer to purchase any swap or other financial instruments, nor constitute any recommendation on our part. The information has been prepared without considering your investment objectives, financial situation, or knowledge and experience. This material is not a research report and is not intended as such. FIS is not responsible for any trading decisions taken based on this communication. Trading swaps and overthe-counter derivatives, exchange-traded derivatives, and options involve substantial risk and are not suitable for all investors. You are advised to perform an independent investigation to determine whether a transaction is suitable for you. No part of this material may be copied or duplicated in any form by any means or redistributed without our prior written consent. Freight Investor Services Ltd (FIS) is authorised and regulated by the Financial Conduct Authority (FRN: 211452) and is a member of the National Futures Association ("NFA"). Freight Investor Services PTE Ltd ('FIS PTE') is a private limited company, incorporated and registered in Singapore with company number 200603922G, and has subsidiary offices in India and Shanghai. Freight Investor Solutions DMCC ('FIS DMCC') is a private limited company, incorporated and registered in Dubai with company number DMCC1225. Further information about FIS including the location of its offices can be found on our website at www.freightinvestorservices.com

# FIS

# **Capesize & Panamax FFA Daily Report**

London +44 20 7090 1120 - info@freightinvestor.com | Singapore +65 6535 5189 - info@freightinvestor.asia Shanghai +86 21 6335 4002 | Dubai +971 4 4493900

## Capesize C3

<u> </u>						
Spot	22.27		CI	ng	0.18	
MTD	21.80	ô				
YTD	18.20	ô				
Per	Bid	Of	fer		Mid	Chg
Mar 21	22.25	22.75		22.50		-0.25
Apr 21	23.00	23.50		23.25		-0.25
May 21	23.00	24	.00	2	23.50	0.50
Q2 21	22.75	23.42		2	23.08	0.00
Q3 21	21.00	22.00		2	21.50	0.25
Cal 22	16.75	17	.50	1	7.13	0.00
Cal 23	15.00	16	.00	1	5.50	0.00

### 08 April 2021

Capesize C5							
Spot	10.2	3	Cł	ıg	-0.15		
MTD	10.2	2					
YTD	8.11						
Per	Bid	Off	er		Mid	Chg	
Mar 21	9.90	10.25			10.08	-0.10	
Apr 21	10.00	10.	40	10.20		-0.10	
May 21	9.85	10.	15	-	10.00	0.00	
Q2 21	9.92	10.	27		10.09	-0.07	
Q3 21	9.55	10.	00		9.78	0.00	
Cal 22	7.50	8.0	00		7.75	0.00	
Cal 23	6.75	7.7	75		7.25	0.00	

Spread	Ratio
12.04	2.18
11.64	2.14
10.14	2.25
Spread	Ratio
12.43	2.23
13.05	2.28
13.50	2.35
12.99	2.29
11.73	2.20
9.38	2.21
8.25	2.14

### Capesize C7

<u> </u>							
Spot	10.52		Cl	ng	0.	22	
MTD	10.14	4					
YTD	10.6	7					
Per	Bid	Of	fer		Mid	Chg	
Apr 21	9.75	10.	.75	1	0.25	0.00	
May 21	10.80	11.	.75	1	1.28	0.00	
Jun 21	10.75	11.	.75	1	1.25	0.00	
Q2 21	10.43	11.	.42	1	0.93	0.00	
Q3 21	11.75	12.	.75	1	2.25	0.00	
Cal 22	10.75	11.	.50	1	1.13	0.00	
Cal 23	10.00	11.	.00	1	0.50	0.00	
Cal 24	9.50	10.	.50	1	0.00	0.00	

## Panamax P1A

Spot	1475	0 C		ng	-22	200
MTD	1693	2				
YTD	1901	7				
Per	Bid	Offer			Mid	Chg
Apr 21	16500	17500		1	7000	-3000
May 21	17000	180	000	1	7500	-3250
Jun 21	17000	180	000	1	7500	-2500
Q2 21	16900	177	750	1	7325	-2917
Q3 21	15250	162	250	15750		0

## Panamax P8

Spot	48.6	6	CI	Chg -1.822		.822
MTD	50.9	6				
YTD	43.9	5				
Per	Bid	Offer			Mid	Chg
Mar 21	50.00	53.00		į	51.50	0.00
Apr 21	50.00	55.	00	į	52.50	-2.00
May 21	50.00	55.	00	ţ	52.50	-2.00
Q2 21	50.00	55.	00	į	52.50	-0.75
Q3 21	41.00	46.	00	4	43.50	-1.50

## Panamax 2A

Spot	2846	8	Gh Ch		-1668	
MTD	3016	3				
YTD	2736	7				
Per	Bid	Of	fer		Mid	Chg
Mar 21	26000	270	000	2	6500	-5000
Apr 21	26000	27000		2	6500	-4000
May 21	25850	268	350	26350		-3150
Q2 21	26000	26900		26450		-4050
Q3 21	24500	255	00	2	5000	-2000

## Panamax 3A

Spot	20863		Chg		-1409	
MTD	22219					
YTD	1834	9				
Per	Bid	Off	er		Mid	Chg
Mar 21	17000	18000		17500		-4000
Apr 21	17000	180	00	1	7500	-3250
May 21	16500	17500		1	7000	-2750
Q2 21	16850	17750		1	7300	-3300
Q3 21	14750	157	50	1	5250	-2250

7605	1.36
7944	1.36
9019	1.49
Spread	Ratio
9000	1.51

Spread Ratio

9000	1.51
9350	1.55
9150	1.53
0750	4.04

Spot Price Source: Baltic

Page 2 of 2