DRY FFA | WET FFA | OIL | IRON ORE | STEEL | COKING COAL | CONTAINERS | FERTS | METALS | AFFA | PHYS FREIGH

# FIS Fuel Oil Daily Evening Report

London +44 20 7090 1134 - info@freightinvestor.com | Singapore +65 6535 5189 - info@freightinvestor.asia | Shanghai +86 21 63012568

## 12 May 2021

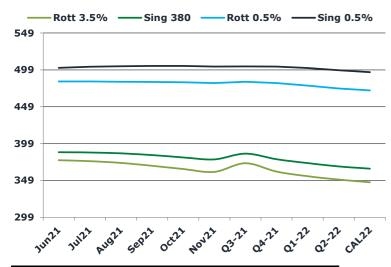
## Oil and Energy Market News

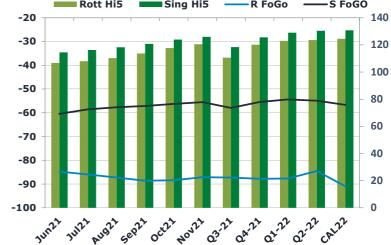
Brent crude oil front month futures ended the day up on Wednesday, printing \$69.59 at 1640BST. Highs in the day reached \$69.90 and lows touched \$68.18.

Following the increase in the mutant COVID-19 variant coming from India, many Asian countries are now having to look at imposing a new set of restrictions in order to curb the further spread. As a result, travel and transport in the area may take a hit as restrictions are put in place and as a result gasoline could take a further dent to demand, even though the crack spread for Asian gasoline has slowly gained since 2020. (S&P Global Platts)

## Brent

69.51	Barges 3.5 %	Sing 380cst	Rott 0.5%	Sing 0.5%	Sing Hi5
Jun21	376.50	387.25	483.23	501.73	114
Jul21	375.25	387.00	483.23	503.23	116
Aug21	372.75	385.75	482.98	503.98	118
Sep21	369.00	383.50	482.73	504.23	121
Oct21	364.50	380.25	482.23	504.23	124
Nov21	360.75	377.50	481.23	503.48	126
Q3-21	372.35	385.40	483.00	503.80	118
Q4-21	361.00	377.83	481.23	503.48	126
Q1-22	354.75	372.50	477.73	501.48	129
Q2-22	350.17	368.00	473.73	498.48	130
CAL22	346.55	365.05	471.14	495.75	131





#### Fuel Oil Market News

The front crack opened at -9.95 this morning with the front Barges crack ended the day printing -10. The Cal 22 crack was valued at -10.80.

The Singapore FOGO ended the day trading at -60.50, with the Euro Fogo printing -84.75 on both front months, respectively.

	Rott GOFO	Sing GOFO	R FoGo	S FoGO	Rott Hi5
Jun21	191.48	174.98	-84.75	-60.50	107
Jul21	193.98	174.78	-86.00	-58.55	108
Aug21	197.51	175.88	-87.28	-57.65	110
Sep21	202.31	177.83	-88.58	-57.11	114
Oct21	206.13	180.26	-88.40	-56.29	118
Nov21	207.63	181.52	-87.15	-55.55	120
Q3-21	197.90	176.33	-87.25	-57.93	111
Q4-21	208.05	181.07	-87.82	-55.42	120
Q1-22	210.63	183.39	-87.65	-54.42	123
Q2-22	208.08	185.41	-84.52	-54.93	124
CAL22	215.59	187.37	-90.99	-56.67	125

DRY FFA | WET FFA | OIL | IRON ORE | STEEL | COKING COAL | CONTAINERS | FERTS | METALS | AFFA | PHYS FREIGHT



## Fuel Oil Daily Evening Report

London +44 20 7090 1134 - info@freightinvestor.com | Singapore +65 6535 5189 - info@freightinvestor.asia | Shanghai +86 21 63012568

## 12 May 2021

#### **TIME SPREADS FUEL**

	Barges 3.5	S 380	Rott 0.5%	Sing 0.5%
Jun21/Jul21	1.25	0.25	0.00	-1.50
Jul21/Aug21	2.50	1.25	0.25	-0.75
Aug21/Sep21	3.75	2.25	0.25	-0.25
Sep21/Oct21	4.50	3.25	0.50	0.00
Oct21/Nov21	3.75	2.75	1.00	0.75
Q3-21/Q4-21	11.35	7.57	1.77	0.32
Q4-21/Q1-22	6.25	5.33	3.50	2.00
Q1-22/Q2-22	4.58	4.50	4.00	3.00
CAL22/CAL23	13.50	13.50	14.1	15.95

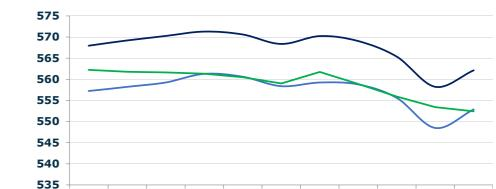
### **GASOIL CURVES**

_			
	Rott 0.1	SGO 10ppm	ICE GO
Jun21	557.2	562.2	568.0
Jul21	558.2	561.8	569.2
Aug21	559.3	561.6	570.3
Sep21	561.3	561.3	571.3
Oct21	560.6	560.5	570.6
Nov21	558.4	559.0	568.4
Q3-21	559.3	561.7	570.3
Q4-21	558.8	558.9	569.0
Q1-22	555.6	555.9	565.4
Q2-22	548.5	553.4	558.2
CAL22	552.9	552.4	562.1

SGO 10ppm

#### **EW SPREAD**

	EW380	EW0.5%
Jun21	10.75	18.50
Jul21	11.75	20.00
Aug21	13.00	21.00
Sep21	14.50	21.50
Oct21	15.75	22.00
Nov21	16.75	22.25
Q3-21	13.05	20.80
Q4-21	16.83	22.25
Q1-22	17.75	23.75
Q2-22	17.83	24.75
CAL22	18.50	24.60



-ICE LSGO

0.1 Rott GO

### **Contact US:**

**Luke Longhurst** 

**Email:** lukel@freightinvestor.com **Mobile:** (+44) 7966 968761

Jessie Deng

Email: jessied@freightinvestor.com

**Mobile:** (+86) 13524516743

**Ricky Forman** 

**Email:** rickyf@freightinvestor.com **Mobile:** (+44) 7868 708719

**Jarryd Smith** 

Email: jarryds@freightinvestor.com

Mobile: (+65) 8798 4987

Sam Twyford

Email: samt@freightinvestor.com Mobile: (+44) 7729 118643

The information provided in this communication is not intended for retail clients. It is general in nature only and does not constitute advice or an offer to sell, or the solicitation of an offer to purchase any swap or other financial instruments, nor constitute any recommendation on our part. The information has been prepared without considering your investment objectives, financial situation, or knowledge and experience. This material is not a research report and is not intended as such. FIS is not responsible for any trading decisions taken based on this communication. Trading swaps and over-the-counter derivatives, exchange-traded derivatives, and options involve substantial risk and are not suitable for all investors. You are advised to perform an independent investigation to determine whether a transaction is suitable for you. No part of this material may be copied or duplicated in any form by any means or redistributed without our prior written consent. Freight Investor Services Ltd (FIS) is authorised and regulated by the Financial Conduct Authority (FRN: 211452) and is a member of the National Futures Association ("NFA"). Freight Investor Services PTE Ltd ("FIS PTE") is a private limited company, incorporated and registered in Singapore with company number 200603922G, and has subsidiary offices in India and Shanghai. Freight Investor Solutions DMCC ("FIS DMCC") is a private limited company, incorporated and registered in Dubai with company number DMCC1225. Further information about FIS including the location of its offices can be found on our website at www.freightinvestorservices.com