DRY FFA | WET FFA | OIL | IRON ORE | STEEL | COKING COAL | CONTAINERS | FERTS | METALS | AFFA | PHYS FREIGH

FIS Fuel Oil Daily Evening Report

London +44 20 7090 1134 - info@freightinvestor.com | Singapore +65 6535 5189 - info@freightinvestor.asia | Shanghai +86 21 63012568

19 May 2021

Oil and Energy Market News

Brent crude oil front month futures ended the day down 3.3% on Wednesday, printing \$66.44 at 1650BST. Highs in the day reached \$68.46 and lows touched \$65.30.

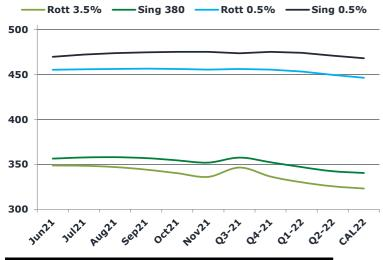
EIA week ending 5/14

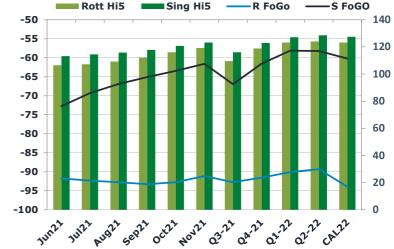
Crude oil: +1.3M Gasoline: -2.0M Distillates: -2.3M Refiner utilz: 86.3%

Oil futures continues their downwards trajectory from last night as oil fell by just under 5% this afternoon as the EIA figures were even more bearish than the API released last night, but still a more bullish than analysts had predicted. Weather in the US Gulf Coast is also causing some concern as Meteorologists are predicted above average activity during this hurricane season.

Brent

Dient					
66.44	Barges 3.5 %	Sing 380cst	Rott 0.5%	Sing 0.5%	Sing Hi5
Jun21	348.70	356.45	455.21	469.71	113
Jul21	348.45	357.70	455.71	472.21	115
Aug21	346.95	357.95	456.21	473.71	116
Sep21	344.20	356.95	456.46	474.71	118
Oct21	340.20	354.45	456.21	475.21	121
Nov21	336.20	351.95	455.46	475.21	123
Q3-21	346.55	357.55	456.15	473.55	116
Q4-21	336.45	352.28	455.38	475.21	123
Q1-22	330.03	346.95	453.29	474.13	127
Q2-22	325.62	342.37	449.63	470.96	129
CAL22	323.20	340.50	446.33	467.98	128





Fuel Oil Market News

The front crack opened at -12.05 is morning with the front Barges crack ended the day printing -11.35. The Cal 22 crack was valued at -11.20.

The Singapore FOGO ended the day trading at -72.75, with the Euro Fogo printing -91.755 on both front months, respectively.

	Rott GOFO	Sing GOFO	R FoGo	S FoGO	Rott Hi5
Jun21	198.26	186.01	-91.75	-72.75	107
Jul21	199.61	183.79	-92.35	-69.28	107
Aug21	202.02	182.65	-92.76	-66.89	109
Sep21	205.53	182.83	-93.27	-65.07	112
Oct21	208.78	184.21	-92.77	-63.45	116
Nov21	210.38	184.85	-91.13	-61.59	119
Q3-21	202.35	182.95	-92.75	-66.95	110
Q4-21	210.45	184.46	-91.53	-61.54	119
Q1-22	213.36	185.30	-90.10	-58.13	123
Q2-22	213.34	186.83	-89.33	-58.24	124
CAL22	217.09	187.69	-93.96	-60.21	123

DRY FFA | WET FFA | OIL | IRON ORE | STEEL | COKING COAL | CONTAINERS | FERTS | METALS | AFFA | PHYS FREIGH



Fuel Oil Daily Evening Report

London +44 20 7090 1134 - info@freightinvestor.com | Singapore +65 6535 5189 - info@freightinvestor.asia | Shanghai +86 21 63012568

19 May 2021

TIME SPREADS FUEL

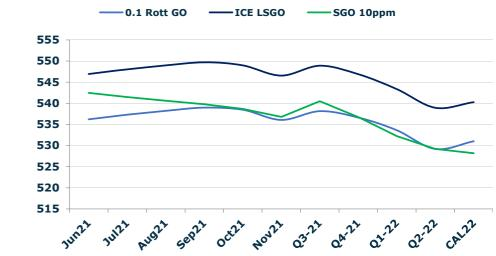
	Barges 3.5	S 380	Rott 0.5%	Sing 0.5%
Jun21/Jul21	0.25	-1.25	-0.50	-2.50
Jul21/Aug21	1.50	-0.25	-0.50	-1.50
Aug21/Sep21	2.75	1.00	-0.25	-1.00
Sep21/Oct21	4.00	2.50	0.25	-0.50
Oct21/Nov21	4.00	2.50	0.75	0.00
Q3-21/Q4-21	10.10	5.27	0.78	-1.66
Q4-21/Q1-22	6.42	5.33	2.08	1.08
Q1-22/Q2-22	4.42	4.58	3.67	3.17
CAL22/CAL23	13.50	13.50	12.6	12.73

GASOIL CURVES

_			
	Rott 0.1	SGO 10ppm	ICE GO
Jun21	536.2	542.5	547.0
Jul21	537.3	541.5	548.1
Aug21	538.2	540.6	549.0
Sep21	539.0	539.8	549.7
Oct21	538.5	538.7	549.0
Nov21	536.1	536.8	546.6
Q3-21	538.2	540.5	548.9
Q4-21	536.7	536.7	546.9
Q1-22	533.6	532.3	543.4
Q2-22	529.2	529.2	539.0
CAL22	531.0	528.2	540.3

EW SPREAD

	EW380	EW0.5%
Jun21	7.75	14.50
Jul21	9.25	16.50
Aug21	11.00	17.50
Sep21	12.75	18.25
Oct21	14.25	19.00
Nov21	15.75	19.75
Q3-21	11.00	17.40
Q4-21	15.83	19.83
Q1-22	16.92	20.83
Q2-22	16.75	21.33
CAL22	17.30	21.65



Contact US:

Luke Longhurst

Email: lukel@freightinvestor.com **Mobile:** (+44) 7966 968761

Jessie Deng

Email: jessied@freightinvestor.com

Mobile: (+86) 13524516743

Ricky Forman

Email: rickyf@freightinvestor.com **Mobile:** (+44) 7868 708719

Jarryd Smith

Email: jarryds@freightinvestor.com

Mobile: (+65) 8798 4987

Sam Twyford

Email: samt@freightinvestor.com Mobile: (+44) 7729 118643

The information provided in this communication is not intended for retail clients. It is general in nature only and does not constitute advice or an offer to sell, or the solicitation of an offer to purchase any swap or other financial instruments, nor constitute any recommendation on our part. The information has been prepared without considering your investment objectives, financial situation, or knowledge and experience. This material is not a research report and is not intended as such. FIS is not responsible for any trading decisions taken based on this communication. Trading swaps and over-the-counter derivatives, exchange-traded derivatives, and options involve substantial risk and are not suitable for all investors. You are advised to perform an independent investigation to determine whether a transaction is suitable for you. No part of this material may be copied or duplicated in any form by any means or redistributed without our prior written consent. Freight Investor Services Ltd (FIS) is authorised and regulated by the Financial Conduct Authority (FRN: 211452) and is a member of the National Futures Association ("NFA"). Freight Investor Services PTE Ltd ("FIS PTE") is a private limited company, incorporated and registered in Singapore with company number 200603922G, and has subsidiary offices in India and Shanghai. Freight Investor Solutions DMCC ("FIS DMCC") is a private limited company, incorporated and registered in Dubai with company number DMCC1225. Further information about FIS including the location of its offices can be found on our website at www.freightinvestorservices.com