DRY FFA | WET FFA | OIL | IRON ORE | STEEL | COKING COAL | CONTAINERS | FERTS | METALS | AFFA | PHYS FREIGH

FIS Fuel Oil Daily Evening Report

London +44 20 7090 1134 - info@freightinvestor.com | Singapore +65 6535 5189 - info@freightinvestor.asia | Shanghai +86 21 63012568

27 May 2021

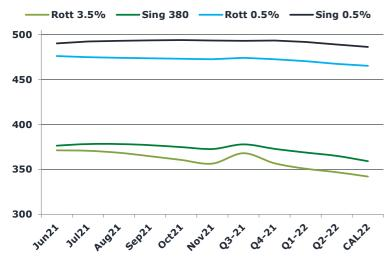
Oil and Energy Market News

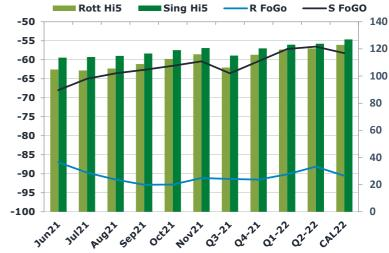
Brent crude oil front month futures ended the day up 0.4% on Thursday, printing \$69.15 at 1645BST. Highs in the day reached \$69.21 and lows touched \$68.11.

U.S. motorists will see the highest gasoline prices in seven years when they hit the roads this Memorial Day weekend, the traditional start of the summer driving season, as fuel demand surges alongside coronavirus vaccination rates. Retail gasoline prices are at about \$3.04 a gallon on average nationwide, the most expensive since 2014, data from the American Automobile Association showed. (Reuters)

Brent

69.15	Barges 3.5 %	Sing 380cst	Rott 0.5%	Sing 0.5%	Sing Hi5
Jun21	371.20	376.45	476.04	490.04	114
Jul21	370.70	378.20	474.79	492.29	114
Aug21	368.45	378.20	474.04	493.04	115
Sep21	364.70	376.95	473.54	493.54	117
Oct21	360.45	374.70	473.04	493.79	119
Nov21	356.45	372.70	472.54	493.29	121
Q3-21	367.95	377.80	474.15	492.95	115
Q4-21	356.78	372.87	472.46	493.29	120
Q1-22	350.70	368.70	470.29	491.79	123
Q2-22	346.87	364.95	467.29	488.79	124
CAL22	342.05	359.05	465.08	486.10	127





Fuel Oil Market News

The front crack opened at -11.80 is morning with the front Barges crack ended the day printing -10.50. The Cal 22 crack was valued at -10.45.

The Singapore FOGO ended the day trading at -68, with the Euro Fogo printing -87 on both front months, respectively.

	Rott GOFO	Sing GOFO	R FoGo	S FoGO	Rott Hi5
Jun21	191.84	181.59	-87.00	-68.00	105
Jul21	193.78	179.10	-89.69	-65.01	104
Aug21	197.11	178.43	-91.52	-63.58	106
Sep21	201.73	179.23	-92.89	-62.64	109
Oct21	205.45	180.66	-92.86	-61.57	113
Nov21	207.22	181.02	-91.13	-60.43	116
Q3-21	197.55	178.72	-91.35	-63.56	106
Q4-21	207.19	180.78	-91.51	-60.35	116
Q1-22	209.73	180.28	-90.14	-57.19	120
Q2-22	208.53	180.40	-88.11	-56.56	120
CAL22	213.57	185.31	-90.54	-58.26	123

DRY FFA | WET FFA | OIL | IRON ORE | STEEL | COKING COAL | CONTAINERS | FERTS | METALS | AFFA | PHYS FREIGH



Fuel Oil Daily Evening Report

London +44 20 7090 1134 - info@freightinvestor.com | Singapore +65 6535 5189 - info@freightinvestor.asia | Shanghai +86 21 63012568

27 May 2021

TIME SPREADS FUEL

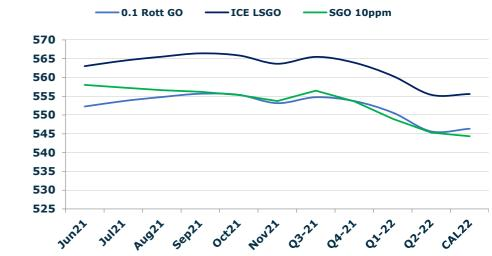
	Barges 3.5	S 380	Rott 0.5%	Sing 0.5%
Jun21/Jul21	0.50	-1.75	1.25	-2.25
Jul21/Aug21	2.25	0.00	0.75	-0.75
Aug21/Sep21	3.75	1.25	0.50	-0.50
Sep21/Oct21	4.25	2.25	0.50	-0.25
Oct21/Nov21	4.00	2.00	0.50	0.50
Q3-21/Q4-21	11.17	4.93	1.69	-0.34
Q4-21/Q1-22	6.08	4.17	2.17	1.50
Q1-22/Q2-22	3.83	3.75	3.00	3.00
CAL22/CAL23	13.50	13.50	20.5	10.30

GASOIL CURVES

_			
	Rott 0.1	SGO 10ppm	ICE GO
Jun21	552.3	558.0	563.0
Jul21	553.7	557.3	564.5
Aug21	554.8	556.6	565.6
Sep21	555.7	556.2	566.4
Oct21	555.4	555.4	565.9
Nov21	553.2	553.7	563.7
Q3-21	554.8	556.5	565.5
Q4-21	553.7	553.6	564.0
Q1-22	550.7	549.0	560.4
Q2-22	545.7	545.4	555.4
CAL22	546.4	544.4	555.6

EW SPREAD

	EW380	EW0.5%
Jun21	5.25	14.00
Jul21	7.50	17.50
Aug21	9.75	19.00
Sep21	12.25	20.00
Oct21	14.25	20.75
Nov21	16.25	20.75
Q3-21	9.85	18.80
Q4-21	16.08	20.83
Q1-22	18.00	21.50
Q2-22	18.08	21.50
CAL22	17.00	21.02



Contact US:

Luke Longhurst

Email: lukel@freightinvestor.com **Mobile:** (+44) 7966 968761

Jessie Deng

Email: jessied@freightinvestor.com

Mobile: (+86) 13524516743

Ricky Forman

Email: rickyf@freightinvestor.com **Mobile:** (+44) 7868 708719

Jarryd Smith

Email: jarryds@freightinvestor.com

Mobile: (+65) 8798 4987

Sam Twyford

Email: samt@freightinvestor.com Mobile: (+44) 7729 118643

The information provided in this communication is not intended for retail clients. It is general in nature only and does not constitute advice or an offer to sell, or the solicitation of an offer to purchase any swap or other financial instruments, nor constitute any recommendation on our part. The information has been prepared without considering your investment objectives, financial situation, or knowledge and experience. This material is not a research report and is not intended as such. FIS is not responsible for any trading decisions taken based on this communication. Trading swaps and over-the-counter derivatives, exchange-traded derivatives, and options involve substantial risk and are not suitable for all investors. You are advised to perform an independent investigation to determine whether a transaction is suitable for you. No part of this material may be copied or duplicated in any form by any means or redistributed without our prior written consent. Freight Investor Services Ltd (FIS) is authorised and regulated by the Financial Conduct Authority (FRN: 211452) and is a member of the National Futures Association ("NFA"). Freight Investor Services PTE Ltd ("FIS PTE") is a private limited company, incorporated and registered in Singapore with company number 200603922G, and has subsidiary offices in India and Shanghai. Freight Investor Solutions DMCC ("FIS DMCC") is a private limited company, incorporated and registered in Dubai with company number DMCC1225. Further information about FIS including the location of its offices can be found on our website at www.freightinvestorservices.com