DRY FFA | WET FFA | OIL | IRON ORE | STEEL | COKING COAL | CONTAINERS | FERTS | METALS | AFFA | PHYS FREIGH

FIS Fuel Oil Daily Evening Report

London +44 20 7090 1134 - info@freightinvestor.com | Singapore +65 6535 5189 - info@freightinvestor.asia | Shanghai +86 21 63012568

01 June 2021

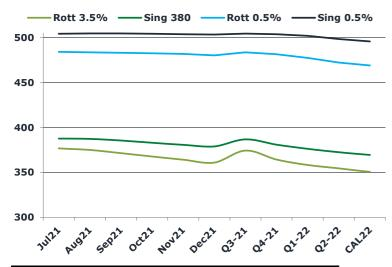
Oil and Energy Market News

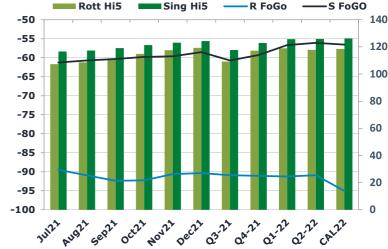
Brent crude oil front month futures ended the day up 1.3% on Tuesday, printing \$70.24 at 1730BST. Highs in the day reached \$71.34 and lows touched \$69.29.

The OPEC meeting today was much ado about nothing with all members suggesting that the planned output level should remain even though the through of Iranian supply and Increasing covid-19 cases loom in the market. In response, OPEC will now meet monthly to try and best monitor the fluid situation that currently affronts the oil market, even though demand side signals are mostly positive from the US and EU.

Brent

70.24	Barges 3.5 %	Sing 380cst	Rott 0.5%	Sing 0.5%	Sing Hi5
Jul21	376.65	387.65	483.98	504.23	117
Aug21	374.90	387.15	483.48	504.48	117
Sep21	371.40	385.40	482.98	504.48	119
Oct21	367.65	382.90	482.48	504.23	121
Nov21	364.15	380.65	481.73	503.73	123
Dec21	360.90	378.90	480.23	503.23	124
Q3-21	374.30	386.75	483.50	504.40	118
Q4-21	364.23	380.82	481.48	503.73	123
Q1-22	358.23	376.15	477.23	501.89	126
Q2-22	354.40	372.40	472.23	498.23	126
CAL22	350.55	369.35	468.98	495.52	126





Fuel Oil Market News

The front crack opened at -10.45 is morning with the front Barges crack ended the day printing -10.60. The Cal 22 crack was valued at -10.00.

The Singapore FOGO ended the day trading at -61.25, with the Euro Fogo printing -89.5 on both front months, respectively.

	Rott GOFO	Sing GOFO	R FoGo	S FoGO	Rott Hi5
Jul21	196.83	177.83	-89.50	-61.25	107
Aug21	199.53	178.03	-90.95	-60.70	109
Sep21	203.95	179.41	-92.37	-60.33	112
Oct21	207.06	181.09	-92.23	-59.76	115
Nov21	208.19	182.67	-90.61	-59.59	118
Dec21	209.67	182.85	-90.34	-58.53	119
Q3-21	200.10	178.33	-90.90	-60.68	109
Q4-21	208.31	182.20	-91.06	-59.29	117
Q1-22	210.24	182.40	-91.24	-56.65	119
Q2-22	208.72	181.93	-90.89	-56.10	118
CAL22	213.47	182.71	-95.04	-56.54	119

DRY FFA | WET FFA | OIL | IRON ORE | STEEL | COKING COAL | CONTAINERS | FERTS | METALS | AFFA | PHYS FREIGH



Fuel Oil Daily Evening Report

London +44 20 7090 1134 - info@freightinvestor.com | Singapore +65 6535 5189 - info@freightinvestor.asia | Shanghai +86 21 63012568

01 June 2021

TIME SPREADS FUEL

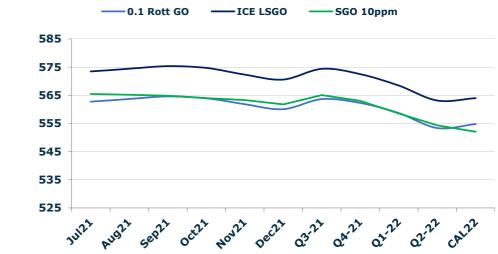
	Barges 3.5	S 380	Rott 0.5%	Sing 0.5%
Jul21/Aug21	1.75	0.50	0.50	-0.25
Aug21/Sep21	3.50	1.75	0.50	0.00
Sep21/Oct21	3.75	2.50	0.50	0.25
Oct21/Nov21	3.50	2.25	0.75	0.50
Nov21/Dec21	3.25	1.75	1.50	0.50
Q3-21/Q4-21	10.07	5.93	2.02	0.67
Q4-21/Q1-22	6.00	4.67	4.25	1.83
Q1-22/Q2-22	3.83	3.75	5.00	3.67
CAL22/CAL23	13.50	13.50	15.9	9.42

GASOIL CURVES

	Rott 0.1	SGO 10ppm	ICE GO
Jul21	562.7	565.5	573.5
Aug21	563.7	565.2	574.4
Sep21	564.6	564.8	575.3
Oct21	564.0	564.0	574.7
Nov21	561.8	563.3	572.3
Dec21	560.1	561.8	570.6
Q3-21	563.7	565.1	574.4
Q4-21	562.3	563.0	572.5
Q1-22	558.7	558.5	568.5
Q2-22	553.4	554.3	563.1
CAL22	554.8	552.1	564.0

EW SPREAD

	EW380	EW0.5%
Jul21	11.00	20.25
Aug21	12.25	21.00
Sep21	14.00	21.50
Oct21	15.25	21.75
Nov21	16.50	22.00
Dec21	18.00	23.00
Q3-21	12.45	20.90
Q4-21	16.58	22.25
Q1-22	17.92	24.67
Q2-22	18.00	26.00
CAL22	18.80	26.54



Contact US:

Luke Longhurst

Email: lukel@freightinvestor.com **Mobile:** (+44) 7966 968761

Jessie Deng

Email: jessied@freightinvestor.com

Mobile: (+86) 13524516743

Ricky Forman

Email: rickyf@freightinvestor.com **Mobile:** (+44) 7868 708719

Jarryd Smith

Email: jarryds@freightinvestor.com

Mobile: (+65) 8798 4987

Sam Twyford

Email: samt@freightinvestor.com Mobile: (+44) 7729 118643

The information provided in this communication is not intended for retail clients. It is general in nature only and does not constitute advice or an offer to sell, or the solicitation of an offer to purchase any swap or other financial instruments, nor constitute any recommendation on our part. The information has been prepared without considering your investment objectives, financial situation, or knowledge and experience. This material is not a research report and is not intended as such. FIS is not responsible for any trading decisions taken based on this communication. Trading swaps and over-the-counter derivatives, exchange-traded derivatives, and options involve substantial risk and are not suitable for all investors. You are advised to perform an independent investigation to determine whether a transaction is suitable for you. No part of this material may be copied or duplicated in any form by any means or redistributed without our prior written consent. Freight Investor Services PTE Ltd (FIS) is authorised and regulated by the Financial Conduct Authority (FRN: 211452) and is a member of the National Futures Association ("NFA"). Freight Investor Services PTE Ltd ("FIS PTE") is a private limited company, incorporated and registered in Singapore with company number 200603922G, and has subsidiary offices in India and Shanghai. Freight Investor Solutions DMCC ("FIS DMCC") is a private limited company, incorporated and registered in Dubai with company number DMCC1225. Further information about FIS including the location of its offices can be found on our website at www.freightinvestorservices.com