DRY FFA | WET FFA | OIL | IRON ORE | STEEL | COKING COAL | CONTAINERS | FERTS | METALS | AFFA | PHYS FREIGH

FIS Fuel Oil Daily Evening Report

London +44 20 7090 1134 - info@freightinvestor.com | Singapore +65 6535 5189 - info@freightinvestor.asia | Shanghai +86 21 63012568

02 June 2021

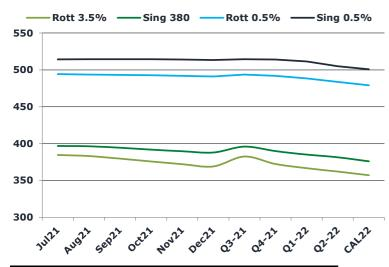
Oil and Energy Market News

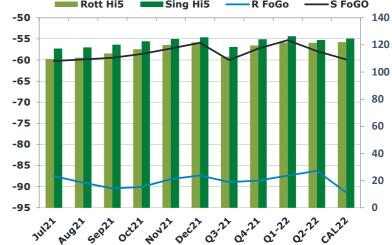
Brent crude oil front month futures ended the day up 1.2% on Wednesday, printing \$71.09 at 1700BST. Highs in the day reached \$71.18 and lows touched \$70.35.

A relatively quiet day in the fuel market on Wednesday as news was few and far between as crude remained rangebound within the \$70-\$71 range. The market remained relatively bullish on the back of the OPEC news that output quotas would be upheld as a result of the meeting that concluded on the 1st June.

Brent

71.09	Barges 3.5 %	Sing 380cst	Rott 0.5%	Sing 0.5%	Sing Hi5
Jul21	384.60	396.85	494.23	514.23	117
Aug21	383.10	396.35	493.73	514.48	118
Sep21	379.60	394.35	493.23	514.48	120
Oct21	375.85	391.85	492.73	514.48	123
Nov21	372.10	389.60	491.98	513.98	124
Dec21	369.10	387.85	490.98	513.48	126
Q3-21	382.45	395.85	493.75	514.40	119
Q4-21	372.35	389.77	491.89	513.98	124
Q1-22	366.60	385.10	488.48	511.56	126
Q2-22	362.10	381.35	483.73	504.98	124
CAL22	357.00	376.00	479.08	500.73	125





Fuel Oil Market News

The front crack opened at -10.30 is morning with the front Barges crack ended the day printing -10.10. The Cal 22 crack was valued at -9.60.

The Singapore FOGO ended the day trading at -60.25, with the Euro Fogo printing -87.5 on both front months, respectively.

	Rott GOFO	Sing GOFO	R FoGo	S FoGO	Rott Hi5
Jul21	197.13	177.63	-87.50	-60.25	110
Aug21	199.66	177.98	-89.03	-59.85	111
Sep21	204.04	179.61	-90.41	-59.48	114
Oct21	206.94	181.21	-90.06	-58.58	117
Nov21	208.08	181.67	-88.20	-57.30	120
Dec21	209.22	181.56	-87.34	-55.93	122
Q3-21	200.25	178.55	-88.95	-60.00	111
Q4-21	208.08	181.48	-88.54	-57.27	120
Q1-22	209.25	181.78	-87.38	-55.32	122
Q2-22	207.88	181.53	-86.26	-57.90	122
CAL22	213.42	184.60	-91.34	-59.87	122

DRY FFA | WET FFA | OIL | IRON ORE | STEEL | COKING COAL | CONTAINERS | FERTS | METALS | AFFA | PHYS FREIGH



Fuel Oil Daily Evening Report

London +44 20 7090 1134 - info@freightinvestor.com | Singapore +65 6535 5189 - info@freightinvestor.asia | Shanghai +86 21 63012568

02 June 2021

TIME SPREADS FUEL

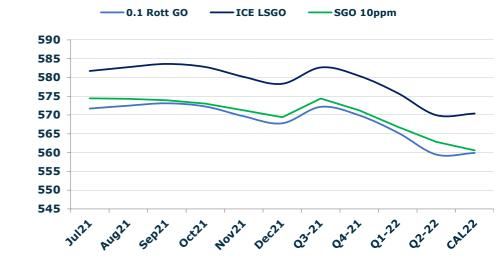
	Barges 3.5	S 380	Rott 0.5%	Sing 0.5%
Jul21/Aug21	1.50	0.50	0.50	-0.25
Aug21/Sep21	3.50	2.00	0.50	0.00
Sep21/Oct21	3.75	2.50	0.50	0.00
Oct21/Nov21	3.75	2.25	0.75	0.50
Nov21/Dec21	3.00	1.75	1.00	0.50
Q3-21/Q4-21	10.10	6.08	1.86	0.42
Q4-21/Q1-22	5.75	4.67	3.42	2.42
Q1-22/Q2-22	4.50	3.75	4.75	6.58
CAL22/CAL23	13.50	13.50	19.6	7.98

GASOIL CURVES

_			
	Rott 0.1	SGO 10ppm	ICE GO
Jul21	571.7	574.5	581.7
Aug21	572.5	574.3	582.8
Sep21	573.1	574.0	583.6
Oct21	572.3	573.1	582.8
Nov21	569.7	571.3	580.2
Dec21	567.8	569.4	578.3
Q3-21	572.2	574.4	582.7
Q4-21	569.9	571.2	580.4
Q1-22	565.4	566.9	575.9
Q2-22	559.5	562.9	570.0
CAL22	559.9	560.6	570.4

EW SPREAD

	EW380	EW0.5%
Jul21	12.25	20.00
Aug21	13.25	20.75
Sep21	14.75	21.25
Oct21	16.00	21.75
Nov21	17.50	22.00
Dec21	18.75	22.50
Q3-21	13.40	20.65
Q4-21	17.42	22.08
Q1-22	18.50	23.08
Q2-22	19.25	21.25
CAL22	19.00	21.65



Contact US:

Luke Longhurst

Email: lukel@freightinvestor.com **Mobile:** (+44) 7966 968761

Jessie Deng

Email: jessied@freightinvestor.com

Mobile: (+86) 13524516743

Ricky Forman

Email: rickyf@freightinvestor.com **Mobile:** (+44) 7868 708719

Jarryd Smith

Email: jarryds@freightinvestor.com

Mobile: (+65) 8798 4987

Sam Twyford

Email: samt@freightinvestor.com Mobile: (+44) 7729 118643

The information provided in this communication is not intended for retail clients. It is general in nature only and does not constitute advice or an offer to sell, or the solicitation of an offer to purchase any swap or other financial instruments, nor constitute any recommendation on our part. The information has been prepared without considering your investment objectives, financial situation, or knowledge and experience. This material is not a research report and is not intended as such. FIS is not responsible for any trading decisions taken based on this communication. Trading swaps and over-the-counter derivatives, exchange-traded derivatives, and options involve substantial risk and are not suitable for all investors. You are advised to perform an independent investigation to determine whether a transaction is suitable for you. No part of this material may be copied or duplicated in any form by any means or redistributed without our prior written consent. Freight Investor Services Ltd (FIS) is authorised and regulated by the Financial Conduct Authority (FRN: 211452) and is a member of the National Futures Association ("NFA"). Freight Investor Services PTE Ltd ("FIS PTE") is a private limited company, incorporated and registered in Singapore with company number 200603922G, and has subsidiary offices in India and Shanghai. Freight Investor Solutions DMCC ("FIS DMCC") is a private limited company, incorporated and registered in Dubai with company number DMCC1225. Further information about FIS including the location of its offices can be found on our website at www.freightinvestorservices.com