DRY FFA | WET FFA | OIL | IRON ORE | STEEL | COKING COAL | CONTAINERS | FERTS | METALS | AFFA | PHYS FREIGH

# FIS Fuel Oil Daily Evening Report

London +44 20 7090 1134 - info@freightinvestor.com | Singapore +65 6535 5189 - info@freightinvestor.asia | Shanghai +86 21 63012568

# 04 June 2021

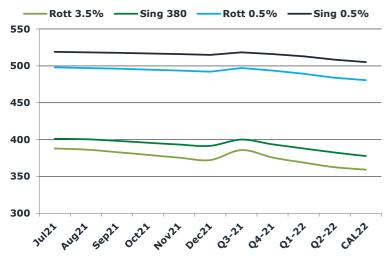
# Oil and Energy Market News

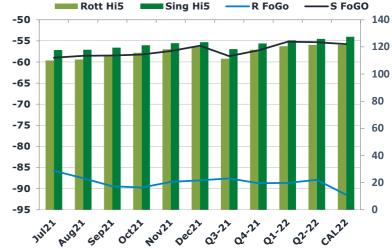
Brent crude oil front month futures ended the day up 0.3% on Thursday, printing \$71.54 at 1640BST. Highs in the day reached \$72.17 and lows touched \$70.73.

A nuclear deal between the U.S. and Iran could send energy prices higher — even if it means more supply in the oil markets, according to Goldman Sachs' head of energy research. While it appears to be contradictory, a deal that brings Iranian barrels back to the market could actually see oil prices rise, said Damien Courvalin, who is also a senior commodity strategist at the bank. (CNBC)

# **Brent**

71.54	Barges 3.5 %	Sing 380cst	Rott 0.5%	Sing 0.5%	Sing Hi5
Jul21	388.00	401.25	497.98	518.98	118
Aug21	386.50	400.50	497.23	518.48	118
Sep21	383.00	398.25	496.23	517.73	119
Oct21	379.25	395.75	494.98	516.98	121
Nov21	375.50	393.25	493.73	515.98	123
Dec21	372.25	391.50	492.23	514.98	123
Q3-21	385.85	400.00	497.15	518.40	118
Q4-21	375.67	393.50	493.64	515.98	122
Q1-22	368.75	388.00	489.23	512.89	125
Q2-22	362.50	382.50	483.98	508.48	126
CAL22	359.20	377.70	480.66	505.21	128





#### Fuel Oil Market News

The front crack opened at -9.75 is morning with the front Barges crack ended the day printing -10.00. The Cal 22 crack was valued at -9.60.

The Singapore FOGO ended the day trading at -59, with the Euro Fogo printing -85.75 on both front months, respectively.

	Rott GOFO	Sing GOFO	R FoGo	S FoGO	Rott Hi5
Jul21	195.73	176.73	-85.75	-59.00	110
Aug21	198.26	176.51	-87.53	-58.53	111
Sep21	202.64	177.94	-89.41	-58.46	113
Oct21	205.46	179.47	-89.73	-58.24	116
Nov21	206.64	180.11	-88.41	-57.38	118
Dec21	207.98	179.62	-88.01	-56.15	120
Q3-21	198.85	177.00	-87.55	-58.60	111
Q4-21	206.69	179.73	-88.72	-57.26	118
Q1-22	209.09	180.09	-88.61	-55.20	120
Q2-22	209.39	181.27	-87.91	-55.30	121
CAL22	212.93	183.28	-91.46	-55.77	122

DRY FFA | WET FFA | OIL | IRON ORE | STEEL | COKING COAL | CONTAINERS | FERTS | METALS | AFFA | PHYS FREIGH



# Fuel Oil Daily Evening Report

London +44 20 7090 1134 - info@freightinvestor.com | Singapore +65 6535 5189 - info@freightinvestor.asia | Shanghai +86 21 63012568

# 04 June 2021

#### **TIME SPREADS FUEL**

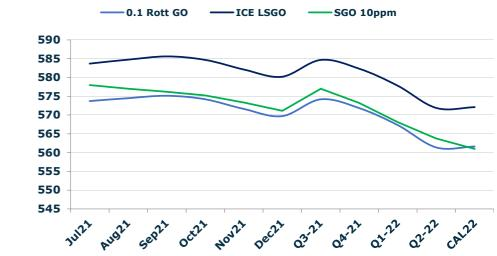
	Barges 3.5	S 380	Rott 0.5%	Sing 0.5%
Jul21/Aug21	1.50	0.75	0.75	0.50
Aug21/Sep21	3.50	2.25	1.00	0.75
Sep21/Oct21	3.75	2.50	1.25	0.75
Oct21/Nov21	3.75	2.50	1.25	1.00
Nov21/Dec21	3.25	1.75	1.50	1.00
Q3-21/Q4-21	10.18	6.50	3.51	2.42
Q4-21/Q1-22	6.92	5.50	4.42	3.08
Q1-22/Q2-22	6.25	5.50	5.25	4.42
CAL22/CAL23	13.50	13.50	19.0	10.76

# **GASOIL CURVES**

_			
	Rott 0.1	SGO 10ppm	ICE GO
Jul21	573.7	578.0	583.7
Aug21	574.5	577.0	584.8
Sep21	575.1	576.2	585.6
Oct21	574.2	575.2	584.7
Nov21	571.6	573.4	582.1
Dec21	569.7	571.1	580.2
Q3-21	574.2	577.0	584.7
Q4-21	571.9	573.2	582.4
Q1-22	567.3	568.1	577.8
Q2-22	561.4	563.8	571.9
CAL22	561.6	561.0	572.1

#### **EW SPREAD**

	EW380	EW0.5%
Jul21	13.25	21.00
Aug21	14.00	21.25
Sep21	15.25	21.50
Oct21	16.50	22.00
Nov21	17.75	22.25
Dec21	19.25	22.75
Q3-21	14.15	21.25
Q4-21	17.83	22.33
Q1-22	19.25	23.67
Q2-22	20.00	24.50
CAL22	18.50	24.54



# **Contact US:**

**Luke Longhurst** 

**Email:** lukel@freightinvestor.com **Mobile:** (+44) 7966 968761

Jessie Deng

Email: jessied@freightinvestor.com

**Mobile:** (+86) 13524516743

**Ricky Forman** 

**Email:** rickyf@freightinvestor.com **Mobile:** (+44) 7868 708719

**Jarryd Smith** 

Email: jarryds@freightinvestor.com

Mobile: (+65) 8798 4987

Sam Twyford

Email: samt@freightinvestor.com Mobile: (+44) 7729 118643

The information provided in this communication is not intended for retail clients. It is general in nature only and does not constitute advice or an offer to sell, or the solicitation of an offer to purchase any swap or other financial instruments, nor constitute any recommendation on our part. The information has been prepared without considering your investment objectives, financial situation, or knowledge and experience. This material is not a research report and is not intended as such. FIS is not responsible for any trading decisions taken based on this communication. Trading swaps and over-the-counter derivatives, exchange-traded derivatives, and options involve substantial risk and are not suitable for all investors. You are advised to perform an independent investigation to determine whether a transaction is suitable for you. No part of this material may be copied or duplicated in any form by any means or redistributed without our prior written consent. Freight Investor Services Ltd (FIS) is authorised and regulated by the Financial Conduct Authority (FRN: 211452) and is a member of the National Futures Association ("NFA"). Freight Investor Services PTE Ltd ("FIS PTE") is a private limited company, incorporated and registered in Singapore with company number 200603922G, and has subsidiary offices in India and Shanghai. Freight Investor Solutions DMCC ("FIS DMCC") is a private limited company, incorporated and registered in Dubai with company number DMCC1225. Further information about FIS including the location of its offices can be found on our website at www.freightinvestorservices.com