DRY FFA | WET FFA | OIL | IRON ORE | STEEL | COKING COAL | CONTAINERS | FERTS | METALS | AFFA | PHYS FREIGH

# FIS Fuel Oil Daily Evening Report

London +44 20 7090 1134 - info@freightinvestor.com | Singapore +65 6535 5189 - info@freightinvestor.asia | Shanghai +86 21 63012568

# 07 June 2021

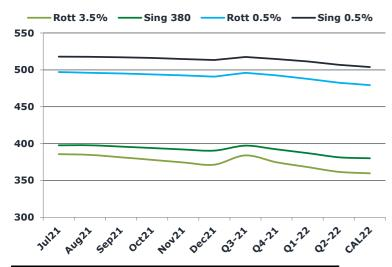
# Oil and Energy Market News

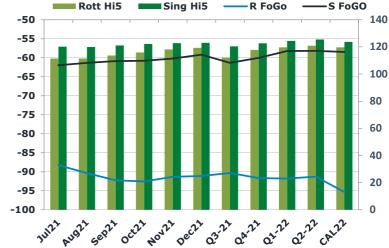
Brent crude oil front month futures ended the day down 0.3% on Monday, printing \$71.64 at 1715BST. Highs in the day reached \$72.27 and lows touched \$71.10.

Oil jumped to a two-year high above \$72 a barrel on Monday, extending this year's rally supported by recovering demand and OPEC+ supply curbs, before giving up the gains as investors took profits. Demand is rising in the United States and Europe as COVID-19 restrictions are loosened and, in another hopeful step for fuel use, India eases its lockdown. (Reuters)

## **Brent**

71.64	Barges 3.5 %	Sing 380cst	Rott 0.5%	Sing 0.5%	Sing Hi5
Jul21	385.75	397.75	497.15	517.90	120
Aug21	384.75	397.75	496.15	517.65	120
Sep21	381.50	396.00	495.15	517.15	121
Oct21	378.00	394.00	493.90	516.15	122
Nov21	374.50	392.00	492.65	514.80	123
Dec21	371.50	390.50	490.90	513.50	123
Q3-21	384.00	397.15	496.15	517.55	120
Q4-21	374.67	392.17	492.48	514.81	123
Q1-22	368.25	387.00	487.90	511.41	124
Q2-22	361.75	381.50	482.65	507.00	125
CAL22	359.60	380.10	479.34	503.73	124





#### Fuel Oil Market News

The front crack opened at -10.18 is morning with the front Barges crack ended the day printing -10.50. The Cal 22 crack was valued at -9.90.

The Singapore FOGO ended the day trading at -62, with the Euro Fogo printing -88.25 on both front months, respectively.

	Rott GOFO	Sing GOFO	R FoGo	S FoGO	Rott Hi5
Jul21	199.65	182.15	-88.25	-62.00	111
Aug21	201.76	181.25	-90.36	-61.36	111
Sep21	205.89	182.04	-92.24	-60.89	114
Oct21	208.46	182.92	-92.56	-60.77	116
Nov21	209.47	182.98	-91.32	-60.18	118
Dec21	210.52	182.17	-91.13	-59.17	119
Q3-21	202.45	181.72	-90.30	-61.31	112
Q4-21	209.48	182.69	-91.67	-60.04	118
Q1-22	211.42	182.62	-91.78	-58.20	120
Q2-22	212.17	183.67	-91.27	-58.17	121
CAL22	215.09	182.09	-95.35	-58.46	120

DRY FFA | WET FFA | OIL | IRON ORE | STEEL | COKING COAL | CONTAINERS | FERTS | METALS | AFFA | PHYS FREIGH



# Fuel Oil Daily Evening Report

London +44 20 7090 1134 - info@freightinvestor.com | Singapore +65 6535 5189 - info@freightinvestor.asia | Shanghai +86 21 63012568

# 07 June 2021

#### **TIME SPREADS FUEL**

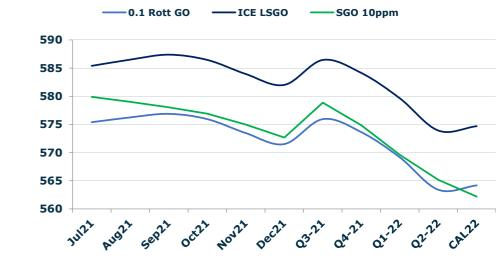
	Barges 3.5	S 380	Rott 0.5%	Sing 0.5%
Jul21/Aug21	1.00	0.00	1.00	0.25
Aug21/Sep21	3.25	1.75	1.00	0.50
Sep21/Oct21	3.50	2.00	1.25	1.00
Oct21/Nov21	3.50	2.00	1.25	1.35
Nov21/Dec21	3.00	1.50	1.75	1.30
Q3-21/Q4-21	9.33	4.98	3.67	2.74
Q4-21/Q1-22	6.42	5.17	4.58	3.40
Q1-22/Q2-22	6.50	5.50	5.25	4.42
CAL22/CAL23	13.50	13.50	17.2	6.88

### **GASOIL CURVES**

	Rott 0.1	SGO 10ppm	ICE GO
Jul21	575.4	579.9	585.4
Aug21	576.3	579.0	586.5
Sep21	576.9	578.0	587.4
Oct21	576.0	576.9	586.5
Nov21	573.5	575.0	584.0
Dec21	571.5	572.7	582.0
Q3-21	576.0	578.9	586.5
Q4-21	573.6	574.9	584.1
Q1-22	569.2	569.6	579.7
Q2-22	563.4	565.2	573.9
CAL22	564.2	562.2	574.7

#### **EW SPREAD**

	EW380	EW0.5%
Jul21	12.00	20.75
Aug21	13.00	21.50
Sep21	14.50	22.00
Oct21	16.00	22.25
Nov21	17.50	22.15
Dec21	19.00	22.60
Q3-21	13.15	21.40
Q4-21	17.50	22.33
Q1-22	18.75	23.52
Q2-22	19.75	24.35
CAL22	20.50	24.39



### **Contact US:**

**Luke Longhurst** 

**Email:** lukel@freightinvestor.com **Mobile:** (+44) 7966 968761

Jessie Deng

Email: jessied@freightinvestor.com

**Mobile:** (+86) 13524516743

**Ricky Forman** 

**Email:** rickyf@freightinvestor.com **Mobile:** (+44) 7868 708719

**Jarryd Smith** 

Email: jarryds@freightinvestor.com

Mobile: (+65) 8798 4987

Sam Twyford

**Email:** samt@freightinvestor.com **Mobile:** (+44) 7729 118643

The information provided in this communication is not intended for retail clients. It is general in nature only and does not constitute advice or an offer to sell, or the solicitation of an offer to purchase any swap or other financial instruments, nor constitute any recommendation on our part. The information has been prepared without considering your investment objectives, financial situation, or knowledge and experience. This material is not a research report and is not intended as such. FIS is not responsible for any trading decisions taken based on this communication. Trading swaps and over-the-counter derivatives, exchange-traded derivatives, and options involve substantial risk and are not suitable for all investors. You are advised to perform an independent investigation to determine whether a transaction is suitable for you. No part of this material may be copied or duplicated in any form by any means or redistributed without our prior written consent. Freight Investor Services Ltd (FIS) is authorised and regulated by the Financial Conduct Authority (FRN: 211452) and is a member of the National Futures Association ("NFA"). Freight Investor Services PTE Ltd ("FIS PTE") is a private limited company, incorporated and registered in Singapore with company number 200603922G, and has subsidiary offices in India and Shanghai. Freight Investor Solutions DMCC ("FIS DMCC") is a private limited company, incorporated and registered in Dubai with company number DMCC1225. Further information about FIS including the location of its offices can be found on our website at www.freightinvestorservices.com