DRY FFA | WET FFA | OIL | IRON ORE | STEEL | COKING COAL | CONTAINERS | FERTS | METALS | AFFA | PHYS FREIGH

# FIS Fuel Oil Daily Evening Report

London +44 20 7090 1134 - info@freightinvestor.com | Singapore +65 6535 5189 - info@freightinvestor.asia | Shanghai +86 21 63012568

# 14 June 2021

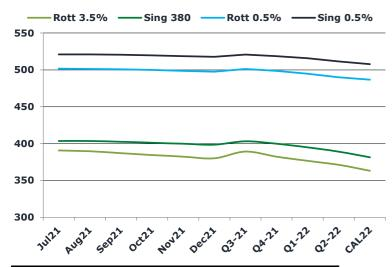
# **Oil and Energy Market News**

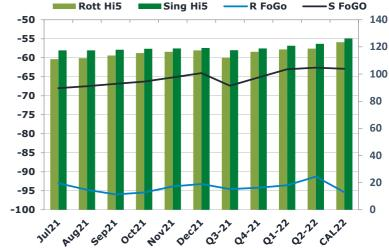
Brent crude oil front month futures ended the day up 0.7% on Monday, printing \$73.22 at 1635BST. Highs in the day reached \$73.64 and lows touched \$72.59.

A relatively quiet day on the wires as the Chinese Dragon Boat holiday meant many in Asia were celebrating the fifth day of the firth month on the Chinese calendar. The UK is expected to announce this evening the extension of the final stage of lockdowns as cases show an uptick although the death count remains comparatively low.

#### **Brent**

73.22	Barges 3.5 %	Sing 380cst	Rott 0.5%	Sing 0.5%	Sing Hi5
Jul21	390.80	403.55	501.73	520.98	117
Aug21	389.55	403.55	501.23	520.98	117
Sep21	387.05	402.55	500.73	520.48	118
Oct21	384.55	401.05	499.98	519.73	119
Nov21	382.30	399.80	498.73	518.73	119
Dec21	380.05	398.55	497.48	517.73	119
Q3-21	389.15	403.20	501.25	520.80	118
Q4-21	382.30	399.80	498.73	518.73	119
Q1-22	376.55	394.97	494.73	515.89	121
Q2-22	371.22	389.05	489.98	511.39	122
CAL22	363.20	381.45	486.73	507.75	126





#### Fuel Oil Market News

The front crack opened at -11.00 is morning with the front Barges crack ended the day printing -11.00. The Cal 22 crack was valued at -10.00.

The Singapore FOGO ended the day trading at -68.00, with the Euro Fogo printing -93.00 on both front months, respectively.

	Rott GOFO	Sing GOFO	R FoGo	S FoGO	Rott Hi5
Jul21	203.93	185.43	-93.00	-68.00	111
Aug21	206.43	184.91	-94.75	-67.48	112
Sep21	209.64	184.79	-95.97	-66.86	114
Oct21	210.88	184.95	-95.45	-66.27	115
Nov21	210.28	184.11	-93.86	-65.18	116
Dec21	210.65	183.20	-93.23	-64.02	117
Q3-21	206.65	184.98	-94.55	-67.38	112
Q4-21	210.60	184.09	-94.18	-65.16	116
Q1-22	211.72	183.95	-93.55	-63.03	118
Q2-22	210.06	184.95	-91.30	-62.61	119
CAL22	218.90	189.19	-95.37	-62.90	124

DRY FFA | WET FFA | OIL | IRON ORE | STEEL | COKING COAL | CONTAINERS | FERTS | METALS | AFFA | PHYS FREIGH



# Fuel Oil Daily Evening Report

London +44 20 7090 1134 - info@freightinvestor.com | Singapore +65 6535 5189 - info@freightinvestor.asia | Shanghai +86 21 63012568

# 14 June 2021

#### **TIME SPREADS FUEL**

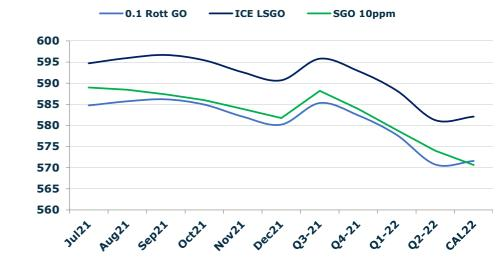
	Barges 3.5	S 380	Rott 0.5%	Sing 0.5%
Jul21/Aug21	1.25	0.00	0.50	0.00
Aug21/Sep21	2.50	1.00	0.50	0.50
Sep21/Oct21	2.50	1.50	0.75	0.75
Oct21/Nov21	2.25	1.25	1.25	1.00
Nov21/Dec21	2.25	1.25	1.25	1.00
Q3-21/Q4-21	6.85	3.40	2.52	2.07
Q4-21/Q1-22	5.75	4.83	4.00	2.83
Q1-22/Q2-22	5.33	5.92	4.75	4.50
CAL22/CAL23	13.50	13.50	21.0	9.55

#### **GASOIL CURVES**

_			
	Rott 0.1	SGO 10ppm	ICE GO
Jul21	584.7	589.0	594.7
Aug21	585.7	588.5	596.0
Sep21	586.2	587.3	596.7
Oct21	584.9	586.0	595.4
Nov21	582.1	583.9	592.6
Dec21	580.2	581.8	590.7
Q3-21	585.3	588.2	595.8
Q4-21	582.4	583.9	592.9
Q1-22	577.8	578.9	588.3
Q2-22	570.8	574.0	581.3
CAL22	571.6	570.6	582.1

### **EW SPREAD**

	EW380	EW0.5%
Jul21	12.75	19.25
Aug21	14.00	19.75
Sep21	15.50	19.75
Oct21	16.50	19.75
Nov21	17.50	20.00
Dec21	18.50	20.25
Q3-21	14.05	19.55
Q4-21	17.50	20.00
Q1-22	18.42	21.17
Q2-22	17.83	21.42
CAL22	18.25	21.02



#### **Contact US:**

**Luke Longhurst** 

**Email:** lukel@freightinvestor.com **Mobile:** (+44) 7966 968761

Jessie Deng

Email: jessied@freightinvestor.com

Mobile: (+86) 13524516743

**Ricky Forman** 

**Email:** rickyf@freightinvestor.com **Mobile:** (+44) 7868 708719

**Jarryd Smith** 

Email: jarryds@freightinvestor.com

Mobile: (+65) 8798 4987

Sam Twyford

Email: samt@freightinvestor.com Mobile: (+44) 7729 118643

The information provided in this communication is not intended for retail clients. It is general in nature only and does not constitute advice or an offer to sell, or the solicitation of an offer to purchase any swap or other financial instruments, nor constitute any recommendation on our part. The information has been prepared without considering your investment objectives, financial situation, or knowledge and experience. This material is not a research report and is not intended as such. FIS is not responsible for any trading decisions taken based on this communication. Trading swaps and over-the-counter derivatives, exchange-traded derivatives, and options involve substantial risk and are not suitable for all investors. You are advised to perform an independent investigation to determine whether a transaction is suitable for you. No part of this material may be copied or duplicated in any form by any means or redistributed without our prior written consent. Freight Investor Services Ltd (FIS) is authorised and regulated by the Financial Conduct Authority (FRN: 211452) and is a member of the National Futures Association ("NFA"). Freight Investor Services PTE Ltd ("FIS PTE") is a private limited company, incorporated and registered in Singapore with company number 200603922G, and has subsidiary offices in India and Shanghai. Freight Investor Solutions DMCC ("FIS DMCC") is a private limited company, incorporated and registered in Dubai with company number DMCC1225. Further information about FIS including the location of its offices can be found on our website at www.freightinvestorservices.com