DRY FFA | WET FFA | OIL | IRON ORE | STEEL | COKING COAL | CONTAINERS | FERTS | METALS | AFFA | PHYS FREIGH

# FIS Fuel Oil Daily Evening Report

London +44 20 7090 1134 - info@freightinvestor.com | Singapore +65 6535 5189 - info@freightinvestor.asia | Shanghai +86 21 63012568

# 15 June 2021

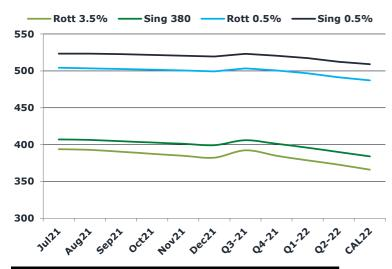
# Oil and Energy Market News

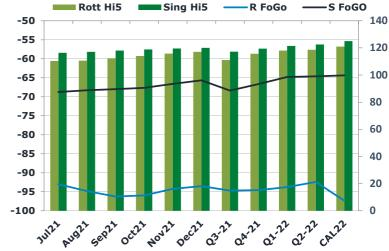
Brent crude oil front month futures ended the day up 1.18% on Monday, printing \$73.70 at 1650BST. Highs in the day reached \$73.90 and lows touched \$72.79.

Saudi Arabia is expected to hike its crude oil production to 10 million barrels per day (bpd) by the end of 2021, up by 1.5 million bpd from May, due to rising global oil demand, Goldman Sachs said on Tuesday. Farouk Soussa, Middle East and North Africa (MENA) economist at Goldman, raised his forecasts for Saudi Arabia's oil production by 500,000 bpd from previous estimates, according to a note carried by Bloomberg. (OilPrice.com)

# **Brent**

73.70	Barges 3.5 %	Sing 380cst	Rott 0.5%	Sing 0.5%	Sing Hi5
Jul21	393.80	407.05	504.15	523.40	116
Aug21	392.80	406.30	503.40	523.40	117
Sep21	390.30	404.55	502.65	522.65	118
Oct21	387.55	402.80	501.65	521.65	119
Nov21	384.80	401.05	500.65	520.65	120
Dec21	382.30	399.30	499.40	519.40	120
Q3-21	392.30	405.95	503.40	523.15	117
Q4-21	384.88	401.05	500.56	520.56	120
Q1-22	378.55	395.80	496.65	517.31	122
Q2-22	372.72	389.80	491.31	512.31	123
CAL22	366.05	384.05	487.06	509.09	125





### Fuel Oil Market News

The front crack opened at -10.90 is morning with the front Barges crack ended the day printing -11.00. The Cal 22 crack was valued at -9.85.

The Singapore FOGO ended the day trading at -68.75, with the Euro Fogo printing -93.00 on both front months, respectively.

i					
	Rott GOFO	Sing GOFO	R FoGo	S FoGO	Rott Hi5
Jul21	203.35	185.10	-93.00	-68.75	110
Aug21	205.42	185.40	-94.82	-68.30	111
Sep21	208.60	186.11	-96.25	-68.01	112
Oct21	210.04	186.52	-95.94	-67.67	114
Nov21	210.08	186.18	-94.23	-66.58	116
Dec21	210.62	185.77	-93.52	-65.67	117
Q3-21	205.80	185.58	-94.70	-68.38	111
Q4-21	210.25	186.16	-94.56	-66.64	116
Q1-22	211.86	186.32	-93.76	-64.80	118
Q2-22	211.04	187.15	-92.45	-64.64	119
CAL22	218.37	189.40	-97.35	-64.37	121

DRY FFA | WET FFA | OIL | IRON ORE | STEEL | COKING COAL | CONTAINERS | FERTS | METALS | AFFA | PHYS FREIGH



# Fuel Oil Daily Evening Report

London +44 20 7090 1134 - info@freightinvestor.com | Singapore +65 6535 5189 - info@freightinvestor.asia | Shanghai +86 21 63012568

# 15 June 2021

#### **TIME SPREADS FUEL**

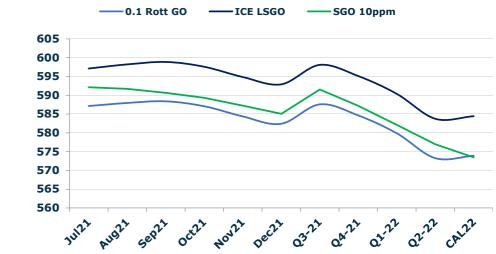
	Barges 3.5	S 380	Rott 0.5%	Sing 0.5%
Jul21/Aug21	1.00	0.75	0.75	0.00
Aug21/Sep21	2.50	1.75	0.75	0.75
Sep21/Oct21	2.75	1.75	1.00	1.00
Oct21/Nov21	2.75	1.75	1.00	1.00
Nov21/Dec21	2.50	1.75	1.25	1.25
Q3-21/Q4-21	7.42	4.90	2.84	2.59
Q4-21/Q1-22	6.33	5.25	3.92	3.25
Q1-22/Q2-22	5.83	6.00	5.33	5.00
CAL22/CAL23	13.50	13.50	18.5	8.29

# **GASOIL CURVES**

	Rott 0.1	SGO 10ppm	ICE GO
Jul21	587.1	592.1	597.1
Aug21	588.0	591.7	598.2
Sep21	588.4	590.7	598.9
Oct21	587.1	589.3	597.6
Nov21	584.4	587.2	594.9
Dec21	582.4	585.1	592.9
Q3-21	587.6	591.5	598.1
Q4-21	584.6	587.2	595.1
Q1-22	579.9	582.1	590.4
Q2-22	573.3	576.9	583.8
CAL22	573.9	573.5	584.4

#### **EW SPREAD**

	EW380	EW0.5%
Jul21	13.25	19.25
Aug21	13.50	20.00
Sep21	14.25	20.00
Oct21	15.25	20.00
Nov21	16.25	20.00
Dec21	17.00	20.00
Q3-21	13.65	19.75
Q4-21	16.17	20.00
Q1-22	17.25	20.67
Q2-22	17.08	21.00
CAL22	18.00	22.02



# Contact US:

**Luke Longhurst** 

**Email:** lukel@freightinvestor.com **Mobile:** (+44) 7966 968761

Jessie Deng

Email: jessied@freightinvestor.com

**Mobile:** (+86) 13524516743

**Ricky Forman** 

**Email:** rickyf@freightinvestor.com **Mobile:** (+44) 7868 708719

Jarryd Smith

Email: jarryds@freightinvestor.com

Mobile: (+65) 8798 4987

Sam Twyford

Email: samt@freightinvestor.com Mobile: (+44) 7729 118643

The information provided in this communication is not intended for retail clients. It is general in nature only and does not constitute advice or an offer to sell, or the solicitation of an offer to purchase any swap or other financial instruments, nor constitute any recommendation on our part. The information has been prepared without considering your investment objectives, financial situation, or knowledge and experience. This material is not a research report and is not intended as such. FIS is not responsible for any trading decisions taken based on this communication. Trading swaps and over-the-counter derivatives, exchange-traded derivatives, and options involve substantial risk and are not suitable for all investors. You are advised to perform an independent investigation to determine whether a transaction is suitable for you. No part of this material may be copied or duplicated in any form by any means or redistributed without our prior written consent. Freight Investor Services Ltd (FIS) is authorised and regulated by the Financial Conduct Authority (FRN: 211452) and is a member of the National Futures Association ("NFA"). Freight Investor Services PTE Ltd ("FIS PTE") is a private limited company, incorporated and registered in Singapore with company number 200603922G, and has subsidiary offices in India and Shanghai. Freight Investor Solutions DMCC ("FIS DMCC") is a private limited company, incorporated and registered in Dubai with company number DMCC1225. Further information about FIS including the location of its offices can be found on our website at www.freightinvestorservices.com