DRY FFA | WET FFA | OIL | IRON ORE | STEEL | COKING COAL | CONTAINERS | FERTS | METALS | AFFA | PHYS FREIGH

# FIS Fuel Oil Daily Evening Report

London +44 20 7090 1134 - info@freightinvestor.com | Singapore +65 6535 5189 - info@freightinvestor.asia | Shanghai +86 21 63012568

# 17 June 2021

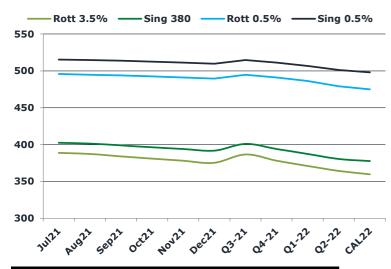
## Oil and Energy Market News

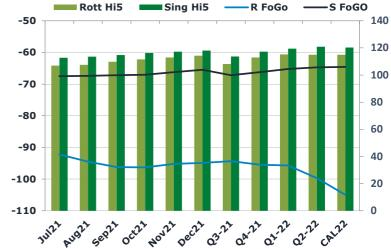
Brent crude oil front month futures ended the day down 2.3% on Thursday, printing \$72.66 at 1645BST. Highs in the day reached \$74.50 and lows touched \$72.51.

Market dropped this afternoon due to progress being made on the Iran sanction talks and as a result, the potential for Iranian oil to come back online. The drop was also supported by the strengthening dollar over the course of the weeks which had capped gains made.

# **Brent**

72.66	Barges 3.5 %	Sing 380cst	Rott 0.5%	Sing 0.5%	Sing Hi5
Jul21	388.80	402.55	495.82	515.32	113
Aug21	387.30	401.30	494.82	514.82	114
Sep21	384.05	399.05	493.82	513.82	115
Oct21	381.05	396.30	492.57	512.57	116
Nov21	378.05	394.05	491.07	511.32	117
Dec21	375.30	391.80	489.57	509.82	118
Q3-21	386.70	400.95	494.80	514.65	114
Q4-21	378.13	394.05	491.07	511.23	117
Q1-22	371.05	387.30	486.23	506.73	119
Q2-22	364.30	380.47	479.23	501.32	121
CAL22	359.80	377.80	474.90	497.94	120





#### Fuel Oil Market News

The front crack opened at -10.60 is morning with the front Barges crack ended the day printing -10.60. The Cal 22 crack was valued at -9.70.

The Singapore FOGO ended the day trading at -67.50, with the Euro Fogo printing -92.25 on both front months, respectively.

ı					
	Rott GOFO	Sing GOFO	R FoGo	S FoGO	Rott Hi5
Jul21	199.27	180.27	-92.25	-67.50	107
Aug21	202.01	180.92	-94.49	-67.40	108
Sep21	205.97	181.98	-96.20	-67.21	110
Oct21	207.84	183.31	-96.32	-67.05	112
Nov21	208.20	183.48	-95.18	-66.21	113
Dec21	209.15	183.49	-94.89	-65.48	114
Q3-21	202.45	180.90	-94.35	-67.20	108
Q4-21	208.40	183.43	-95.46	-66.24	113
Q1-22	210.87	184.64	-95.69	-65.21	115
Q2-22	214.63	185.59	-99.70	-64.74	115
CAL22	220.07	184.72	-104.96	-64.58	115

DRY FFA | WET FFA | OIL | IRON ORE | STEEL | COKING COAL | CONTAINERS | FERTS | METALS | AFFA | PHYS FREIGH



# Fuel Oil Daily Evening Report

London +44 20 7090 1134 - info@freightinvestor.com | Singapore +65 6535 5189 - info@freightinvestor.asia | Shanghai +86 21 63012568

# 17 June 2021

#### **TIME SPREADS FUEL**

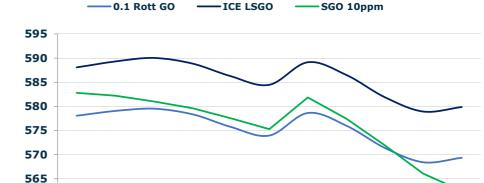
	Barges 3.5	S 380	Rott 0.5%	Sing 0.5%
Jul21/Aug21	1.50	1.25	1.00	0.50
Aug21/Sep21	3.25	2.25	1.00	1.00
Sep21/Oct21	3.00	2.75	1.25	1.25
Oct21/Nov21	3.00	2.25	1.50	1.25
Nov21/Dec21	2.75	2.25	1.50	1.50
Q3-21/Q4-21	8.57	6.90	3.73	3.42
Q4-21/Q1-22	7.08	6.75	4.83	4.50
Q1-22/Q2-22	6.75	6.83	7.00	5.42
CAL22/CAL23	13.50	13.50	12.6	8.39

### **GASOIL CURVES**

	Rott 0.1	SGO 10ppm	ICE GO
Jul21	578.1	582.8	588.1
Aug21	579.1	582.2	589.3
Sep21	579.5	581.0	590.0
Oct21	578.4	579.6	588.9
Nov21	575.8	577.5	586.3
Dec21	574.0	575.3	584.5
Q3-21	578.7	581.8	589.2
Q4-21	576.0	577.5	586.5
Q1-22	571.4	571.9	581.9
Q2-22	568.4	566.1	578.9
CAL22	569.4	562.5	579.9

#### **EW SPREAD**

	EW380	EW0.5%
Jul21	13.75	19.50
Aug21	14.00	20.00
Sep21	15.00	20.00
Oct21	15.25	20.00
Nov21	16.00	20.25
Dec21	16.50	20.25
Q3-21	14.25	19.85
Q4-21	15.92	20.17
Q1-22	16.25	20.50
Q2-22	16.17	22.08
CAL22	18.00	23.04



### **Contact US:**

**Luke Longhurst** 

**Email:** lukel@freightinvestor.com **Mobile:** (+44) 7966 968761

Jessie Deng

Email: jessied@freightinvestor.com

**Mobile:** (+86) 13524516743

**Ricky Forman** 

560

**Email:** rickyf@freightinvestor.com **Mobile:** (+44) 7868 708719

**Jarryd Smith** 

Email: jarryds@freightinvestor.com

Mobile: (+65) 8798 4987

Sam Twyford

**Email:** samt@freightinvestor.com **Mobile:** (+44) 7729 118643

The information provided in this communication is not intended for retail clients. It is general in nature only and does not constitute advice or an offer to sell, or the solicitation of an offer to purchase any swap or other financial instruments, nor constitute any recommendation on our part. The information has been prepared without considering your investment objectives, financial situation, or knowledge and experience. This material is not a research report and is not intended as such. FIS is not responsible for any trading decisions taken based on this communication. Trading swaps and over-the-counter derivatives, exchange-traded derivatives, and options involve substantial risk and are not suitable for all investors. You are advised to perform an independent investigation to determine whether a transaction is suitable for you. No part of this material may be copied or duplicated in any form by any means or redistributed without our prior written consent. Freight Investor Services Ltd (FIS) is authorised and regulated by the Financial Conduct Authority (FRN: 211452) and is a member of the National Futures Association ("NFA"). Freight Investor Services PTE Ltd ("FIS PTE") is a private limited company, incorporated and registered in Singapore with company number 200603922G, and has subsidiary offices in India and Shanghai. Freight Investor Solutions DMCC ("FIS DMCC") is a private limited company, incorporated and registered in Dubai with company number DMCC1225. Further information about FIS including the location of its offices can be found on our website at www.freightinvestorservices.com