DRY FFA | WET FFA | OIL | IRON ORE | STEEL | COKING COAL | CONTAINERS | FERTS | METALS | AFFA | PHYS FREIGH

# FIS Fuel Oil Daily Evening Report

London +44 20 7090 1134 - info@freightinvestor.com | Singapore +65 6535 5189 - info@freightinvestor.asia | Shanghai +86 21 63012568

## 22 June 2021

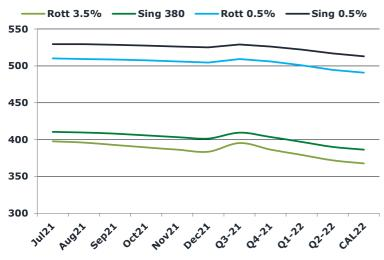
#### **Oil and Energy Market News**

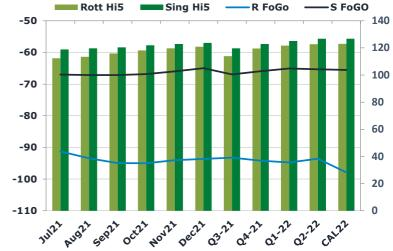
Brent crude oil front month futures ended the day down 0.24% on Tuesday, printing \$74.72 at 1645BST. Highs in the day reached \$75.30 and lows touched \$74.32.

OPEC+ is mulling over a further relaxation in its oil production cut agreement beginning August, Reuters has reported, citing unnamed sources in the know. The discussions are ongoing, the Reuters sources said, focusing on how much oil the cartel will bring back. OPEC+ started relaxing its unprecedented production cuts of 7.7 million bpd at the beginning of this year, gradually adding 2.1 million bpd to the global supply between May and July in response to a faster than expected demand recovery. (OilPrice.com)

#### **Brent**

Dicin					
74.72	Barges 3.5 %	Sing 380cst	Rott 0.5%	Sing 0.5%	Sing Hi5
Jul21	397.65	410.40	510.07	529.32	119
Aug21	395.90	409.65	509.32	529.32	120
Sep21	392.65	408.15	508.57	528.57	120
Oct21	389.40	405.65	507.57	527.57	122
Nov21	386.40	403.40	506.07	526.32	123
Dec21	383.65	401.40	504.57	525.07	124
Q3-21	395.40	409.40	509.30	529.05	120
Q4-21	386.48	403.48	506.07	526.32	123
Q1-22	379.15	396.90	500.82	522.07	125
Q2-22	371.82	390.07	494.57	516.82	127
CAL22	367.80	386.30	490.73	512.96	127





## Fuel Oil Market News

The front crack opened at -11.25 is morning with the front Barges crack ended the day printing -11.30. The Cal 22 crack was valued at -10.05.

The Singapore FOGO ended the day trading at -67, with the Euro Fogo printing -91.25 on both front months, respectively.

	Rott GOFO	Sing GOFO	R FoGo	S FoGO	Rott Hi5
Jul21	203.67	185.92	-91.25	-67.00	112
Aug21	206.83	186.82	-93.41	-67.15	113
Sep21	210.87	187.57	-94.95	-67.15	116
Oct21	213.16	188.73	-94.99	-66.81	118
Nov21	213.68	188.90	-94.02	-65.98	120
Dec21	214.52	188.66	-93.60	-64.99	121
Q3-21	207.10	186.60	-93.20	-66.95	114
Q4-21	213.79	188.76	-94.20	-65.93	120
Q1-22	216.41	190.23	-94.74	-65.06	122
Q2-22	216.31	192.10	-93.55	-65.35	123
CAL22	220.83	192.19	-97.89	-65.53	123

DRY FFA | WET FFA | OIL | IRON ORE | STEEL | COKING COAL | CONTAINERS | FERTS | METALS | AFFA | PHYS FREIGHT



# Fuel Oil Daily Evening Report

London +44 20 7090 1134 - info@freightinvestor.com | Singapore +65 6535 5189 - info@freightinvestor.asia | Shanghai +86 21 63012568

#### 22 June 2021

#### **TIME SPREADS FUEL**

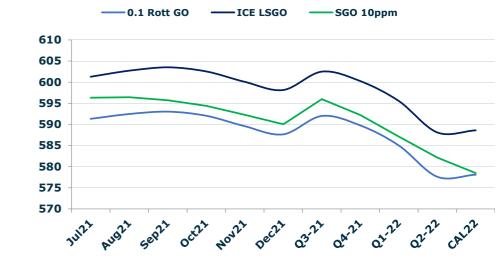
	Barges 3.5	S 380	Rott 0.5%	Sing 0.5%
Jul21/Aug21	1.75	0.75	0.75	0.00
Aug21/Sep21	3.25	1.50	0.75	0.75
Sep21/Oct21	3.25	2.50	1.00	1.00
Oct21/Nov21	3.00	2.25	1.50	1.25
Nov21/Dec21	2.75	2.00	1.50	1.25
Q3-21/Q4-21	8.92	5.92	3.23	2.73
Q4-21/Q1-22	7.33	6.58	5.25	4.25
Q1-22/Q2-22	7.33	6.83	6.25	5.25
CAL22/CAL23	13.50	13.50	20.4	14.91

#### **GASOIL CURVES**

_			
	Rott 0.1	SGO 10ppm	ICE GO
Jul21	591.3	596.3	601.3
Aug21	592.5	596.5	602.7
Sep21	593.0	595.7	603.5
Oct21	592.1	594.4	602.6
Nov21	589.6	592.3	600.1
Dec21	587.7	590.1	598.2
Q3-21	592.0	596.0	602.5
Q4-21	589.8	592.2	600.3
Q1-22	585.1	587.1	595.6
Q2-22	577.6	582.2	588.1
CAL22	578.1	578.5	588.6

#### **EW SPREAD**

	EW380	EW0.5%
Jul21	12.75	19.25
Aug21	13.75	20.00
Sep21	15.50	20.00
Oct21	16.25	20.00
Nov21	17.00	20.25
Dec21	17.75	20.50
Q3-21	14.00	19.75
Q4-21	17.00	20.25
Q1-22	17.75	21.25
Q2-22	18.25	22.25
CAL22	18.50	22.23



#### **Contact US:**

**Luke Longhurst** 

**Email:** lukel@freightinvestor.com **Mobile:** (+44) 7966 968761

Jessie Deng

Email: jessied@freightinvestor.com

Mobile: (+86) 13524516743

**Ricky Forman** 

**Email:** rickyf@freightinvestor.com **Mobile:** (+44) 7868 708719

**Jarryd Smith** 

Email: jarryds@freightinvestor.com

Mobile: (+65) 8798 4987

Sam Twyford

Email: samt@freightinvestor.com Mobile: (+44) 7729 118643

The information provided in this communication is not intended for retail clients. It is general in nature only and does not constitute advice or an offer to sell, or the solicitation of an offer to purchase any swap or other financial instruments, nor constitute any recommendation on our part. The information has been prepared without considering your investment objectives, financial situation, or knowledge and experience. This material is not a research report and is not intended as such. FIS is not responsible for any trading decisions taken based on this communication. Trading swaps and over-the-counter derivatives, exchange-traded derivatives, and options involve substantial risk and are not suitable for all investors. You are advised to perform an independent investigation to determine whether a transaction is suitable for you. No part of this material may be copied or duplicated in any form by any means or redistributed without our prior written consent. Freight Investor Services Ltd (FIS) is authorised and regulated by the Financial Conduct Authority (FRN: 211452) and is a member of the National Futures Association ("NFA"). Freight Investor Services PTE Ltd ("FIS PTE") is a private limited company, incorporated and registered in Singapore with company number 200603922G, and has subsidiary offices in India and Shanghai. Freight Investor Solutions DMCC ("FIS DMCC") is a private limited company, incorporated and registered in Dubai with company number DMCC1225. Further information about FIS including the location of its offices can be found on our website at www.freightinvestorservices.com