DRY FFA | WET FFA | OIL | IRON ORE | STEEL | COKING COAL | CONTAINERS | FERTS | METALS | AFFA | PHYS FREIGH

# FIS Fuel Oil Daily Evening Report

London +44 20 7090 1134 - info@freightinvestor.com | Singapore +65 6535 5189 - info@freightinvestor.asia | Shanghai +86 21 63012568

## 07 July 2021

## Oil and Energy Market News

Brent crude oil front month futures ended the day down 2.2% on Wednesday, printing \$72.89 at 1700BST. Highs in the day reached \$75.99 and lows touched \$72.60

Following the trend from yesterday afternoon, on Brent oil fell \$3 on the back of the news that the UAE may start to pump more oil as a result of high prices at current – even with the threat of increasing variants of COVID-19.

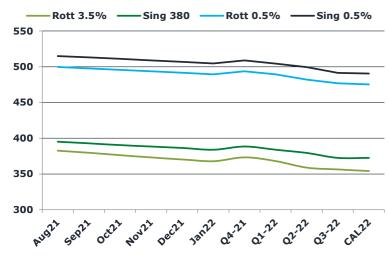
\*U.A.E. Aims to Boost Production, Market Share, Amid High Demand--Sources

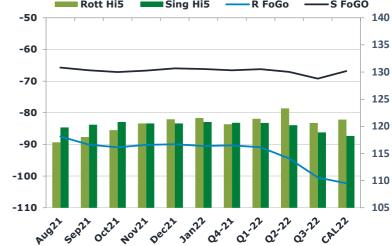
\*U.A.E. Thinks Time Is Now to 'Maximize' Oil Reserve Value--Source

\*U.A.E. to Use Oil Output Boost to Fund Clean Energy--

## Brent

72.89	Barges 3.5 %	Sing 380cst	Rott 0.5%	Sing 0.5%	Sing Hi5
Aug21	382.55	395.05	499.60	514.85	120
Sep21	379.55	392.80	497.60	513.10	120
Oct21	376.30	390.30	495.60	511.10	121
Nov21	373.05	388.30	493.60	508.85	121
Dec21	370.30	386.30	491.60	506.85	121
Jan22	367.80	383.80	489.35	504.60	121
Q4-21	373.20	388.30	493.60	508.95	121
Q1-22	367.97	383.88	489.35	504.51	121
Q2-22	358.80	379.30	482.10	499.51	120
Q3-22	356.22	372.47	476.85	491.35	119
CAL22	354.10	372.35	475.24	490.49	118





### Fuel Oil Market News

The front crack opened at -11.60 is morning with the front Barges crack ended the day printing -11.80 The Cal 22 crack was valued at -10.70.

The Singapore FOGO ended the day trading at -65.75, with the Euro Fogo printing -87.50 on both front months, respectively.

i					
	Rott GOFO	Sing GOFO	R FoGo	S FoGO	Rott Hi5
Aug21	204.55	185.55	-87.50	-65.75	117
Sep21	208.14	186.90	-90.10	-66.61	118
Oct21	210.21	187.91	-90.91	-67.12	119
Nov21	210.66	187.23	-90.11	-66.68	121
Dec21	211.21	186.55	-89.91	-66.00	121
Jan22	212.05	186.96	-90.51	-66.17	122
Q4-21	210.70	187.21	-90.30	-66.56	120
Q1-22	212.25	186.88	-90.87	-66.25	121
Q2-22	217.72	187.32	-94.42	-67.10	123
Q3-22	221.05	188.09	-100.42	-69.21	121
CAL22	223.41	184.98	-102.27	-66.84	121

DRY FFA | WET FFA | OIL | IRON ORE | STEEL | COKING COAL | CONTAINERS | FERTS | METALS | AFFA | PHYS FREIGH



## Fuel Oil Daily Evening Report

London +44 20 7090 1134 - info@freightinvestor.com | Singapore +65 6535 5189 - info@freightinvestor.asia | Shanghai +86 21 63012568

## 07 July 2021

### **TIME SPREADS FUEL**

	Barges 3.5	S 380	Rott 0.5%	Sing 0.5%
Aug21/Sep21	3.00	2.25	2.00	1.75
Sep21/Oct21	3.25	2.50	2.00	2.00
Oct21/Nov21	3.25	2.00	2.00	2.25
Nov21/Dec21	2.75	2.00	2.00	2.00
Dec21/Jan22	2.50	2.50	2.25	2.25
Q4-21/Q1-22	5.23	4.42	4.25	4.44
Q1-22/Q2-22	9.17	4.58	7.25	5.00
Q2-22/Q3-22	2.58	6.83	5.25	8.17
CAL22/CAL23	13.50	13.50	18.6	21.39

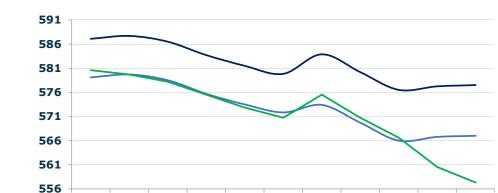
## **GASOIL CURVES**

_			
	Rott 0.1	SGO 10ppm	ICE GO
Aug21	579.1	580.6	587.1
Sep21	579.7	579.7	587.7
Oct21	578.5	578.2	586.5
Nov21	575.7	575.5	583.7
Dec21	573.5	572.8	581.5
Jan22	571.9	570.8	579.9
Q4-21	573.4	575.5	583.9
Q1-22	569.7	570.8	580.2
Q2-22	566.0	566.6	576.5
Q3-22	566.8	560.6	577.3
CAL22	567.0	557.3	577.5

SGO 10ppm

#### **EW SPREAD**

	EW380	EW0.5%
Aug21	12.50	15.25
Sep21	13.25	15.50
Oct21	14.00	15.50
Nov21	15.25	15.25
Dec21	16.00	15.25
Jan22	16.00	15.25
Q4-21	15.10	15.35
Q1-22	15.92	15.17
Q2-22	20.50	17.42
Q3-22	16.25	14.50
CAL22	18.25	15.25



-ICE LSGO

0.1 Rott GO

## Contact US:

**Luke Longhurst** 

**Email:** lukel@freightinvestor.com **Mobile:** (+44) 7966 968761

Jessie Deng

Email: jessied@freightinvestor.com

**Mobile:** (+86) 13524516743

**Ricky Forman** 

**Email:** rickyf@freightinvestor.com **Mobile:** (+44) 7868 708719

**Jarryd Smith** 

Email: jarryds@freightinvestor.com

Mobile: (+65) 8798 4987

Sam Twyford

Email: samt@freightinvestor.com Mobile: (+44) 7729 118643

The information provided in this communication is not intended for retail clients. It is general in nature only and does not constitute advice or an offer to sell, or the solicitation of an offer to purchase any swap or other financial instruments, nor constitute any recommendation on our part. The information has been prepared without considering your investment objectives, financial situation, or knowledge and experience. This material is not a research report and is not intended as such. FIS is not responsible for any trading decisions taken based on this communication. Trading swaps and over-the-counter derivatives, exchange-traded derivatives, and options involve substantial risk and are not suitable for all investors. You are advised to perform an independent investigation to determine whether a transaction is suitable for you. No part of this material may be copied or duplicated in any form by any means or redistributed without our prior written consent. Freight Investor Services Ltd (FIS) is authorised and regulated by the Financial Conduct Authority (FRN: 211452) and is a member of the National Futures Association ("NFA"). Freight Investor Services PTE Ltd ("FIS PTE") is a private limited company, incorporated and registered in Singapore with company number 200603922G, and has subsidiary offices in India and Shanghai. Freight Investor Solutions DMCC ("FIS DMCC") is a private limited company, incorporated and registered in Dubai with company number DMCC1225. Further information about FIS including the location of its offices can be found on our website at www.freightinvestorservices.com