DRY FFA | WET FFA | OIL | IRON ORE | STEEL | COKING COAL | CONTAINERS | FERTS | METALS | AFFA | PHYS FREIGH

FIS Fuel Oil Daily Evening Report

London +44 20 7090 1134 - info@freightinvestor.com | Singapore +65 6535 5189 - info@freightinvestor.asia | Shanghai +86 21 63012568

08 July 2021

Oil and Energy Market News

Brent crude oil front month futures ended the day up 0.7% on Thursday, printing \$73.95 at 1700BST. Highs in the day reached \$73.95 and lows touched \$72.11.

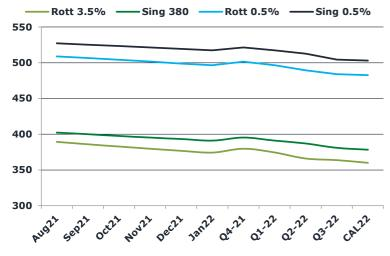
EIA (wk ending 2 July)

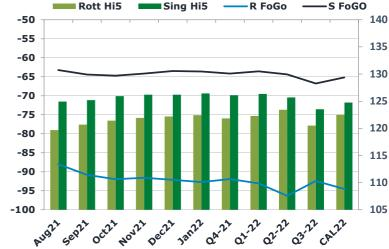
Crude: -6.866M Cushing: -0.614M Gasoline: -6.076M Distillates: 1.616M

Crude oil prices rose higher today after the Energy Information Administration reported an inventory draw of 6.9 million barrels for the week to July 2. This compared with a draw of 6.7 million barrels for the previous week. Analysts had expected the EIA to report a 3.925-million-barrel draw in crude oil inventories for the week. (OilPrice.com)

Brent

73.95	Barges 3.5 %	Sing 380cst	Rott 0.5%	Sing 0.5%	Sing Hi5
Aug21	389.20	402.20	508.89	527.14	125
Sep21	385.95	399.95	506.64	525.14	125
Oct21	382.70	397.45	504.14	523.39	126
Nov21	379.70	395.20	501.64	521.39	126
Dec21	376.70	393.20	498.89	519.39	126
Jan22	374.20	390.95	496.64	517.39	126
Q4-21	379.70	395.30	501.55	521.40	126
Q1-22	374.37	391.03	496.64	517.39	126
Q2-22	365.95	386.95	489.39	512.64	126
Q3-22	363.62	380.87	484.14	504.39	124
CAL22	360.00	378.25	482.53	502.95	125





Fuel Oil Market News

The front crack opened at -11.80 is morning with the front Barges crack ended the day printing -11.75 The Cal 22 crack was valued at -10.70.

The Singapore FOGO ended the day trading at -63.25, with the Euro Fogo printing -88.00 on both front months, respectively.

·					
	Rott GOFO	Sing GOFO	R FoGo	S FoGO	Rott Hi5
Aug21	207.69	188.19	-88.00	-63.25	120
Sep21	211.49	189.62	-90.81	-64.43	121
Oct21	213.39	190.63	-91.95	-64.69	121
Nov21	213.51	190.34	-91.57	-64.16	122
Dec21	214.31	189.66	-92.13	-63.48	122
Jan22	215.15	190.05	-92.72	-63.61	122
Q4-21	213.75	190.27	-91.90	-64.17	122
Q1-22	215.32	189.92	-93.05	-63.56	122
Q2-22	219.78	190.05	-96.35	-64.36	123
Q3-22	212.95	190.30	-92.43	-66.78	121
CAL22	217.06	189.85	-94.52	-65.16	123

DRY FFA | WET FFA | OIL | IRON ORE | STEEL | COKING COAL | CONTAINERS | FERTS | METALS | AFFA | PHYS FREIGH



Fuel Oil Daily Evening Report

London +44 20 7090 1134 - info@freightinvestor.com | Singapore +65 6535 5189 - info@freightinvestor.asia | Shanghai +86 21 63012568

08 July 2021

TIME SPREADS FUEL

	Barges 3.5	S 380	Rott 0.5%	Sing 0.5%
Aug21/Sep21	3.25	2.25	2.25	2.00
Sep21/Oct21	3.25	2.50	2.50	1.75
Oct21/Nov21	3.00	2.25	2.50	2.00
Nov21/Dec21	3.00	2.00	2.75	2.00
Dec21/Jan22	2.50	2.25	2.25	2.00
Q4-21/Q1-22	5.33	4.27	4.91	4.01
Q1-22/Q2-22	8.42	4.08	7.25	4.75
Q2-22/Q3-22	2.33	6.08	5.25	8.25
CAL22/CAL23	13.50	13.50	20.0	27.95

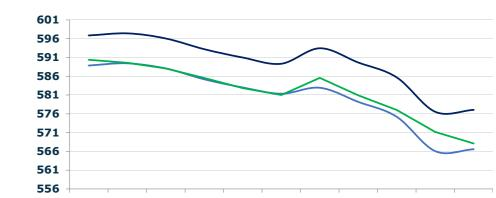
GASOIL CURVES

	Rott 0.1	SGO 10ppm	ICE GO
Aug21	588.9	590.4	596.9
Sep21	589.4	589.6	597.4
Oct21	588.1	588.1	596.1
Nov21	585.2	585.5	593.2
Dec21	583.0	582.9	591.0
Jan22	581.4	581.0	589.4
Q4-21	583.0	585.6	593.5
Q1-22	579.2	580.9	589.7
Q2-22	575.2	577.0	585.7
Q3-22	566.1	571.2	576.6
CAL22	566.6	568.1	577.1

SGO 10ppm

EW SPREAD

	EW380	EW0.5%
Aug21	13.00	18.25
Sep21	14.00	18.50
Oct21	14.75	19.25
Nov21	15.50	19.75
Dec21	16.50	20.50
Jan22	16.75	20.75
Q4-21	15.60	19.85
Q1-22	16.67	20.75
Q2-22	21.00	23.25
Q3-22	17.25	20.25
CAL22	18.25	20.42



·ICE LSGO

0.1 Rott GO

Contact US:

Luke Longhurst

Email: lukel@freightinvestor.com **Mobile:** (+44) 7966 968761

Jessie Deng

Email: jessied@freightinvestor.com

Mobile: (+86) 13524516743

Ricky Forman

Email: rickyf@freightinvestor.com **Mobile:** (+44) 7868 708719

Jarryd Smith

Email: jarryds@freightinvestor.com

Mobile: (+65) 8798 4987

Sam Twyford

Email: samt@freightinvestor.com Mobile: (+44) 7729 118643

The information provided in this communication is not intended for retail clients. It is general in nature only and does not constitute advice or an offer to sell, or the solicitation of an offer to purchase any swap or other financial instruments, nor constitute any recommendation on our part. The information has been prepared without considering your investment objectives, financial situation, or knowledge and experience. This material is not a research report and is not intended as such. FIS is not responsible for any trading decisions taken based on this communication. Trading swaps and over-the-counter derivatives, exchange-traded derivatives, and options involve substantial risk and are not suitable for all investors. You are advised to perform an independent investigation to determine whether a transaction is suitable for you. No part of this material may be copied or duplicated in any form by any means or redistributed without our prior written consent. Freight Investor Services Ltd (FIS) is authorised and regulated by the Financial Conduct Authority (FRN: 211452) and is a member of the National Futures Association ("NFA"). Freight Investor Services PTE Ltd ("FIS PTE") is a private limited company, incorporated and registered in Singapore with company number 200603922G, and has subsidiary offices in India and Shanghai. Freight Investor Solutions DMCC ("FIS DMCC") is a private limited company, incorporated and registered in Dubai with company number DMCC1225. Further information about FIS including the location of its offices can be found on our website at www.freightinvestorservices.com