DRY FFA | WET FFA | OIL | IRON ORE | STEEL | COKING COAL | CONTAINERS | FERTS | METALS | AFFA | PHYS FREIGH

FIS Fuel Oil Daily Evening Report

London +44 20 7090 1134 - info@freightinvestor.com | Singapore +65 6535 5189 - info@freightinvestor.asia | Shanghai +86 21 63012568

13 July 2021

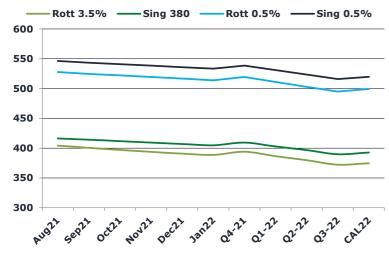
Oil and Energy Market News

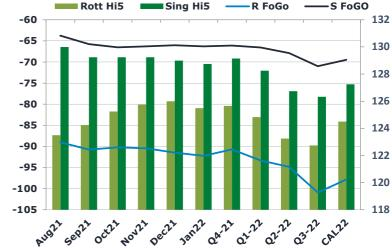
Brent crude oil front month futures ended the day up 1.3% on Monday, printing \$76.15 at 1700BST. Highs in the day reached \$76.28 and lows touched \$74.93.

OPEC+ offered the oil world a fresh drama earlier this month when it was supposed to agree to add more barrels to global supply from July and then more from August. However, the UAE, OPEC's third-biggest producer and a loyal ally of de facto leader Saudi Arabia until now, said it wanted its baseline adjusted first before it agreed to any production changes. (OilPrice.com)

Brent

76.15	Barges 3.5 %	Sing 380cst	Rott 0.5%	Sing 0.5%	Sing Hi5
Aug21	404.20	416.20	527.69	546.19	130
Sep21	400.45	414.20	524.69	543.44	129
Oct21	396.95	411.70	522.19	540.94	129
Nov21	393.70	409.20	519.44	538.44	129
Dec21	390.70	406.95	516.69	535.94	129
Jan22	388.45	404.70	513.94	533.44	129
Q4-21	393.80	409.30	519.45	538.45	129
Q1-22	386.37	402.70	511.19	530.94	128
Q2-22	379.70	396.70	502.94	523.44	127
Q3-22	372.20	389.70	494.94	516.03	126
CAL22	374.65	392.65	499.26	519.90	127





Fuel Oil Market News

The front crack opened at -11.85 is morning with the front Barges crack ended the day printing -11.70 The Cal 22 crack was valued at -10.65.

The Singapore FOGO ended the day trading at -63.50, with the Euro Fogo printing -88.00 on both front months, respectively.

	Rott GOFO	Sing GOFO	R FoGo	S FoGO	Rott Hi5
Aug21	212.49	193.74	-89.00	-63.75	123
Sep21	214.99	195.00	-90.75	-65.76	124
Oct21	215.46	195.78	-90.22	-66.54	125
Nov21	216.18	195.53	-90.43	-66.29	126
Dec21	217.47	195.02	-91.48	-66.03	126
Jan22	217.73	195.04	-92.23	-66.29	125
Q4-21	216.35	195.27	-90.70	-66.12	126
Q1-22	218.15	194.80	-93.32	-66.56	125
Q2-22	218.09	194.62	-94.85	-67.88	123
Q3-22	223.68	197.32	-100.93	-71.00	123
CAL22	222.45	196.74	-97.85	-69.49	125

DRY FFA | WET FFA | OIL | IRON ORE | STEEL | COKING COAL | CONTAINERS | FERTS | METALS | AFFA | PHYS FREIGH



Fuel Oil Daily Evening Report

London +44 20 7090 1134 - info@freightinvestor.com | Singapore +65 6535 5189 - info@freightinvestor.asia | Shanghai +86 21 63012568

13 July 2021

TIME SPREADS FUEL

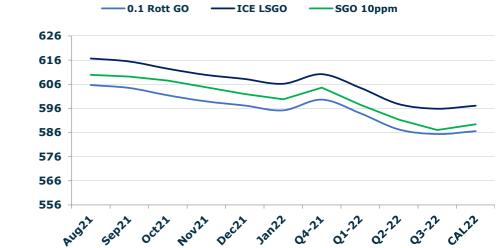
	Barges 3.5	S 380	Rott 0.5%	Sing 0.5%
Aug21/Sep21	3.75	2.00	3.00	2.75
Sep21/Oct21	3.50	2.50	2.50	2.50
Oct21/Nov21	3.25	2.50	2.75	2.50
Nov21/Dec21	3.00	2.25	2.75	2.50
Dec21/Jan22	2.25	2.25	2.75	2.50
Q4-21/Q1-22	7.43	6.60	8.26	7.51
Q1-22/Q2-22	6.67	6.00	8.25	7.50
Q2-22/Q3-22	7.50	7.00	8.00	7.42
CAL22/CAL23	13.50	13.50	22.1	20.50

GASOIL CURVES

_			
	Rott 0.1	SGO 10ppm	ICE GO
Aug21	605.7	609.9	616.7
Sep21	604.4	609.2	615.4
Oct21	601.4	607.5	612.4
Nov21	598.9	604.7	609.9
Dec21	597.2	602.0	608.2
Jan22	595.2	599.7	606.2
Q4-21	599.7	604.6	610.2
Q1-22	594.0	597.5	604.5
Q2-22	587.3	591.3	597.8
Q3-22	585.4	587.0	595.9
CAL22	586.6	589.4	597.1

EW SPREAD

	EW380	EW0.5%
Aug21	12.00	18.50
Sep21	13.75	18.75
Oct21	14.75	18.75
Nov21	15.50	19.00
Dec21	16.25	19.25
Jan22	16.25	19.50
Q4-21	15.50	19.00
Q1-22	16.33	19.75
Q2-22	17.00	20.50
Q3-22	17.50	21.08
CAL22	18.00	20.65



Contact US:

Luke Longhurst

Email: lukel@freightinvestor.com **Mobile:** (+44) 7966 968761

Jessie Deng

Email: jessied@freightinvestor.com

Mobile: (+86) 13524516743

Ricky Forman

Email: rickyf@freightinvestor.com **Mobile:** (+44) 7868 708719

Jarryd Smith

Email: jarryds@freightinvestor.com

Mobile: (+65) 8798 4987

Sam Twyford

Email: samt@freightinvestor.com Mobile: (+44) 7729 118643

The information provided in this communication is not intended for retail clients. It is general in nature only and does not constitute advice or an offer to sell, or the solicitation of an offer to purchase any swap or other financial instruments, nor constitute any recommendation on our part. The information has been prepared without considering your investment objectives, financial situation, or knowledge and experience. This material is not a research report and is not intended as such. FIS is not responsible for any trading decisions taken based on this communication. Trading swaps and over-the-counter derivatives, exchange-traded derivatives, and options involve substantial risk and are not suitable for all investors. You are advised to perform an independent investigation to determine whether a transaction is suitable for you. No part of this material may be copied or duplicated in any form by any means or redistributed without our prior written consent. Freight Investor Services Ltd (FIS) is authorised and regulated by the Financial Conduct Authority (FRN: 211452) and is a member of the National Futures Association ("NFA"). Freight Investor Services PTE Ltd ("FIS PTE") is a private limited company, incorporated and registered in Singapore with company number 200603922G, and has subsidiary offices in India and Shanghai. Freight Investor Solutions DMCC ("FIS DMCC") is a private limited company, incorporated and registered in Dubai with company number DMCC1225. Further information about FIS including the location of its offices can be found on our website at www.freightinvestorservices.com