DRY FFA | WET FFA | OIL | IRON ORE | STEEL | COKING COAL | CONTAINERS | FERTS | METALS | AFFA | PHYS FREIGH

FIS Fuel Oil Daily Evening Report

London +44 20 7090 1134 - info@freightinvestor.com | Singapore +65 6535 5189 - info@freightinvestor.asia | Shanghai +86 21 63012568

19 July 2021

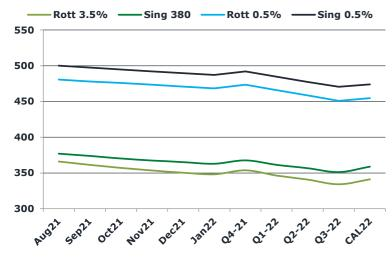
Oil and Energy Market News

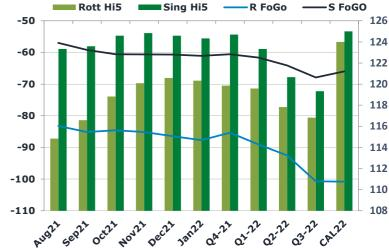
Brent crude oil front month futures ended the day down 6.05% on Monday, printing \$69.13 at 1640BST. Highs in the day reached \$73.34 and lows touched \$69.04.

The agreement which OPEC+ reached on Sunday is modestly bullish for Goldman Sachs's forecast that Brent will hit \$80 per barrel this summer, the investment bank said in a note after the group agreed to start adding 400,000 bpd production each month from August. Following this report, the market saw a sharp drop in oil prices. (OilPrice.com)

Brent

69.13	Barges 3.5 %	Sing 380cst	Rott 0.5%	Sing 0.5%	Sing Hi5
Aug21	365.85	376.85	480.68	500.18	123
Sep21	361.35	373.85	477.93	497.43	124
Oct21	357.10	370.10	475.93	494.68	125
Nov21	353.35	367.35	473.43	492.18	125
Dec21	350.35	365.10	470.93	489.68	125
Jan22	348.10	362.85	468.43	487.18	124
Q4-21	353.60	367.50	473.45	492.20	125
Q1-22	346.35	361.35	465.93	484.68	123
Q2-22	340.60	356.60	458.43	477.27	121
Q3-22	334.10	351.10	450.93	470.43	119
CAL22	341.05	358.80	454.68	474.02	125





Fuel Oil Market News

The front crack opened at -11.20 is morning with the front Barges crack ended the day printing -10.95 The Cal 22 crack was valued at -10.80.

The Singapore FOGO ended the day trading at -57, with the Euro Fogo printing -83.25 on both front months, respectively.

	Rott GOFO	Sing GOFO	R FoGo	S FoGO	Rott Hi5
Aug21	198.08	180.33	-83.25	-57.00	115
Sep21	201.71	182.81	-85.13	-59.23	117
Oct21	203.40	185.14	-84.57	-60.56	119
Nov21	205.19	185.44	-85.11	-60.60	120
Dec21	207.01	185.23	-86.43	-60.65	121
Jan22	208.05	185.39	-87.72	-61.06	120
Q4-21	205.20	185.29	-85.35	-60.59	120
Q1-22	208.63	184.98	-89.05	-61.65	120
Q2-22	210.33	184.79	-92.50	-64.12	118
Q3-22	217.51	187.26	-100.68	-67.93	117
CAL22	214.45	181.20	-100.82	-65.99	124

DRY FFA | WET FFA | OIL | IRON ORE | STEEL | COKING COAL | CONTAINERS | FERTS | METALS | AFFA | PHYS FREIGH



Fuel Oil Daily Evening Report

London +44 20 7090 1134 - info@freightinvestor.com | Singapore +65 6535 5189 - info@freightinvestor.asia | Shanghai +86 21 63012568

19 July 2021

TIME SPREADS FUEL

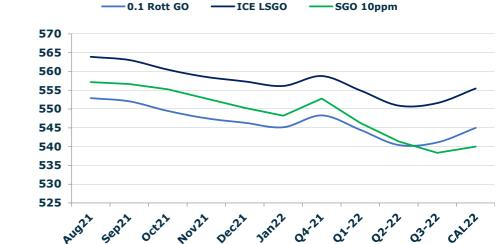
	Barges 3.5	S 380	Rott 0.5%	Sing 0.5%
Aug21/Sep21	4.50	3.00	2.75	2.75
Sep21/Oct21	4.25	3.75	2.00	2.75
Oct21/Nov21	3.75	2.75	2.50	2.50
Nov21/Dec21	3.00	2.25	2.50	2.50
Dec21/Jan22	2.25	2.25	2.50	2.50
Q4-21/Q1-22	7.25	6.15	7.52	7.52
Q1-22/Q2-22	5.75	4.75	7.50	7.42
Q2-22/Q3-22	6.50	5.50	7.50	6.83
CAL22/CAL23	13.50	13.50	11.1	8.47

GASOIL CURVES

_			
	Rott 0.1	SGO 10ppm	ICE GO
Aug21	552.9	557.2	563.9
Sep21	552.1	556.7	563.1
Oct21	549.5	555.2	560.5
Nov21	547.5	552.8	558.5
Dec21	546.4	550.3	557.4
Jan22	545.1	548.2	556.1
Q4-21	548.3	552.8	558.8
Q1-22	544.5	546.3	555.0
Q2-22	540.4	541.4	550.9
Q3-22	541.1	538.4	551.6
CAL22	545.0	540.0	555.5

EW SPREAD

	EW380	EW0.5%
Aug21	11.00	19.50
Sep21	12.50	19.50
Oct21	13.00	18.75
Nov21	14.00	18.75
Dec21	14.75	18.75
Jan22	14.75	18.75
Q4-21	13.90	18.75
Q1-22	15.00	18.75
Q2-22	16.00	18.83
Q3-22	17.00	19.50
CAL22	17.75	19.33



Contact US:

Luke Longhurst

Email: lukel@freightinvestor.com **Mobile:** (+44) 7966 968761

Jessie Deng

Email: jessied@freightinvestor.com

Mobile: (+86) 13524516743

Ricky Forman

Email: rickyf@freightinvestor.com **Mobile:** (+44) 7868 708719

Jarryd Smith

Email: jarryds@freightinvestor.com

Mobile: (+65) 8798 4987

Sam Twyford

Email: samt@freightinvestor.com Mobile: (+44) 7729 118643

The information provided in this communication is not intended for retail clients. It is general in nature only and does not constitute advice or an offer to sell, or the solicitation of an offer to purchase any swap or other financial instruments, nor constitute any recommendation on our part. The information has been prepared without considering your investment objectives, financial situation, or knowledge and experience. This material is not a research report and is not intended as such. FIS is not responsible for any trading decisions taken based on this communication. Trading swaps and over-the-counter derivatives, exchange-traded derivatives, and options involve substantial risk and are not suitable for all investors. You are advised to perform an independent investigation to determine whether a transaction is suitable for you. No part of this material may be copied or duplicated in any form by any means or redistributed without our prior written consent. Freight Investor Services Ltd (FIS) is authorised and regulated by the Financial Conduct Authority (FRN: 211452) and is a member of the National Futures Association ("NFA"). Freight Investor Services PTE Ltd ("FIS PTE") is a private limited company, incorporated and registered in Singapore with company number 200603922G, and has subsidiary offices in India and Shanghai. Freight Investor Solutions DMCC ("FIS DMCC") is a private limited company, incorporated and registered in Dubai with company number DMCC1225. Further information about FIS including the location of its offices can be found on our website at www.freightinvestorservices.com