DRY FFA | WET FFA | OIL | IRON ORE | STEEL | COKING COAL | CONTAINERS | FERTS | METALS | AFFA | PHYS FREIGH

FIS Fuel Oil Daily Evening Report

London +44 20 7090 1134 - info@freightinvestor.com | Singapore +65 6535 5189 - info@freightinvestor.asia | Shanghai +86 21 63012568

26 July 2021

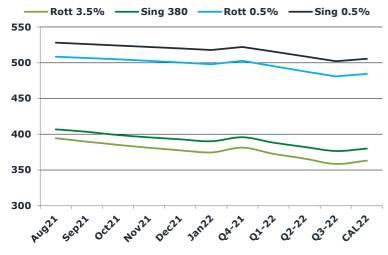
Oil and Energy Market News

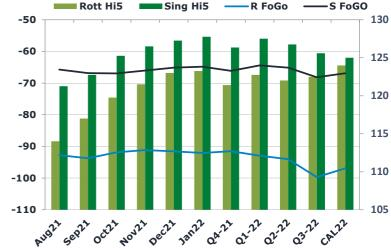
Brent crude oil front month futures ended the day up 0.1% on Monday, printing \$74.16 at 1640BST. Highs in the day reached \$74.50 and lows touched \$72.75.

After a fall on brent oil price of a dollar between 1500 and 1600 BST, prices ended the day mostly flat after news of increasing cases on the Delta variant continue to threaten the Global recovery.

Brent

74.16	Barges 3.5 %	Sing 380cst	Rott 0.5%	Sing 0.5%	Sing Hi5
Aug21	394.30	406.80	508.31	528.06	121
Sep21	389.55	403.30	506.56	526.06	123
Oct21	385.05	398.80	504.81	524.06	125
Nov21	381.05	395.55	502.56	522.06	127
Dec21	377.30	392.80	500.31	520.06	127
Jan22	374.55	390.05	497.81	517.81	128
Q4-21	381.15	395.70	502.55	522.05	126
Q1-22	372.55	388.05	495.31	515.56	128
Q2-22	365.80	382.05	487.81	508.81	127
Q3-22	358.30	376.47	480.81	502.06	126
CAL22	363.00	379.75	484.49	505.43	125





Fuel Oil Market News

The front crack opened at -10.95 is morning with the front Barges crack ended the day printing -11.30 The Cal 22 crack was valued at -10.55.

The Singapore FOGO ended the day trading at -65.75, with the Euro Fogo printing -92.75 on both front months, respectively.

	Rott GOFO	Sing GOFO	R FoGo	S FoGO	Rott Hi5
Aug21	206.76	187.01	-92.75	-65.75	114
Sep21	210.73	189.61	-93.73	-66.86	117
Oct21	211.60	192.18	-91.84	-66.92	120
Nov21	212.66	192.52	-91.15	-66.01	122
Dec21	214.54	192.36	-91.53	-65.11	123
Jan22	215.34	192.58	-92.08	-64.82	123
Q4-21	212.90	192.48	-91.50	-66.13	121
Q1-22	215.69	191.95	-92.93	-64.44	123
Q2-22	216.04	191.89	-94.03	-65.13	122
Q3-22	222.21	193.75	-99.71	-68.16	123
CAL22	218.40	192.56	-96.91	-66.88	124

DRY FFA | WET FFA | OIL | IRON ORE | STEEL | COKING COAL | CONTAINERS | FERTS | METALS | AFFA | PHYS FREIGH



Fuel Oil Daily Evening Report

London +44 20 7090 1134 - info@freightinvestor.com | Singapore +65 6535 5189 - info@freightinvestor.asia | Shanghai +86 21 63012568

26 July 2021

TIME SPREADS FUEL

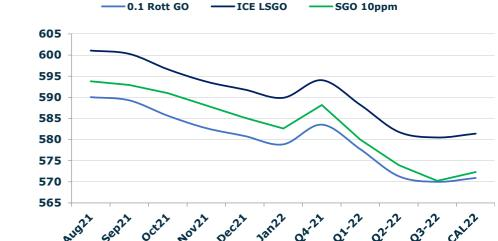
	Barges 3.5	S 380	Rott 0.5%	Sing 0.5%
Aug21/Sep21	4.75	3.50	1.75	2.00
Sep21/Oct21	4.50	4.50	1.75	2.00
Oct21/Nov21	4.00	3.25	2.25	2.00
Nov21/Dec21	3.75	2.75	2.25	2.00
Dec21/Jan22	2.75	2.75	2.50	2.25
Q4-21/Q1-22	8.60	7.65	7.24	6.49
Q1-22/Q2-22	6.75	6.00	7.50	6.75
Q2-22/Q3-22	7.50	5.58	7.00	6.75
CAL22/CAL23	13.50	13.50	19.0	18.93

GASOIL CURVES

_			
	Rott 0.1	SGO 10ppm	ICE GO
Aug21	590.1	593.8	601.1
Sep21	589.3	592.9	600.3
Oct21	585.6	591.0	596.6
Nov21	582.7	588.1	593.7
Dec21	580.8	585.2	591.8
Jan22	578.9	582.6	589.9
Q4-21	583.6	588.2	594.1
Q1-22	577.7	580.0	588.2
Q2-22	571.3	573.9	581.8
Q3-22	570.0	570.2	580.5
CAL22	570.9	572.3	581.4

EW SPREAD

	EW380	EW0.5%
Aug21	12.50	19.75
Sep21	13.75	19.50
Oct21	13.75	19.25
Nov21	14.50	19.50
Dec21	15.50	19.75
Jan22	15.50	20.00
Q4-21	14.55	19.50
Q1-22	15.50	20.25
Q2-22	16.25	21.00
Q3-22	18.17	21.25
CAL22	16.75	20.94



Contact US:

Luke Longhurst

Email: lukel@freightinvestor.com **Mobile:** (+44) 7966 968761

Jessie Deng

Email: jessied@freightinvestor.com

Mobile: (+86) 13524516743

Ricky Forman

Email: rickyf@freightinvestor.com **Mobile:** (+44) 7868 708719

Jarryd Smith

Email: jarryds@freightinvestor.com

Mobile: (+65) 8798 4987

Sam Twyford

Email: samt@freightinvestor.com Mobile: (+44) 7729 118643

The information provided in this communication is not intended for retail clients. It is general in nature only and does not constitute advice or an offer to sell, or the solicitation of an offer to purchase any swap or other financial instruments, nor constitute any recommendation on our part. The information has been prepared without considering your investment objectives, financial situation, or knowledge and experience. This material is not a research report and is not intended as such. FIS is not responsible for any trading decisions taken based on this communication. Trading swaps and over-the-counter derivatives, exchange-traded derivatives, and options involve substantial risk and are not suitable for all investors. You are advised to perform an independent investigation to determine whether a transaction is suitable for you. No part of this material may be copied or duplicated in any form by any means or redistributed without our prior written consent. Freight Investor Services Ltd (FIS) is authorised and regulated by the Financial Conduct Authority (FRN: 211452) and is a member of the National Futures Association ("NFA"). Freight Investor Services PTE Ltd ("FIS PTE") is a private limited company, incorporated and registered in Singapore with company number 200603922G, and has subsidiary offices in India and Shanghai. Freight Investor Solutions DMCC ("FIS DMCC") is a private limited company, incorporated and registered in Dubai with company number DMCC1225. Further information about FIS including the location of its offices can be found on our website at www.freightinvestorservices.com