DRY FFA | WET FFA | OIL | IRON ORE | STEEL | COKING COAL | CONTAINERS | FERTS | METALS | AFFA | PHYS FREIGH

# FIS Fuel Oil Daily Evening Report

London +44 20 7090 1134 - info@freightinvestor.com | Singapore +65 6535 5189 - info@freightinvestor.asia | Shanghai +86 21 63012568

## 30 July 2021

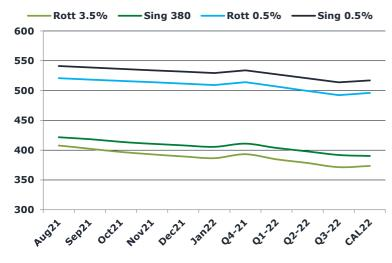
## Oil and Energy Market News

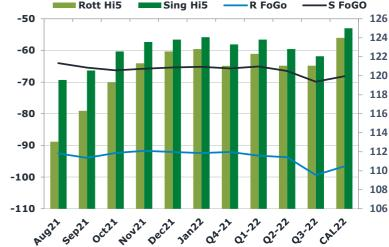
Brent crude oil front month futures ended the day up 0.3% on Thursday, printing \$76.31 at 1620BST. Highs in the day reached \$76.36 and lows touched \$75.38.

Much like the past week, the market has been relatively steady on the brent as a result of mixed market sentiment due to the increased covid uncertainty but relaxing of some restrictions across the US and EU. We began to push on the front month Brent with September21 Expiry through Friday afternoon without much in the way of fundamental news on the wires, in fact, there was little news throughout the whole week. As a reference, we began the week at just below \$73, with Friday's levels at over \$76.

## **Brent**

76.31	Barges 3.5 %	Sing 380cst	Rott 0.5%	Sing 0.5%	Sing Hi5
Aug21	407.75	421.50	520.81	541.06	120
Sep21	402.25	418.25	518.56	538.81	121
Oct21	397.00	413.75	516.31	536.31	123
Nov21	392.75	410.50	514.06	534.06	124
Dec21	389.25	408.00	511.81	531.81	124
Jan22	386.50	405.50	509.31	529.56	124
Q4-21	393.00	410.75	514.05	534.05	123
Q1-22	384.50	403.50	506.81	527.31	124
Q2-22	378.25	397.75	499.31	520.56	123
Q3-22	371.25	391.75	492.31	513.81	122
CAL22	373.40	390.15	496.12	517.18	125





### Fuel Oil Market News

The front crack opened at -11.00 this morning with the front Barges crack ended the day printing -11.00 The Cal 22 crack was valued at -10.60.

The Singapore FOGO ended the day trading at -64, with the Euro Fogo printing -92.5 on both front months, respectively.

	Rott GOFO	Sing GOFO	R FoGo	S FoGO	Rott Hi5
Aug21	205.56	183.56	-92.50	-64.00	113
Sep21	210.25	185.99	-93.94	-65.43	116
Oct21	211.69	188.85	-92.38	-66.29	119
Nov21	213.04	189.34	-91.73	-65.79	121
Dec21	214.64	189.16	-92.08	-65.35	123
Jan22	215.22	189.20	-92.41	-65.14	123
Q4-21	213.10	188.98	-92.05	-65.68	121
Q1-22	215.50	188.89	-93.19	-65.09	122
Q2-22	214.80	189.28	-93.74	-66.47	121
Q3-22	220.42	191.95	-99.36	-69.89	121
CAL22	219.32	195.18	-96.60	-68.15	124

DRY FFA | WET FFA | OIL | IRON ORE | STEEL | COKING COAL | CONTAINERS | FERTS | METALS | AFFA | PHYS FREIGH



## Fuel Oil Daily Evening Report

London +44 20 7090 1134 - info@freightinvestor.com | Singapore +65 6535 5189 - info@freightinvestor.asia | Shanghai +86 21 63012568

## 30 July 2021

#### **TIME SPREADS FUEL**

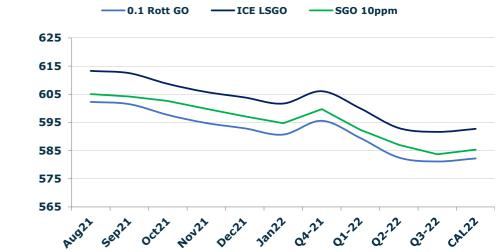
	Barges 3.5	S 380	Rott 0.5%	Sing 0.5%
Aug21/Sep21	5.50	3.25	2.25	2.25
Sep21/Oct21	5.25	4.50	2.25	2.50
Oct21/Nov21	4.25	3.25	2.25	2.25
Nov21/Dec21	3.50	2.50	2.25	2.25
Dec21/Jan22	2.75	2.50	2.50	2.25
Q4-21/Q1-22	8.50	7.25	7.24	6.74
Q1-22/Q2-22	6.25	5.75	7.50	6.75
Q2-22/Q3-22	7.00	6.00	7.00	6.75
CAL22/CAL23	13.50	13.50	20.2	20.28

## **GASOIL CURVES**

_			
	Rott 0.1	SGO 10ppm	ICE GO
Aug21	602.3	605.1	613.3
Sep21	601.5	604.2	612.5
Oct21	597.7	602.6	608.7
Nov21	594.8	599.8	605.8
Dec21	592.9	597.2	603.9
Jan22	590.7	594.7	601.7
Q4-21	595.6	599.7	606.1
Q1-22	589.5	592.4	600.0
Q2-22	582.5	587.0	593.0
Q3-22	581.2	583.7	591.7
CAL22	582.2	585.3	592.7

#### **EW SPREAD**

	EW380	EW0.5%
Aug21	13.75	20.25
Sep21	16.00	20.25
Oct21	16.75	20.00
Nov21	17.75	20.00
Dec21	18.75	20.00
Jan22	19.00	20.25
Q4-21	17.75	20.00
Q1-22	19.00	20.50
Q2-22	19.50	21.25
Q3-22	20.50	21.50
CAL22	16.75	21.06



## **Contact US:**

**Luke Longhurst** 

**Email:** lukel@freightinvestor.com **Mobile:** (+44) 7966 968761

Jessie Deng

Email: jessied@freightinvestor.com

Mobile: (+86) 13524516743

**Ricky Forman** 

**Email:** rickyf@freightinvestor.com **Mobile:** (+44) 7868 708719

**Jarryd Smith** 

Email: jarryds@freightinvestor.com

Mobile: (+65) 8798 4987

Sam Twyford

Email: samt@freightinvestor.com Mobile: (+44) 7729 118643

The information provided in this communication is not intended for retail clients. It is general in nature only and does not constitute advice or an offer to sell, or the solicitation of an offer to purchase any swap or other financial instruments, nor constitute any recommendation on our part. The information has been prepared without considering your investment objectives, financial situation, or knowledge and experience. This material is not a research report and is not intended as such. FIS is not responsible for any trading decisions taken based on this communication. Trading swaps and over-the-counter derivatives, exchange-traded derivatives, and options involve substantial risk and are not suitable for all investors. You are advised to perform an independent investigation to determine whether a transaction is suitable for you. No part of this material may be copied or duplicated in any form by any means or redistributed without our prior written consent. Freight Investor Services Ltd (FIS) is authorised and regulated by the Financial Conduct Authority (FRN: 211452) and is a member of the National Futures Association ("NFA"). Freight Investor Services PTE Ltd ("FIS PTE") is a private limited company, incorporated and registered in Singapore with company number 200603922G, and has subsidiary offices in India and Shanghai. Freight Investor Solutions DMCC ("FIS DMCC") is a private limited company, incorporated and registered in Dubai with company number DMCC1225. Further information about FIS including the location of its offices can be found on our website at www.freightinvestorservices.com