FIS Fuel Oil Daily Evening Report

London +44 20 7090 1134 - info@freightinvestor.com | Singapore +65 6535 5189 - info@freightinvestor.asia | Shanghai +86 21 63012568

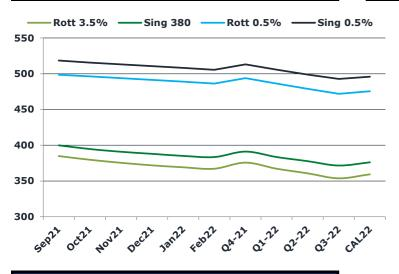
02 August 2021

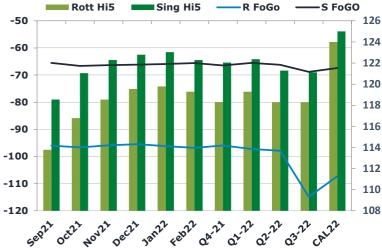
Oil and Energy Market News

Brent crude oil front month futures ended the day up 3.8% on Monday, printing \$72.61 at 1700BST. Highs in the day reached \$75.39 and lows touched \$72.51.

Oil prices fell early on Monday to start August with losses after posting a fourth consecutive month of gains in July. At the start of the US open, front month Brent fell over \$1.80 and off over 3% in the day without any real headlines on the news wires this afternoon.

Brent					
72.61	Barges 3.5 %	Sing 380cst	Rott 0.5%	Sing 0.5%	Sing Hi5
Sep21	384.85	399.85	498.64	518.39	119
Oct21	379.60	394.60	496.39	515.64	121
Nov21	375.35	390.85	493.89	513.14	122
Dec21	371.85	387.85	491.39	510.64	123
Jan22	369.10	385.10	488.89	508.14	123
Feb22	367.10	383.35	486.39	505.64	122
Q4-21	375.60	391.10	493.90	513.15	122
Q1-22	367.10	383.35	486.39	505.72	122
Q2-22	360.60	377.60	478.89	498.89	121
Q3-22	353.60	371.52	471.89	492.64	121
CAL22	359.30	376.05	475.59	495.97	125





Fuel Oil Market News

The front crack opened at -11.10 this morning with the front Barges crack ended the day printing -11.25 The Cal 22 crack was valued at -10.70.

The Singapore FOGO ended the day trading at -65.5, with the Euro Fogo printing -96 on both front months, respectively.

	Rott GOFO	Sing GOFO	R FoGo	S FoGO	Rott Hi5
Sep21	209.79	184.04	-96.00	-65.50	114
Oct21	213.44	187.65	-96.66	-66.61	117
Nov21	214.39	188.64	-95.85	-66.35	119
Dec21	214.99	188.96	-95.45	-66.17	120
Jan22	215.98	188.95	-96.19	-65.92	120
Feb22	216.13	187.87	-96.84	-65.58	119
Q4-21	214.25	188.51	-95.95	-66.46	118
Q1-22	216.51	187.87	-97.23	-65.50	119
Q2-22	216.14	187.49	-97.85	-66.20	118
Q3-22	233.19	189.92	-114.90	-68.80	118
CAL22	223.52	187.29	-107.22	-67.37	124

DRY FFA | WET FFA | OIL | IRON ORE | STEEL | COKING COAL | CONTAINERS | FERTS | METALS | AFFA | PHYS FREIGHT

Fuel Oil Daily Evening Report

London +44 20 7090 1134 - info@freightinvestor.com | Singapore +65 6535 5189 - info@freightinvestor.asia | Shanghai +86 21 63012568

02 August 2021

TIME SPREADS FUEL

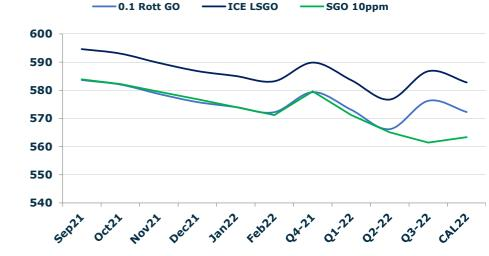
	Barges 3.5	S 380	Rott 0.5%	Sing 0.5%
Sep21/Oct21	5.25	5.25	2.25	2.75
Oct21/Nov21	4.25	3.75	2.50	2.50
Nov21/Dec21	3.50	3.00	2.50	2.50
Dec21/Jan22	2.75	2.75	2.50	2.50
Jan22/Feb22	2.00	1.75	2.50	2.50
Q4-21/Q1-22	8.50	7.75	7.51	7.43
Q1-22/Q2-22	6.50	5.75	7.50	6.83
Q2-22/Q3-22	7.00	6.08	7.00	6.25
CAL22/CAL23	13.50	13.50	13.8	13.17

GASOIL CURVES

	Rott 0.1	SGO 10ppm	ICE GO
Sep21	583.6	583.9	594.6
Oct21	582.0	582.2	593.0
Nov21	578.7	579.5	589.7
Dec21	575.8	576.8	586.8
Jan22	574.1	574.1	585.1
Feb22	572.2	571.2	583.2
Q4-21	579.4	579.6	589.9
Q1-22	573.1	571.2	583.6
Q2-22	566.2	565.1	576.7
Q3-22	576.3	561.4	586.8
CAL22	572.3	563.3	582.8

EW SPREAD

	EW380	EW0.5%
Sep21	15.00	19.75
Oct21	15.00	19.25
Nov21	15.50	19.25
Dec21	16.00	19.25
Jan22	16.00	19.25
Feb22	16.25	19.25
Q4-21	15.50	19.25
Q1-22	16.25	19.33
Q2-22	17.00	20.00
Q3-22	17.92	20.75
CAL22	16.75	20.38



Contact US:

Luke Longhurst

Email: lukel@freightinvestor.com Mobile: (+44) 7966 968761

Jessie Deng Email: jessied@freightinvestor.com Mobile: (+86) 13524516743

Ricky Forman

Email: rickyf@freightinvestor.com **Mobile:** (+44) 7868 708719

Jarryd Smith

Email: jarryds@freightinvestor.com Mobile: (+65) 8798 4987 Sam Twyford Email: samt@freightinvestor.com Mobile: (+44) 7729 118643

The information provided in this communication is not intended for retail clients. It is general in nature only and does not constitute advice or an offer to sell, or the solicitation of an offer to purchase any swap or other financial instruments, nor constitute any recommendation on our part. The information has been prepared without considering your investment objectives, financial situation, or knowledge and experience. This material is not a research report and is not intended as such. FIS is not responsible for any trading decisions taken based on this communication. Trading swaps and over-the-counter derivatives, exchange-traded derivatives, and options involve substantial risk and are not suitable for all investors. You are advised to perform an independent investigation to determine whether a transaction is suitable for you. No part of this material may be copied or duplicated in any form by any means or redistributed without our prior written consent. Freight Investor Services Ltd (FIS) is a uthorised and regulated by the Financial Conduct Authority (FRN: 211452) and is a member of the National Futures Association ("NFA"). Freight Investor Services PTE Ltd ('FIS PTE') is a private limited company, incorporated and registered in Singapore with company number 200603922G, and has subsidiary offices in India and Shanghai. Freight Investor Solucions DMCC ('FIS DMCC') is a private limited company, incorporated and registered in Dubai with company number DMCC1225. Further information about FIS including the location of its offices can be found on our website at www.freightinvestorservices.com