DRY FFA | WET FFA | OIL | IRON ORE | STEEL | COKING COAL | CONTAINERS | FERTS | METALS | AFFA | PHYS FREIGH

FIS Fuel Oil Daily Evening Report

London +44 20 7090 1134 - info@freightinvestor.com | Singapore +65 6535 5189 - info@freightinvestor.asia | Shanghai +86 21 63012568

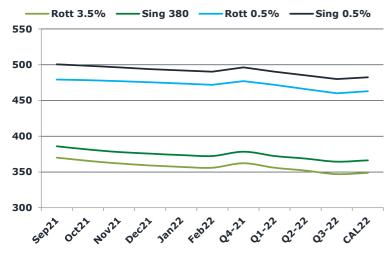
17 August 2021

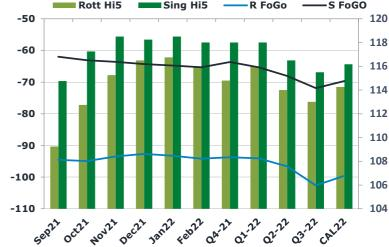
Oil and Energy Market News

Brent crude oil front month futures ended the day up 0.4% on Tuesday, printing \$69.73 at 1640BST. Highs in the day reached \$70.00 and lows touched \$68.84.

Brent

Dicin					
69.73	Barges 3.5 %	Sing 380cst	Rott 0.5%	Sing 0.5%	Sing Hi5
Sep21	370.10	385.85	479.35	500.60	115
Oct21	365.60	381.35	478.35	498.60	117
Nov21	361.85	377.85	477.10	496.35	119
Dec21	359.10	375.60	475.60	493.85	118
Jan22	357.10	373.60	473.85	492.10	119
Feb22	355.85	372.35	471.85	490.35	118
Q4-21	362.20	378.25	477.00	496.25	118
Q1-22	355.85	372.35	471.85	490.35	118
Q2-22	351.85	368.60	465.85	485.10	117
Q3-22	346.93	364.35	459.94	479.85	116
CAL22	348.80	366.30	463.06	482.48	116





Fuel Oil Market News

The front crack opened at -11.10 this morning with the front Barges crack ended the day printing -11.00. The Cal 22 crack was valued at -11.10.

The Singapore FOGO ended the day trading at -62, with the Euro Fogo printing -94.50 on both front months, respectively.

	Rott GOFO	Sing GOFO	R FoGo	S FoGO	Rott Hi5
Sep21	203.75	176.75	-94.50	-62.00	109
Oct21	207.67	180.36	-94.92	-63.11	113
Nov21	208.69	182.07	-93.44	-63.57	115
Dec21	209.16	182.53	-92.66	-64.28	117
Jan22	210.01	183.27	-93.26	-64.76	117
Feb22	210.15	183.32	-94.15	-65.32	116
Q4-21	208.50	181.62	-93.70	-63.62	115
Q1-22	210.05	183.30	-94.04	-65.30	116
Q2-22	210.59	184.54	-96.59	-68.04	114
Q3-22	215.62	187.40	-102.61	-71.90	113
CAL22	213.84	185.83	-99.58	-69.65	114

DRY FFA | WET FFA | OIL | IRON ORE | STEEL | COKING COAL | CONTAINERS | FERTS | METALS | AFFA | PHYS FREIGH



Fuel Oil Daily Evening Report

London +44 20 7090 1134 - info@freightinvestor.com | Singapore +65 6535 5189 - info@freightinvestor.asia | Shanghai +86 21 63012568

17 August 2021

TIME SPREADS FUEL

	Barges 3.5	S 380	Rott 0.5%	Sing 0.5%
Sep21/Oct21	4.50	4.50	1.00	2.00
Oct21/Nov21	3.75	3.50	1.25	2.25
Nov21/Dec21	2.75	2.25	1.50	2.50
Dec21/Jan22	2.00	2.00	1.75	1.75
Jan22/Feb22	1.25	1.25	2.00	1.75
Q4-21/Q1-22	6.35	5.90	5.15	5.90
Q1-22/Q2-22	4.00	3.75	6.00	5.25
Q2-22/Q3-22	4.92	4.25	5.92	5.25
CAL22/CAL23	13.50	13.50	7.8	9.43

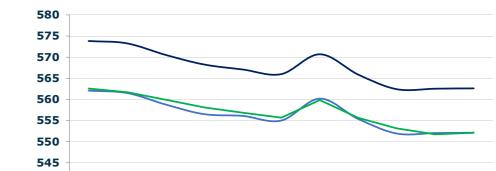
GASOIL CURVES

_			
	Rott 0.1	SGO 10ppm	ICE GO
Sep21	562.1	562.6	573.9
Oct21	561.5	561.7	573.3
Nov21	558.8	559.9	570.5
Dec21	556.5	558.1	568.3
Jan22	556.1	556.9	567.1
Feb22	555.0	555.7	566.0
Q4-21	560.2	559.9	570.7
Q1-22	555.4	555.6	565.9
Q2-22	551.9	553.1	562.4
Q3-22	552.0	551.8	562.5
CAL22	552.1	552.1	562.6

SGO 10ppm

EW SPREAD

	EW380	EW0.5%
Sep21	15.75	21.25
Oct21	15.75	20.25
Nov21	16.00	19.25
Dec21	16.50	18.25
Jan22	16.50	18.25
Feb22	16.50	18.50
Q4-21	16.05	19.25
Q1-22	16.50	18.50
Q2-22	16.75	19.25
Q3-22	17.42	19.92
CAL22	17.50	19.42



·ICE LSGO

0.1 Rott GO

Contact US:

Luke Longhurst

Email: lukel@freightinvestor.com **Mobile:** (+44) 7966 968761

Jessie Deng

Email: jessied@freightinvestor.com

Mobile: (+86) 13524516743

Ricky Forman

540

Email: rickyf@freightinvestor.com **Mobile:** (+44) 7868 708719

Jarryd Smith

Email: jarryds@freightinvestor.com

Mobile: (+65) 8798 4987

Sam Twyford

Email: samt@freightinvestor.com **Mobile:** (+44) 7729 118643

The information provided in this communication is not intended for retail clients. It is general in nature only and does not constitute advice or an offer to sell, or the solicitation of an offer to purchase any swap or other financial instruments, nor constitute any recommendation on our part. The information has been prepared without considering your investment objectives, financial situation, or knowledge and experience. This material is not a research report and is not intended as such. FIS is not responsible for any trading decisions taken based on this communication. Trading swaps and over-the-counter derivatives, exchange-traded derivatives, and options involve substantial risk and are not suitable for all investors. You are advised to perform an independent investigation to determine whether a transaction is suitable for you. No part of this material may be copied or duplicated in any form by any means or redistributed without our prior written consent. Freight Investor Services Ltd (FIS) is authorised and regulated by the Financial Conduct Authority (FRN: 211452) and is a member of the National Futures Association ("NFA"). Freight Investor Services PTE Ltd ("FIS PTE") is a private limited company, incorporated and registered in Singapore with company number 200603922G, and has subsidiary offices in India and Shanghai. Freight Investor Solutions DMCC ("FIS DMCC") is a private limited company, incorporated and registered in Dubai with company number DMCC1225. Further information about FIS including the location of its offices can be found on our website at www.freightinvestorservices.com