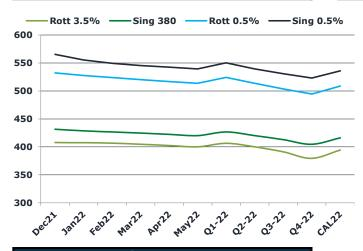
FIS Fuel Oil Daily Evening Report

London +44 20 7090 1134 - info@freightinvestor.com | Singapore +65 6535 5189 - info@freightinvestor.asia | Shanghai +86 21 63012568

Brent 78.60 Barges 3.5 % Sing 380cst Rott 0.5% Sing 0.5% Sing Hi5 Dec21 532.22 134 407.65 431.40 565.47 Jan22 407.40 428.65 527.72 555.47 127 406.65 426.65 549.47 Feb22 523.97 123 Mar22 404.65 424.65 520.47 545.47 121 Apr22 402.40 422.40 516.97 542.47 120 May22 400.15 420.15 513.47 539.47 119 406.25 426.65 524.05 550.15 124 Q1-22 Q2-22 400.07 420.15 513.55 119 539.47 Q3-22 391.23 412.82 503.72 530.97 118 Q4-22 379.48 404.57 494.47 523.22 119 CAL22 394.25 416.05 508.95 535.95 120



Oil and Energy Market News

down 3.3% on Friday printing \$78.60 at 1640BST. Highs

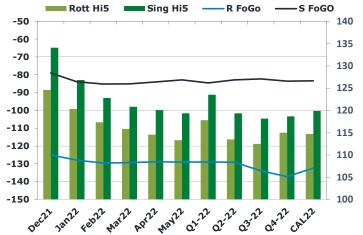
Brent crude oil front month futures ended the day

in the day reached \$82.24 and lows touched \$78.12.

Fuel Oil Market News

The front crack opened at -13.70 this morning with the front Barges crack ended the day printing -13.60. The Cal 22 crack was valued at -11.80.

The Singapore FOGO ended the day trading at -79, with the Euro Fogo printing -125 on both front months, respectively.



	Rott GOFO	Sing GOFO	R FoGo	S FoGO	Rott Hi5
Dec21	249.57	213.07	-125.00	-79.00	125
Jan22	248.29	210.75	-127.97	-83.93	120
Feb22	246.90	208.06	-129.58	-85.24	117
Mar22	245.13	205.88	-129.31	-85.07	116
Apr22	243.48	204.04	-128.91	-83.97	115
May22	242.34	202.19	-129.02	-82.87	113
Q1-22	246.75	208.09	-128.95	-84.59	118
Q2-22	242.67	202.19	-129.18	-82.87	113
Q3-22	246.39	200.48	-133.91	-82.33	112
Q4-22	252.21	202.30	-137.23	-83.65	115
CAL22	247.01	203.30	-132.32	-83.40	115

19 November 2021

| EMISSIONS | OIL | FERROUS | FREIGHT | AGRI | METALS | ENERGY | PHYSICAL FREIGHT |

Fuel Oil Daily Evening Report

London +44 20 7090 1134 - info@freightinvestor.com | Singapore +65 6535 5189 - info@freightinvestor.asia | Shanghai +86 21 63012568

19 November 2021

TIME SPREADS FUEL

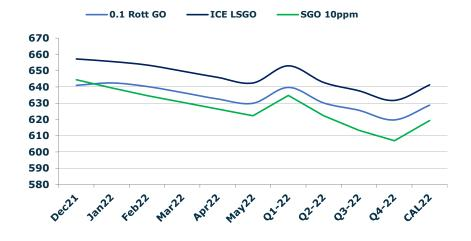
	Barges 3.5	S 380	Rott 0.5%	Sing 0.5%
Dec21/Jan22	0.25	2.75	4.50	10.00
Jan22/Feb22	0.75	2.00	3.75	6.00
Feb22/Mar22	2.00	2.00	3.50	4.00
Mar22/Apr22	2.25	2.25	3.50	3.00
Apr22/May22	2.25	2.25	3.50	3.00
Q1-22/Q2-22	6.18	6.50	10.50	10.68
Q2-22/Q3-22	8.83	7.33	9.83	8.50
Q3-22/Q4-22	11.75	8.25	9.25	7.75
CAL22/CAL23	27.20	27.20	28.9	30.65

GASOIL CURVES

	Rott 0.1	SGO 10ppm	ICE GO
Dec21	641.0	644.5	657.2
Jan22	642.4	639.4	655.7
Feb22	640.3	634.7	653.5
Mar22	636.5	630.5	649.8
Apr22	632.6	626.4	645.9
May22	630.0	622.3	642.5
Q1-22	639.8	634.7	653.0
Q2-22	630.1	622.3	642.7
Q3-22	625.6	613.3	637.6
Q4-22	619.7	606.9	631.7
CAL22	628.8	619.3	641.3

EW SPREAD

	EW380	EW0.5%
Dec21	23.75	33.25
Jan22	21.25	27.75
Feb22	20.00	25.50
Mar22	20.00	25.00
Apr22	20.00	25.50
May22	20.00	26.00
Q1-22	20.40	26.10
Q2-22	20.08	25.92
Q3-22	21.58	27.25
Q4-22	25.08	28.75
CAL22	22.00	27.00



Contact US:

Luke Longhurst Email: lukel@freightinvestor.com Mobile: (+44) 7966 968761

Jessie Deng

Email: jessied@freightinvestor.com Mobile: (+86) 13524516743

NODIE. (100) 13324310743

Ricky Forman Email: rickyf@freightinvestor.com

Mobile: (+44) 7868 708719

Jarryd Smith

Email: jarryds@freightinvestor.com Mobile: (+65) 8798 4987 Sam Twyford Email: samt@freightinvestor.com Mobile: (+44) 7729 118643

The information provided in this communication is not intended for retail clients. It is general in nature only and does not constitute advice or an offer to sell, or the solicitation of an offer to purchase any swap or other financial instruments, nor constitute any recommendation on our part. The information has been prepared without considering your investment objectives, financial situation, or knowledge and experience. This material is not a research report and is not intended as such. FIS is not responsible for any trading decisions taken based on this communication. Trading swaps and over-the-counter derivatives, exchange-traded derivatives, and options involve substantial risk and are not suitable for all investors. You are advised to perform an independent investigation to determine whether a transaction is suitable for you. No part of this material may be copied or duplicated in any form by any means or redistributed without our prior written consent. Freight Investor Services Ltd (FIS) is authorised and regulated by the Financial Conduct Authority (FRN: 211452) and is a member of the National Futures Association ("NFA"). Freight Investor Sources PTE Ltd ("FIS PTE") is a private limited company, incorporated and registered in Singapore with company number 2006039226, and has subsidiary offices in India and Shanghai. Freight Investor Sources route limited company, incorporated and registered in Dubai with company number DMCC1225. Further information about FIS including the location of its offices can be found on our website at freightinvestorservices.com