EMISSIONS | OIL | FERROUS | FREIGHT | AGRI | METALS | ENERGY | PHYSICAL FREIGHT |

# FIS

# **Fuel Oil Daily Evening Report**

London +44 20 7090 1134 - info@freightinvestor.com | Singapore +65 6535 5189 - info@freightinvestor.asia | Shanghai +86 21 63012568

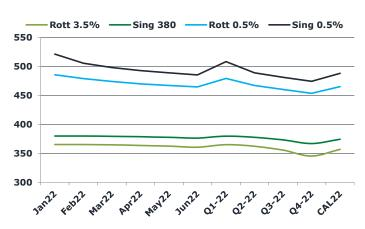
### **02 December 2021**

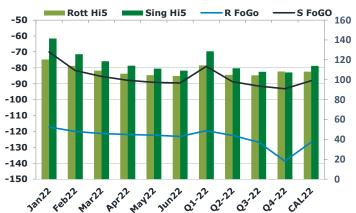
### Oil and Energy Market News

Another choppy day in the market with Brent crude oil front month futures ending the day up 1.45% at \$69.61 at 17.11 BST. Highs in the day reached \$70.70 with lows \$65.75 after OPEC+ planned to continue with the 400k barrel production increase.

## Brent

69.69	Barges 3.5 %	Sing 380cst	Rott 0.5%	Sing 0.5%	Sing Hi5
Jan22	365.20	379.95	485.65	521.40	141
Feb22	365.20	379.95	479.15	505.65	126
Mar22	364.70	379.45	473.90	498.15	119
Apr22	363.70	378.70	469.90	492.90	114
May22	362.45	377.70	467.15	488.90	111
Jun22	360.70	376.45	464.65	485.65	109
Q1-22	365.05	379.80	479.55	508.40	129
Q2-22	362.28	377.62	467.23	489.15	112
Q3-22	355.70	373.20	460.15	481.15	108
Q4-22	345.37	367.03	453.65	474.40	107
CAL22	357.10	374.41	465.15	488.28	114





#### Fuel Oil Market News

The front crack opened at -11.40 this morning and ended the day printing -11.80. The Cal 22 crack opened at -11.20 and traded around -11.10 level.

The Singapore FOGO ended the day trading at -70, with the Euro Fogo printing -117.25 on both front months, respectively.

	Rott GOFO	Sing GOFO	R FoGo	S FoGO	Rott Hi5
Jan22	237.70	211.45	-117.25	-70.00	120
Feb22	233.98	207.35	-120.03	-81.65	114
Mar22	230.47	204.13	-121.27	-85.43	109
Apr22	228.18	201.97	-121.98	-87.77	106
May22	227.07	200.29	-122.37	-89.09	105
Jun22	227.10	198.71	-123.15	-89.51	104
Q1-22	234.05	207.63	-119.55	-79.03	115
Q2-22	227.45	200.32	-122.50	-88.79	105
Q3-22	231.18	199.45	-126.73	-91.50	104
Q4-22	246.89	200.55	-138.61	-93.18	108
CAL22	234.89	201.99	-126.84	-88.13	108

EMISSIONS | OIL | FERROUS | FREIGHT | AGRI | METALS | ENERGY | PHYSICAL FREIGHT |

# FIS

# **Fuel Oil Daily Evening Report**

London +44 20 7090 1134 - info@freightinvestor.com | Singapore +65 6535 5189 - info@freightinvestor.asia | Shanghai +86 21 63012568

## **02 December 2021**

#### TIME SPREADS FUEL

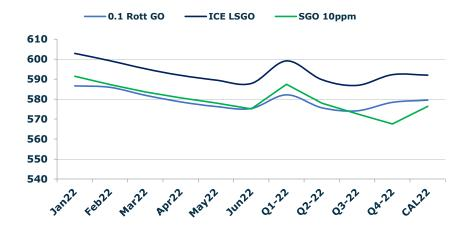
	Barges 3.5	S 380	Rott 0.5%	Sing 0.5%
Jan22/Feb22	0.00	0.00	6.50	15.75
Feb22/Mar22	0.50	0.50	5.25	7.50
Mar22/Apr22	1.00	0.75	4.00	5.25
Apr22/May22	1.25	1.00	2.75	4.00
May22/Jun22	1.75	1.25	2.50	3.25
				-
Q1-22/Q2-22	2.77	2.18	12.32	19.25
Q2-22/Q3-22	6.58	4.42	7.08	8.00
Q3-22/Q4-22	10.33	6.17	6.50	6.75
CAL22/CAL23	19.00	19.00	18.1	17.12
EW ODDEAD				

#### **GASOIL CURVES**

	Rott 0.1	SGO 10ppm	ICE GO
Jan22	586.7	591.4	602.9
Feb22	585.9	587.3	599.2
Mar22	581.9	583.6	595.2
Apr22	578.6	580.7	591.9
May22	576.3	578.0	589.5
Jun22	575.3	575.2	587.8
Q1-22	582.2	587.4	599.1
Q2-22	575.7	577.9	589.7
Q3-22	574.1	572.7	586.9
Q4-22	578.4	567.6	592.3
CAL22	579.5	576.4	592.0

#### **EW SPREAD**

	EW380	EW0.5%
Jan22	14.75	35.75
Feb22	14.75	26.50
Mar22	14.75	24.25
Apr22	15.00	23.00
May22	15.25	21.75
Jun22	15.75	21.00
Q1-22	14.75	28.85
Q2-22	15.33	21.92
Q3-22	17.50	21.00
Q4-22	21.67	20.75
CAL22	19.00	23.13



#### Contact US:

**Luke Longhurst** 

Email: lukel@freightinvestor.com Mobile: (+44) 7966 968761

#### Jessie Deng

Email: jessied@freightinvestor.com Mobile: (+86) 13524516743

#### **Ricky Forman**

Email: rickyf@freightinvestor.com Mobile: (+44) 7868 708719

#### **Jarryd Smith**

Email: jarryds@freightinvestor.com

Mobile: (+65) 8798 4987

#### Sam Twyford

Email: samt@freightinvestor.com Mobile: (+44) 7729 118643

The information provided in this communication is not intended for retail clients. It is general in nature only and does not constitute advice or an offer to sell, or the solicitation of an offer to purchase any swap or other financial instruments, nor constitute any recommendation on our part. The information has been prepared without considering your investment objectives, financial situation, or knowledge and experience. This material is not a research report and is not intended as such. FIS is not responsible for any trading decisions taken based on this communication. Trading swaps and over-the-counter derivatives, exchange-traded derivatives, and options involve substantial risk and are not suitable for all investors. You are advised to perform an independent investigation to determine whether a transaction is suitable for you. No part of this material may be copied or duplicated in any form by any means or redistributed without our prior written consent. Freight Investor Services Ltd (FIS) is authorised and regulated by the Financial Conduct Authority (FRN: 211452) and is a member of the National Futures Association ("NFA"). Freight Investor Services PTE Ltd ('FIS PTE') is a private limited company, incorporated and registered in Singapore with company number 200603922G, and has subsidiary offices in India and Shanghai. Freight Investor Solutions DMCC ('FIS DMCC') is a private limited company, incorporated and registered in Dubai with company number DMCC1225. Further information about FIS including the location of its offices can be found on our website at freightinvestorservices.com