EMISSIONS | OIL | FERROUS | FREIGHT | AGRI | METALS | ENERGY | PHYSICAL FREIGHT |

FIS

Fuel Oil Daily Evening Report

London +44 20 7090 1134 - info@freightinvestor.com | Singapore +65 6535 5189 - info@freightinvestor.asia | Shanghai +86 21 63012568

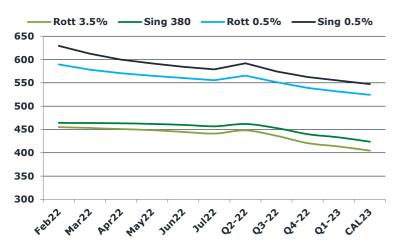
13 January 2022

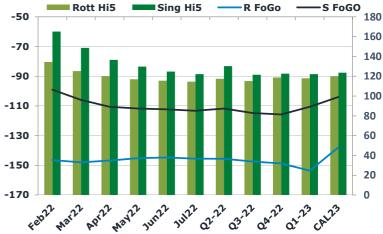
Oil and Energy Market News

Brent crude oil front month futures ended the day up 0.3% on Thursday printing \$84.92 at 1645BST. Highs in the day reached \$85.10 and lows touched \$84.04.

Brent

84.92	Barges 3.5 %	Sing 380cst	Rott 0.5%	Sing 0.5%	Sing Hi5
Feb22	455.05	464.05	589.55	629.30	165
Mar22	453.05	463.80	578.30	612.55	149
Apr22	450.80	463.30	570.80	599.80	137
May22	448.30	461.80	565.30	591.55	130
Jun22	444.80	459.80	560.30	584.55	125
Jul22	441.05	456.80	555.55	579.05	122
Q2-22	447.95	461.65	565.45	591.95	130
Q3-22	436.22	452.97	551.38	574.47	122
Q4-22	420.55	439.88	539.30	562.55	123
Q1-23	413.30	432.88	531.30	555.05	122
CAL23	404.45	423.65	524.32	547.24	124





Fuel Oil Market News

The front crack opened at -12.55 this morning with the front Barges crack ended the day printing -12.50. The Cal 22 crack was valued at -11.50.

The Singapore FOGO ended the day trading at -99.00, with the Euro Fogo printing -146.50 on both front months, respectively.

	Rott GOFO	Sing GOFO	R FoGo	S FoGO	Rott Hi5
Feb22	281.00	264.25	-146.50	-99.00	135
Mar22	273.25	254.67	-148.00	-105.92	125
Apr22	266.75	247.05	-146.75	-110.55	120
May22	262.12	241.47	-145.12	-111.72	117
Jun22	260.22	236.99	-144.72	-112.24	116
Jul22	259.97	235.52	-145.47	-113.27	115
Q2-22	263.05	242.00	-145.55	-111.70	118
Q3-22	262.55	236.27	-147.39	-114.77	115
Q4-22	267.47	238.48	-148.72	-115.81	119
Q1-23	271.59	232.69	-153.59	-110.52	118
CAL23	257.85	227.56	-137.97	-103.97	120

EMISSIONS | OIL | FERROUS | FREIGHT | AGRI | METALS | ENERGY | PHYSICAL FREIGHT |

FIS

Fuel Oil Daily Evening Report

London +44 20 7090 1134 - info@freightinvestor.com | Singapore +65 6535 5189 - info@freightinvestor.asia | Shanghai +86 21 63012568

13 January 2022

TIME SPREADS FUEL

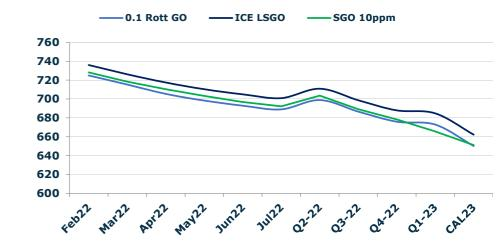
	Barges 3.5	S 380	Rott 0.5%	Sing 0.5%
Feb22/Mar22	2.00	0.25	11.25	16.75
Mar22/Apr22	2.25	0.50	7.50	12.75
Apr22/May22	2.50	1.50	5.50	8.25
May22/Jun22	3.50	2.00	5.00	7.00
Jun22/Jul22	3.75	3.00	4.75	5.50
Q2-22/Q3-22	11.73	8.68	14.07	17.48
Q3-22/Q4-22	15.67	13.08	12.08	11.92
Q4-22/Q1-23	7.25	7.00	8.00	7.50
CAL23/CAL24	19.00	15.00	29.9	28.58

GASOIL CURVES

	Rott 0.1	SGO 10ppm	ICE GO
Feb22	725.1	728.3	736.1
Mar22	715.3	718.5	726.3
Apr22	705.5	710.3	717.5
May22	698.4	703.3	710.4
Jun22	693.0	696.8	705.0
Jul22	689.0	692.3	701.0
Q2-22	699.0	703.7	711.0
Q3-22	686.8	689.2	698.8
Q4-22	676.0	678.4	688.0
Q1-23	672.9	665.6	684.9
CAL23	650.3	651.2	662.3

EW SPREAD

_	EW380	EW0.5%
Feb22	9.00	39.75
Mar22	10.75	34.25
Apr22	12.50	29.00
May22	13.50	26.25
Jun22	15.00	24.25
Jul22	15.75	23.50
Q2-22	13.70	26.50
Q3-22	16.75	23.08
Q4-22	19.33	23.25
Q1-23	19.58	23.75
CAL23	22.25	22.92



Contact US:

Luke Longhurst

Email: lukel@freightinvestor.com **Mobile:** (+44) 7966 968761

Jessie Deng

Email: jessied@freightinvestor.com

Mobile: (+86) 13524516743

Ricky Forman

Email: rickyf@freightinvestor.com Mobile: (+44) 7868 708719

Jarryd Smith

Email: jarryds@freightinvestor.com

Mobile: (+65) 8798 4987

Sam Twvford

Email: samt@freightinvestor.com Mobile: (+44) 7729 118643

The information provided in this communication is not intended for retail clients. It is general in nature only and does not constitute advice or an offer to sell, or the solicitation of an offer to purchase any swap or other financial instruments, nor constitute any recommendation on our part. The information has been prepared without considering your investment objectives, financial situation, or knowledge and experience. This material is not a research report and is not intended as such. FIS is not responsible for any trading decisions taken based on this communication. Trading swaps and over-the-counter derivatives, exchange-traded derivatives, and options involve substantial risk and are not suitable for all investors. You are advised to perform an independent investigation to determine whether a transaction is suitable for you. No part of this material may be copied or duplicated in any form by any means or redistributed without our prior written consent. Freight Investor Services Ltd (FIS) is authorised and regulated by the Financial Conduct Authority (FRN: 211452) and is a member of the National Futures Association ("NFA"). Freight Investor Services PTE Ltd ("FIS PTE") is a private limited company, incorporated and registered in Singapore with company number 200603922G, and has subsidiary offices in India and Shanghai. Freight Investor Solutions DMCC ("FIS DMCC") is a private limited company, incorporated and registered in Dubai with company number DMCC1225. Further information about FIS including