EMISSIONS | OIL | FERROUS | FREIGHT | AGRI | METALS | ENERGY | PHYSICAL FREIGHT |

FIS

Fuel Oil Daily Evening Report

London +44 20 7090 1134 - info@freightinvestor.com | Singapore +65 6535 5189 - info@freightinvestor.asia | Shanghai +86 21 63012568

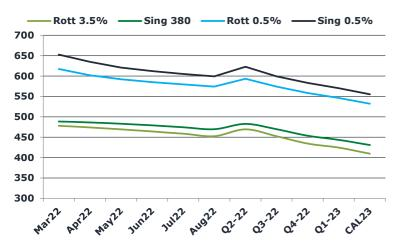
02 February 2022

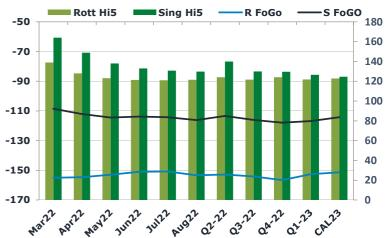
Oil and Energy Market News

Brent crude oil front month futures ended the day up 0.6% printing \$88.52 at 1630BST. Highs in the day reached \$90.52 and lows touched \$88.28.

Brent

88.52	Barges 3.5 %	Sing 380cst	Rott 0.5%	Sing 0.5%	Sing Hi5
Mar22	477.95	488.45	617.02	652.52	164
Apr22	473.95	486.20	602.02	635.02	149
May22	469.20	482.95	592.27	621.02	138
Jun22	463.95	478.95	585.27	612.02	133
Jul22	458.45	474.45	579.52	605.27	131
Aug22	452.45	469.45	574.02	599.27	130
Q2-22	469.05	482.70	593.20	622.70	140
Q3-22	452.37	469.45	574.02	599.36	130
Q4-22	434.20	453.45	558.27	583.02	130
Q1-23	424.45	443.45	546.27	570.02	127
CAL23	409.43	430.58	532.21	555.11	125





Fuel Oil Market News

The front crack opened at -11.75 this morning with the front Barges crack ended the day printing -11.85. The Cal 22 crack was valued at -11.80.

The Singapore FOGO ended the day trading at -108.50, with the Euro Fogo printing -155 on both front months, respectively.

	Rott GOFO	Sing GOFO	R FoGo	S FoGO	Rott Hi5
Mar22	294.07	272.57	-155.00	-108.50	139
Apr22	282.68	260.89	-154.60	-112.07	128
May22	275.99	252.52	-152.92	-114.45	123
Jun22	272.33	246.83	-151.01	-113.76	121
Jul22	271.93	245.08	-150.85	-114.25	121
Aug22	274.96	245.98	-153.39	-116.16	122
Q2-22	277.00	253.36	-152.85	-113.36	124
Q3-22	275.80	246.00	-154.14	-116.10	122
Q4-22	280.71	247.52	-156.64	-117.95	124
Q1-23	274.45	243.34	-152.63	-116.77	122
CAL23	274.10	238.73	-151.32	-114.20	123

EMISSIONS | OIL | FERROUS | FREIGHT | AGRI | METALS | ENERGY | PHYSICAL FREIGHT |

FIS

Fuel Oil Daily Evening Report

London +44 20 7090 1134 - info@freightinvestor.com | Singapore +65 6535 5189 - info@freightinvestor.asia | Shanghai +86 21 63012568

02 February 2022

TIME SPREADS FUEL

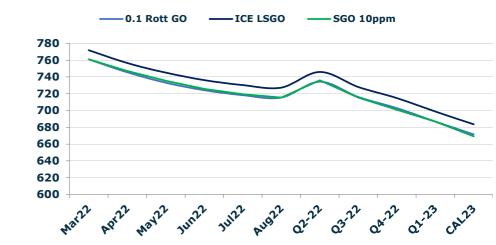
	Barges 3.5	S 380	Rott 0.5%	Sing 0.5%
Mar22/Apr22	4.00	2.25	15.00	17.50
Apr22/May22	4.75	3.25	9.75	14.00
May22/Jun22	5.25	4.00	7.00	9.00
Jun22/Jul22	5.50	4.50	5.75	6.75
Jul22/Aug22	6.00	5.00	5.50	6.00
Q2-22/Q3-22	16.68	13.25	19.18	23.34
Q3-22/Q4-22	18.17	16.00	15.75	16.33
Q4-22/Q1-23	9.75	10.00	12.00	13.00
CAL23/CAL24	25.25	23.00	33.0	28.53

GASOIL CURVES

	Rott 0.1	SGO 10ppm	ICE GO
Mar22	761.0	761.0	772.0
Apr22	745.6	747.1	756.6
May22	733.2	735.5	745.2
Jun22	724.3	725.8	736.3
Jul22	718.4	719.5	730.4
Aug22	715.4	715.4	727.4
Q2-22	734.4	736.1	746.1
Q3-22	716.2	715.5	728.2
Q4-22	702.9	701.0	714.9
Q1-23	686.9	686.8	698.9
CAL23	671.5	669.3	683.5

EW SPREAD

_	EW380	EW0.5%
Mar22	10.50	35.50
Apr22	12.25	33.00
May22	13.75	28.75
Jun22	15.00	26.75
Jul22	16.00	25.75
Aug22	17.00	25.25
Q2-22	13.65	29.50
Q3-22	17.08	25.33
Q4-22	19.25	24.75
Q1-23	19.00	23.75
CAL23	20.00	22.90



Contact US:

Luke Longhurst

Email: lukel@freightinvestor.com **Mobile:** (+44) 7966 968761

Jessie Deng

Email: jessied@freightinvestor.com Mobile: (+86) 13524516743 **Ricky Forman**

Email: rickyf@freightinvestor.com

Mobile: (+44) 7868 708719

Jarryd Smith

Email: jarryds@freightinvestor.com

Mobile: (+65) 8798 4987

Sam Twyford

Email: samt@freightinvestor.com

Mobile: (+44) 7729 118643

The information provided in this communication is not intended for retail clients. It is general in nature only and does not constitute advice or an offer to sell, or the solicitation of an offer to purchase any swap or other financial instruments, nor constitute any recommendation on our part. The information has been prepared without considering your investment objectives, financial situation, or knowledge and experience. This material is not a research report and is not intended as such. FIS is not responsible for any trading decisions taken based on this communication. Trading swaps and over-the-counter derivatives, exchange-traded derivatives, and options involve substantial risk and are not suitable for all investors. You are advised to perform an independent investigation to determine whether a transaction is suitable for you. No part of this material may be copied or duplicated in any form by any means or redistributed without our prior written consent. Freight Investor Services Ltd (FIS) is authorised and regulated by the Financial Conduct Authority (FRN: 211452) and is a member of the National Futures Association ("NFA"). Freight Investor Services PTE Ltd ('FIS PTE') is a private limited company, incorporated and registered in Singapore with company number 200603922G, and has subsidiary offices in India and Shanghai. Freight Investor Solutions DMCC ('FIS DMCC') is a private limited company, incorporated and registered in Dubai with company number DMCC1225. Further information about FIS including