Solution Fuel Oil Daily Evening Report

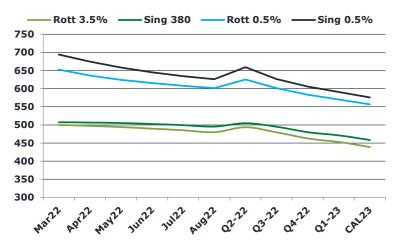
London +44 20 7090 1134 - info@freightinvestor.com | Singapore +65 6535 5189 - info@freightinvestor.asia | Shanghai +86 21 63012568

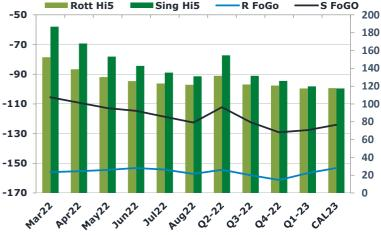
10 February 2022

Oil and Energy Market News

Brent crude oil front month futures ended the day up 1.5% printing \$92.90 at 1630BST. Highs in the day reached \$93.00 and lows touched \$90.88.

Brent					
92.90	Barges 3.5 %	Sing 380cst	Rott 0.5%	Sing 0.5%	Sing Hi5
Mar22	499.70	507.20	652.21	693.96	187
Apr22	497.20	506.45	636.21	674.46	168
May22	493.95	504.95	624.21	658.21	153
Jun22	489.70	502.45	615.46	645.21	143
Jul22	484.95	499.20	607.96	634.46	135
Aug22	479.70	495.20	601.21	626.21	131
Q2-22	493.60	504.60	625.30	659.30	155
Q3-22	479.53	494.87	601.38	626.55	132
Q4-22	462.37	479.87	583.05	605.71	126
Q1-23	452.62	471.03	569.96	590.71	120
CAL23	438.78	458.20	556.48	575.55	117





Fuel Oil Market News

The front crack opened at -12.80 this morning with the front Barges crack ended the day printing -12.70. The Cal 22 crack was valued at -11.80.

The Singapore FOGO ended the day trading at -105.50, with the Euro Fogo printing -156.5 on both front months, respectively.

	Rott GOFO	Sing GOFO	R FoGo	S FoGO	Rott Hi5
Mar22	308.51	292.26	-156.00	-105.50	153
Apr22	294.30	277.14	-155.29	-109.13	139
May22	284.72	266.05	-154.46	-112.79	130
Jun22	278.94	257.38	-153.17	-114.62	126
Jul22	277.22	253.92	-154.20	-118.66	123
Aug22	278.68	253.53	-157.17	-122.52	122
Q2-22	286.00	266.85	-154.30	-112.15	132
Q3-22	279.85	253.96	-158.00	-122.28	122
Q4-22	282.02	255.03	-161.34	-129.18	121
Q1-23	273.92	247.27	-156.58	-127.59	117
CAL23	270.90	241.35	-153.20	-124.00	118

EMISSIONS | OIL | FERROUS | FREIGHT | AGRI | METALS | ENERGY | PHYSICAL FREIGHT |

FIS Fuel Oil Daily Evening Report

London +44 20 7090 1134 - info@freightinvestor.com | Singapore +65 6535 5189 - info@freightinvestor.asia | Shanghai +86 21 63012568

10 February 2022

TIME SPREADS FUEL

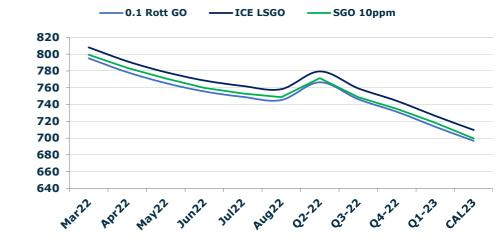
	Barges 3.5	S 380	Rott 0.5%	Sing 0.5%
Mar22/Apr22	2.50	0.75	16.00	19.50
Apr22/May22	3.25	1.50	12.00	16.25
May22/Jun22	4.25	2.50	8.75	13.00
Jun22/Jul22	4.75	3.25	7.50	10.75
Jul22/Aug22	5.25	4.00	6.75	8.25
Q2-22/Q3-22	14.07	9.73	23.92	32.75
Q3-22/Q4-22	17.17	15.00	18.33	20.83
Q4-22/Q1-23	9.75	8.83	13.08	15.00
CAL23/CAL24	24.75	22.00	32.4	16.35

GASOIL CURVES

	Rott 0.1	SGO 10ppm	ICE GO
Mar22	795.2	799.5	808.2
Apr22	778.5	783.6	791.5
May22	765.7	771.0	778.7
Jun22	755.6	759.8	768.6
Jul22	749.2	753.1	762.2
Aug22	745.4	748.7	758.4
Q2-22	766.6	771.4	779.6
Q3-22	746.4	748.8	759.4
Q4-22	731.4	734.9	744.4
Q1-23	713.5	718.3	726.5
CAL23	696.7	699.5	709.7

EW SPREAD

_	EW380	EW0.5%
Mar22	7.50	41.75
Apr22	9.25	38.25
May22	11.00	34.00
Jun22	12.75	29.75
Jul22	14.25	26.50
Aug22	15.50	25.00
Q2-22	11.00	34.00
Q3-22	15.33	25.17
Q4-22	17.50	22.67
Q1-23	18.42	20.75
CAL23	20.00	19.06



Contact US:

Luke Longhurst Email: lukel@freightinvestor.com Mobile: (+44) 7966 968761

Jessie Deng

Email: jessied@freightinvestor.com Mobile: (+86) 13524516743

Ricky Forman Email: rickyf@freightinvestor.com Mobile: (+44) 7868 708719

Jarryd Smith

Email: jarryds@freightinvestor.com Mobile: (+65) 8798 4987 Sam Twyford Email: samt@freightinvestor.com Mobile: (+44) 7729 118643

The information provided in this communication is not intended for retail clients. It is general in nature only and does not constitute advice or an offer to sell, or the solicitation of an offer to purchase any swap or other financial instruments, nor constitute any recommendation on our part. The information has been prepared without considering your investment objectives, financial situation, or knowledge and experience. This material is not a research report and is not intended as such. FIS is not responsible for any trading decisions taken based on this communication. Trading swaps and over-the-counter derivatives, exchange-traded derivatives, and options involve substantial risk and are not suitable for all investors. You are advised to perform an independent investigation to determine whether a transaction is suitable for you. No part of this material may be copied or duplicated in any form by any means or redistributed without our prior written consent. Freight Investor Services Ltd (FIS) is authorised and regulated by the Financial Conduct Authority (FRN: 211452) and is a member of the National Futures Association ("NFA"). Freight Investor Services PTE Ltd ('FIS PTE') is a private limited company, incorporated and registered in Singapore with company number 200603922G, and has subsidiary offices in India and Shanghai. Freight Investor Solutions DMCC ('FIS DMCC') is a private limited company, incorporated and registered and registered in Dubai with company number DMCC1225. Further information about FIS including