EMISSIONS | OIL | FERROUS | FREIGHT | AGRI | METALS | ENERGY | PHYSICAL FREIGHT |

${f F}{f I}{f S}$ Fuel Oil Daily Morning Report

London +44 20 7090 1134 - info@freightinvestor.com | Singapore +65 6535 5189 - info@freightinvestor.asia | Shanghai +86 21 63012568

03 March 2022

Oil and Energy Market News

ICE Brent settled almost 8% higher yesterday and is trading \$119.45 at the time of writting.

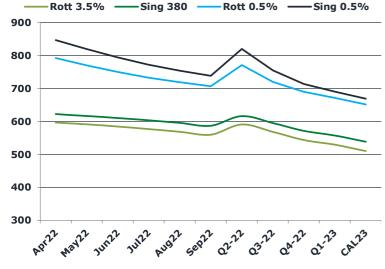
OPEC+ came to a quick decision at its meeting yesterday with the group agreeing to stick to its plan of increasing output by 400Mbbls/d in April. According to reports, the topic of Russia was avoided. However, whilst members believe that the current price environment reflects geopolitical risks, it is becoming clearer that the Russia-Ukraine conflict is having an impact on the demand for Russian oil.

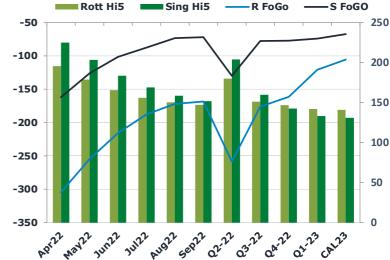
Buyers are increasingly reluctant to commit to Russian oil given sanctions risk.

WTI also at highs not seen since 2008

Brent

119.33	Barges 3.5 %	Sing 380cst	Rott 0.5%	Sing 0.5%	Sing Hi5
Apr22	596.80	622.05	792.40	847.00	225
May22	591.30	616.55	770.15	820.00	203
Jun22	584.55	610.55	750.15	794.25	184
Jul22	577.05	603.55	733.15	772.50	169
Aug22	568.80	595.55	719.15	754.00	158
Sep22	560.05	587.05	707.15	738.75	152
Q2-22	590.90	616.40	770.90	820.40	204
Q3-22	568.63	595.38	719.82	755.08	160
Q4-22	543.63	571.30	690.32	713.92	143
Q1-23	529.47	557.30	671.48	690.58	133
CAL23	510.38	538.34	651.50	669.23	131





Fuel Oil Market News Oil Market Round Up (Bloomberg)

- * Mayhem Reigns in Oil Markets as Traders Avoid Russian Supply
- * Exxon Deplores Ukraine Attack, Begins Russia Exit, CEO Says
- * Top U.S. Buyer of Russian Oil Among Refiners Halting Imports
- * U.S. Imports of Russian Crude Fell to Zero Last Week
- * Trafigura Reviewing Stake in Russia Vostok Oil Project

	Rott GOFO	Sing GOFO	R FoGo	S FoGO	Rott Hi5
Apr22	500.12	386.87	-304.50	-162.00	196
May22	433.53	329.79	-254.75	-126.25	179
Jun22	381.02	285.50	-215.50	-101.75	166
Jul22	343.54	256.74	-187.50	-87.75	156
Aug22	322.37	231.96	-172.00	-73.50	150
Sep22	315.38	224.07	-168.25	-72.25	147
Q2-22	438.20	334.22	-258.25	-130.25	180
Q3-22	327.10	237.59	-176.00	-78.00	151
Q4-22	308.22	219.95	-161.50	-77.25	147
Q1-23	262.90	207.63	-121.00	-74.25	142
CAL23	246.50	198.51	-105.50	-67.50	141
	•	•			

FIS

Fuel Oil Daily Morning Report

London +44 20 7090 1134 - info@freightinvestor.com | Singapore +65 6535 5189 - info@freightinvestor.asia | Shanghai +86 21 63012568

03 March 2022

TIME SPREADS FUEL

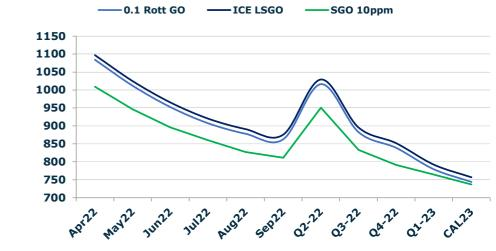
	Barges 3.5	S 380	Rott 0.5%	Sing 0.5%
Apr22/May22	5.50	5.50	22.25	27.00
May22/Jun22	6.75	6.00	20.00	25.75
Jun22/Jul22	7.50	7.00	17.00	21.75
Jul22/Aug22	8.25	8.00	14.00	18.50
Aug22/Sep22	8.75	8.50	12.00	15.25
Q2-22/Q3-22	22.27	21.02	51.08	65.32
Q3-22/Q4-22	25.00	24.08	29.50	41.17
Q4-22/Q1-23	14.17	14.00	18.83	23.33
CAL23/CAL24	27.75	34.00	48.9	44.89

GASOIL CURVES

	Rott 0.1	SGO 10ppm	ICE GO
Apr22	1083.9	1008.9	1096.9
May22	1011.8	946.3	1024.8
Jun22	952.6	896.0	965.6
Jul22	907.6	860.3	920.6
Aug22	878.2	827.5	891.2
Sep22	862.4	811.1	875.4
Q2-22	1016.1	950.6	1029.1
Q3-22	882.7	833.0	895.7
Q4-22	838.9	791.3	851.9
Q1-23	779.4	764.9	792.4
CAL23	743.9	736.8	756.9

EW SPREAD

	EW380	EW0.5%
Apr22	25.25	54.60
May22	25.25	49.85
Jun22	26.00	44.10
Jul22	26.50	39.35
Aug22	26.75	34.85
Sep22	27.00	31.60
Q2-22	25.50	49.50
Q3-22	26.75	35.27
Q4-22	27.67	23.60
Q1-23	27.83	19.10
CAL23	24.00	17.73



Contact US:

Luke Longhurst

Email: lukel@freightinvestor.com Mobile: (+44) 7966 968761

Jessie Deng

Email: jessied@freightinvestor.com Mobile: (+86) 13524516743

Ricky Forman

Email: rickyf@freightinvestor.com **Mobile:** (+44) 7868 708719

Jarryd Smith

Email: jarryds@freightinvestor.com

Mobile: (+65) 8798 4987

Sam Twyford

Email: samt@freightinvestor.com Mobile: (+44) 7729 118643

The information provided in this communication is not intended for retail clients. It is general in nature only and does not constitute advice or an offer to sell, or the solicitation of an offer to purchase any swap or other financial instruments, nor constitute any recommendation on our part. The information has been prepared without considering your investment objectives, financial situation, or knowledge and experience. This material is not a research report and is not intended as such. FIS is not responsible for any trading decisions taken based on this communication. Trading swaps and over-the-counter derivatives, exchange-traded derivatives, and options involve substantial risk and are not suitable for all investors. You are advised to perform an independent investigation to determine whether a transaction is suitable for you. No part of this material may be copied or duplicated in any form by any means or redistributed without our prior written consent. Freight Investor Services Ltd (FIS) is authorised and regulated by the Financial Conduct Authority (FRN: 211452) and is a member of the National Futures Association ("NFA"). Freight Investor Services PTE Ltd ("FIS PTE") is a private limited company, incorporated and registered in Singapore with company number 200603922G, and has subsidiary offices in India and Shanghai. Freight Investor

