# **S** Fuel Oil Daily Evening Report

London +44 20 7090 1134 - info@freightinvestor.com | Singapore +65 6535 5189 - info@freightinvestor.asia | Shanghai +86 21 63012568

#### Oil and Energy Market News

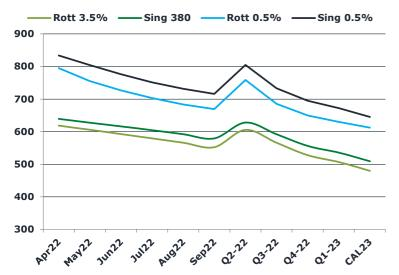
Brent crude oil front month futures ended the day down 7% printing \$113.38 at 1630GMT. Highs in the day reached \$119.90 and lows touched \$111.10.

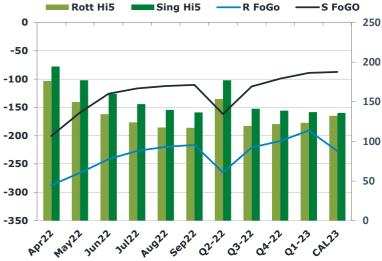
The fear of lockdowns over the COVID-19 virus plagued the market throughout the day today as China announced the lockdown due to the zero-policy.

OPEC meet on thursday to discuss the next stage for production quotas with the wider view assumed to be unchanged, but as per usual, we are expecting the ever present volaitility before during and after.

Have a good evening.

Brent					
113.38	Barges 3.5 %	Sing 380cst	Rott 0.5%	Sing 0.5%	Sing Hi5
Apr22	618.60	639.35	794.80	833.85	195
May22	605.60	627.35	755.30	804.35	177
Jun22	592.50	616.35	726.80	776.35	160
Jul22	579.25	604.35	703.30	751.35	147
Aug22	566.00	592.10	683.55	731.85	140
Sep22	552.50	579.35	669.55	715.85	137
Q2-22	605.55	627.70	758.95	804.85	177
Q3-22	565.92	591.93	685.47	733.02	141
Q4-22	527.75	556.02	649.55	694.85	139
Q1-23	506.58	535.52	630.05	672.35	137
CAL23	479.77	509.16	612.05	645.14	136





uel	Oil	Market	News
-----	-----	--------	------

The Barges crack opened at -12.25 this morning and ended the day printing -12.90. The Cal 23 crack was valued at 10.50.

The Singapore 0.5% crack ended the day trading at 21, with the Rott 0.5% crack printing 14.85 on both front months, respectively.

	Rott GOFO	Sing GOFO	R FoGo	S FoGO	Rott Hi5
Apr22	463.76	395.01	-287.50	-200.50	176
May22	415.19	336.24	-265.50	-159.25	150
Jun22	375.63	285.78	-241.25	-125.75	134
Jul22	350.69	263.51	-226.75	-116.50	124
Aug22	336.97	251.92	-219.50	-112.25	118
Sep22	333.29	246.79	-216.25	-110.25	117
Q2-22	418.20	338.94	-264.75	-161.75	153
Q3-22	340.32	254.07	-220.75	-113.00	120
Q4-22	331.31	238.08	-209.50	-99.25	122
Q1-23	314.52	225.93	-191.00	-89.00	123
CAL23	359.16	223.49	-227.00	-87.50	132

### 28 March 2022

EMISSIONS | OIL | FERROUS | FREIGHT | AGRI | METALS | ENERGY | PHYSICAL FREIGHT |

## **FIS** Fuel Oil Daily Everning Report

London +44 20 7090 1134 - info@freightinvestor.com | Singapore +65 6535 5189 - info@freightinvestor.asia | Shanghai +86 21 63012568

### 28 March 2022

#### TIME SPREADS FUEL

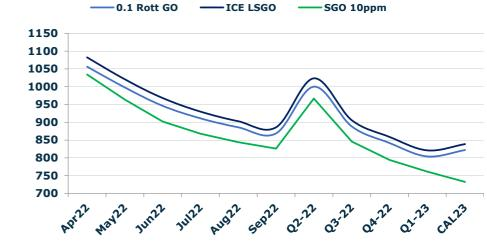
	Barges 3.5	S 380	Rott 0.5%	Sing 0.5%
Apr22/May22	13.00	12.00	39.50	29.50
May22/Jun22	13.10	11.00	28.50	28.00
Jun22/Jul22	13.25	12.00	23.50	25.00
Jul22/Aug22	13.25	12.25	19.75	19.50
Aug22/Sep22	13.50	12.75	14.00	16.00
Q2-22/Q3-22	39.63	35.77	73.48	71.83
Q3-22/Q4-22	38.17	35.92	35.92	38.17
Q4-22/Q1-23	21.17	20.50	19.50	22.50
CAL23/CAL24	38.00	36.75	50.3	27.73

#### **GASOIL CURVES**

	Rott 0.1	SGO 10ppm	ICE GO
Apr22	1056.4	1034.4	1082.4
May22	997.8	963.6	1020.8
Jun22	946.1	902.1	968.1
Jul22	910.9	867.9	929.9
Aug22	886.0	844.0	903.0
Sep22	868.8	826.1	885.8
Q2-22	1000.1	966.6	1023.8
Q3-22	888.6	846.0	906.2
Q4-22	842.1	794.1	859.1
Q1-23	804.1	761.4	821.1
CAL23	821.9	732.7	838.9
	-		

#### **EW SPREAD**

	EW380	EW0.5%
Apr22	20.75	39.05
May22	21.75	49.05
Jun22	23.85	49.55
Jul22	25.10	48.05
Aug22	26.10	48.30
Sep22	26.85	46.30
Q2-22	22.15	45.90
Q3-22	26.02	47.55
Q4-22	28.27	45.30
Q1-23	28.93	42.30
CAL23	24.50	33.09



#### **Contact US:**

Luke Longhurst

Email: lukel@freightinvestor.com Mobile: (+44) 7966 968761

#### Jessie Deng

Email: jessied@freightinvestor.com Mobile: (+86) 13524516743 Ricky Forman Email: rickyf@freightinvestor.com Mobile: (+44) 7868 708719

#### **Jarryd Smith**

Email: jarryds@freightinvestor.com Mobile: (+65) 8798 4987 Sam Twyford Email: samt@freightinvestor.com Mobile: (+44) 7729 118643

The information provided in this communication is not intended for retail clients. It is general in nature only and does not constitute advice or an offer to sell, or the solicitation of an offer to purchase any swap or other financial instruments, nor constitute any recommendation on our part. The information has been prepared without considering your investment objectives, financial situation, or knowledge and experience. This material is not a research report and is not intended as such. FIS is not responsible for any trading decisions taken based on this communication. Trading swaps and over-the-counter derivatives, exchange-traded derivatives, and options involve substantial risk and are not suitable for all investors. You are advised to perform an independent investigation to determine whether a transaction is suitable for you. No part of this material may be copied or duplicated in any form by any means or redistributed without our prior written consent. Freight Investor Services Ltd (FIS) is authorised and regulated by the Financial Conduct Authority (FRN: 211452) and is a member of the National Futures Association ("NFA"). Freight Investor Services PTE Ltd ('FIS PTE') is a private limited company, incorporated and registered in Singapore with company number 200603922G, and has subsidiary offices in India and Shanghai. Freight Investor Solutions DMCC ('FIS DMCC') is a private limited company, incorporated and registered in Dubai with company number DMCC1225. Further information about FIS including the location of its offices can be found on our website at freightinvestorservices.com