EMISSIONS | OIL | FERROUS | FREIGHT | AGRI | METALS | ENERGY | PHYSICAL FREIGHT |

FIS

Fuel Oil Daily Evening Report

London +44 20 7090 1134 - info@freightinvestor.com | Singapore +65 6535 5189 - info@freightinvestor.asia | Shanghai +86 21 63012568

06 April 2022

Oil and Energy Market News

Brent crude oil front month futures ended the day down 0.2% printing \$104.34 at 1630 BST. Highs in the day reached \$108.67 and lows touched \$103.60.

EIA week ending 4/1

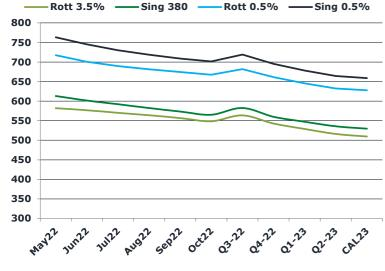
Crude oil: +2.4MSPR: -3.7M

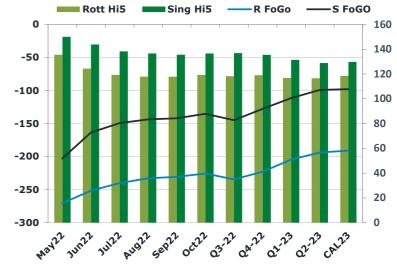
Cushing: +1.7M Gasoline: -2.0M Distillates: +0.8M Refiner utilz: 92.5%

Impld mogas demand: 8.56Mbpd Domestic prod: 11.8MMbpd

Brent

104.34	Barges 3.5 %	Sing 380cst	Rott 0.5%	Sing 0.5%	Sing Hi5
May22	581.95	613.20	717.50	763.25	150
Jun22	576.45	601.45	700.75	745.25	144
Jul22	570.20	591.95	689.50	730.25	138
Aug22	563.70	582.20	681.50	718.75	137
Sep22	556.70	573.20	674.50	708.75	136
Oct22	548.45	565.20	667.75	701.75	137
Q3-22	563.55	582.45	681.85	719.25	137
Q4-22	542.53	559.95	661.58	695.33	135
Q1-23	528.70	546.95	645.50	678.33	131
Q2-23	515.95	535.45	632.58	664.33	129
CAL23	509.28	529.28	627.75	658.98	130





Fuel Oil Market News

The Barges crack opened at -11.00 this morning and ended the day printing -11.60. The Cal 23 crack was valued at 10.50.

The Singapore 0.5% crack ended the day trading at 17.00, with the Rott 0.5% crack printing 9.80 on both front months, respectively

	Rott GOFO	Sing GOFO	R FoGo	S FoGO	Rott Hi5
May22	406.22	352.97	-270.75	-203.00	136
Jun22	375.85	307.36	-251.50	-163.50	124
Jul22	359.25	287.43	-240.00	-149.25	119
Aug22	350.53	280.42	-232.75	-143.75	118
Sep22	348.43	277.50	-230.75	-142.00	118
Oct22	344.92	271.71	-225.50	-135.25	119
Q3-22	352.70	281.75	-234.50	-145.00	118
Q4-22	342.02	263.18	-223.00	-127.75	119
Q1-23	321.19	242.78	-204.50	-111.50	117
Q2-23	310.45	227.96	-193.75	-99.00	117
CAL23	309.44	227.67	-191.00	-98.00	118

EMISSIONS | OIL | FERROUS | FREIGHT | AGRI | METALS | ENERGY | PHYSICAL FREIGHT |

FIS

Fuel Oil Daily Evening Report

London +44 20 7090 1134 - info@freightinvestor.com | Singapore +65 6535 5189 - info@freightinvestor.asia | Shanghai +86 21 63012568

06 April 2022

TIME SPREADS FUEL

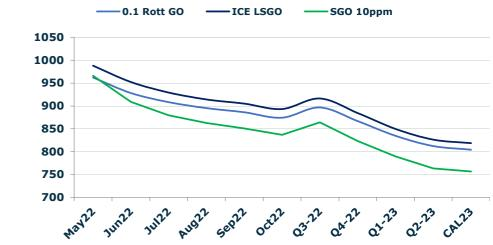
	Barges 3.5	S 380	Rott 0.5%	Sing 0.5%
May22/Jun22	5.50	11.75	16.75	18.00
Jun22/Jul22	6.25	9.50	11.25	15.00
Jul22/Aug22	6.50	9.75	8.00	11.50
Aug22/Sep22	7.00	9.00	7.00	10.00
Sep22/Oct22	8.25	8.00	6.75	7.00
Q3-22/Q4-22	21.02	22.50	20.27	23.92
Q4-22/Q1-23	13.83	13.00	16.08	17.00
Q1-23/Q2-23	12.75	11.50	12.92	14.00
CAL23/CAL24	35.00	26.00	33.5	10.70

GASOIL CURVES

-			
	Rott 0.1	SGO 10ppm	ICE GO
May22	962.2	966.2	988.2
Jun22	928.3	908.8	952.3
Jul22	908.5	879.4	929.5
Aug22	895.2	862.6	914.2
Sep22	886.1	850.7	905.1
Oct22	874.4	836.9	893.4
Q3-22	896.6	864.2	916.3
Q4-22	866.9	823.1	884.6
Q1-23	834.9	789.7	849.9
Q2-23	812.4	763.4	826.4
CAL23	804.5	756.9	818.7

EW SPREAD

	EW380	EW0.5%
May22	31.25	45.75
Jun22	25.00	44.50
Jul22	21.75	40.75
Aug22	18.50	37.25
Sep22	16.50	34.25
Oct22	16.75	34.00
Q3-22	18.90	37.40
Q4-22	17.42	33.75
Q1-23	18.25	32.83
Q2-23	19.50	31.75
CAL23	21.75	31.23



Contact US:

Luke Longhurst

Email: lukel@freightinvestor.com **Mobile:** (+44) 7966 968761

Jessie Deng

Email: jessied@freightinvestor.com Mobile: (+86) 13524516743 **Ricky Forman**

Email: rickyf@freightinvestor.com **Mobile:** (+44) 7868 708719

Jarryd Smith

Email: jarryds@freightinvestor.com

Mobile: (+65) 8798 4987

Sam Twyford

Email: samt@freightinvestor.com

Mobile: (+44) 7729 118643

The information provided in this communication is not intended for retail clients. It is general in nature only and does not constitute advice or an offer to sell, or the solicitation of an offer to purchase any swap or other financial instruments, nor constitute any recommendation on our part. The information has been prepared without considering your investment objectives, financial situation, or knowledge and experience. This material is not a research report and is not intended as such. FIS is not responsible for any trading decisions taken based on this communication. Trading swaps and over-the-counter derivatives, exchange-traded derivatives, and options involve substantial risk and are not suitable for all investors. You are advised to perform an independent investigation to determine whether a transaction is suitable for you. No part of this material may be copied or duplicated in any form by any means or redistributed without our prior written consent. Freight Investor Services Ltd (FIS) is authorised and regulated by the Financial Conduct Authority (FRN: 211452) and is a member of the National Futures Association ("NFA"). Freight Investor Services PTE Ltd ('FIS PTE') is a private limited company, incorporated and registered in Singapore with company number 200603922G, and has subsidiary offices in India and Shanghai. Freight Investor Solutions DMCC ('FIS DMCC') is a private limited company, incorporated and registered in Dubai with company number DMCC1225. Further information about FIS including the location of its offices can be found on our website at freightinvestorservices.com