SIS Fuel Oil Daily Evening Report

London +44 20 7090 1134 - info@freightinvestor.com | Singapore +65 6535 5189 - info@freightinvestor.asia | Shanghai +86 21 63012568

07 April 2022

Brent

Oil and Energy Market News

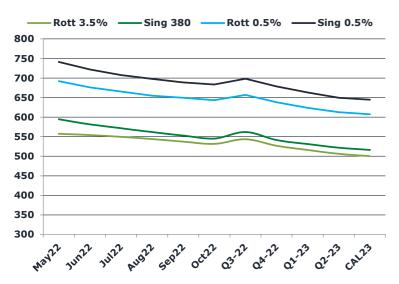
Brent crude oil front month futures ended the day down 1.5% printing \$99.41 at 1630 BST. Highs in the day reached \$103.59 and lows touched \$98.61.

Headlines in the morning triggered the inital sell off in the morning:

JAPAN TO RELEASE 15 MILLION BARRELS OF OIL AS PART OF SECOND ROUND OF #EA-LED COORDINATED RELEASE -KYODO

With the day ending below \$100 for the first time since 17th March.

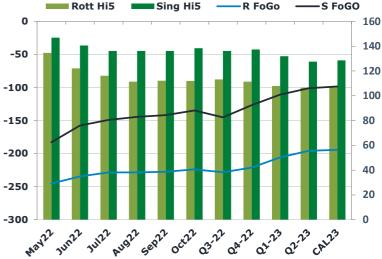
99.41	Barges 3.5 %	Sing 380cst	Rott 0.5%	Sing 0.5%	Sing Hi5
May22	557.20	594.45	691.85	741.35	147
Jun22	554.20	581.45	676.35	722.10	141
Jul22	549.45	571.45	665.60	707.60	136
Aug22	543.70	561.70	655.10	697.85	136
Sep22	537.45	552.70	649.60	688.85	136
Oct22	531.45	545.20	643.35	683.60	138
Q3-22	543.55	561.95	656.75	698.10	136
Q4-22	526.78	541.28	638.18	678.68	137
Q1-23	515.95	530.95	623.85	662.93	132
Q2-23	505.95	521.87	612.60	649.43	128
CAL23	499.95	516.10	607.20	644.70	129



Fuel Oil Market News

The Barges crack opened at -11.60 this morning and ended the day printing -11.10. The Cal 23 crack was valued at 10.50.

The Singapore 0.5% crack ended the day trading at 17.8, with the Rott 0.5% crack printing 10.10 on both front months, respectively.



	Rott GOFO	Sing GOFO	R FoGo	S FoGO	Rott Hi5
May22	380.21	329.96	-245.50	-183.00	135
Jun22	356.76	298.26	-234.50	-157.50	122
Jul22	344.69	285.16	-228.50	-149.00	116
Aug22	340.02	280.76	-228.50	-144.50	111
Sep22	339.63	277.91	-227.50	-141.75	112
Oct22	335.56	273.12	-223.75	-134.75	112
Q3-22	341.45	281.39	-228.25	-145.25	113
Q4-22	332.61	264.07	-221.25	-126.75	111
Q1-23	313.56	242.67	-205.75	-110.75	108
Q2-23	302.38	228.54	-195.75	-101.00	107
CAL23	301.76	227.07	-194.50	-98.50	107

EMISSIONS | OIL | FERROUS | FREIGHT | AGRI | METALS | ENERGY | PHYSICAL FREIGHT |

FIS Fuel Oil Daily Evening Report

London +44 20 7090 1134 - info@freightinvestor.com | Singapore +65 6535 5189 - info@freightinvestor.asia | Shanghai +86 21 63012568

07 April 2022

TIME SPREADS FUEL

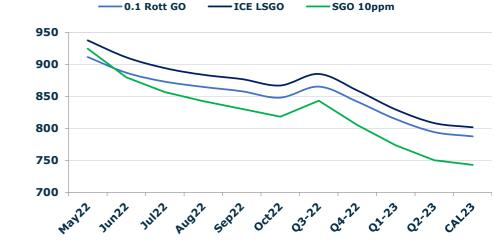
	Barges 3.5	S 380	Rott 0.5%	Sing 0.5%
May22/Jun22	3.00	13.00	15.50	19.25
Jun22/Jul22	4.75	10.00	10.75	14.50
Jul22/Aug22	5.75	9.75	10.50	9.75
Aug22/Sep22	6.25	9.00	5.50	9.00
Sep22/Oct22	6.00	7.50	6.25	5.25
Q3-22/Q4-22	16.77	20.67	18.57	19.42
Q4-22/Q1-23	10.83	10.33	14.33	15.75
Q1-23/Q2-23	10.00	9.08	11.25	13.50
CAL23/CAL24	26.25	22.75	13.5	6.36

GASOIL CURVES

	Rott 0.1	SGO 10ppm	ICE GO
May22	911.4	924.4	937.4
Jun22	887.0	879.7	911.0
Jul22	873.1	856.6	894.1
Aug22	864.7	842.5	883.7
Sep22	858.1	830.6	877.1
Oct22	848.0	818.3	867.0
Q3-22	865.3	843.3	885.0
Q4-22	841.7	805.4	859.4
Q1-23	814.5	773.6	829.5
Q2-23	794.3	750.4	808.3
CAL23	787.5	743.2	801.7

EW SPREAD

	EW380	EW0.5%
May22	37.25	49.50
Jun22	27.25	45.75
Jul22	22.00	42.00
Aug22	18.00	42.75
Sep22	15.25	39.25
Oct22	13.75	40.25
Q3-22	18.40	41.35
Q4-22	14.50	40.50
Q1-23	15.00	39.08
Q2-23	15.92	36.83
CAL23	18.50	37.50



Contact US:

Luke Longhurst

Email: lukel@freightinvestor.com Mobile: (+44) 7966 968761

Jessie Deng

Email: jessied@freightinvestor.com Mobile: (+86) 13524516743 Ricky Forman Email: rickyf@freightinvestor.com Mobile: (+44) 7868 708719

Jarryd Smith

Email: jarryds@freightinvestor.com Mobile: (+65) 8798 4987 Sam Twyford Email: samt@freightinvestor.com Mobile: (+44) 7729 118643

The information provided in this communication is not intended for retail clients. It is general in nature only and does not constitute advice or an offer to sell, or the solicitation of an offer to purchase any swap or other financial instruments, nor constitute any recommendation on our part. The information has been prepared without considering your investment objectives, financial situation, or knowledge and experience. This material is not a research report and is not intended as such. FIS is not responsible for any trading decisions taken based on this communication. Trading swaps and over-the-counter derivatives, exchange-traded derivatives, and options involve substantial risk and are not suitable for all investors. You are advised to perform an independent investigation to determine whether a transaction is suitable for you. No part of this material may be copied or duplicated in any form by any means or redistributed without our prior written consent. Freight Investor Services Ltd (FIS) is authorised and regulated by the Financial Conduct Authority (FRN: 211452) and is a member of the National Futures Association ("NFA"). Freight Investor Services PTE Ltd ('FIS PTE') is a private limited company, incorporated and registered in Singapore with company number 200603922G, and has subsidiary offices in India and Shanghai. Freight Investor Solutions DMCC ('FIS DMCC') is a private limited company, incorporated and registered in Dubai with company number DMCC1225. Further information about FIS including the location of its offices can be found on our website at freightinvestorservices.com