EMISSIONS | OIL | FERROUS | FREIGHT | AGRI | METALS | ENERGY | PHYSICAL FREIGHT |

FIS

Fuel Oil Daily Morning Report

London +44 20 7090 1134 - info@freightinvestor.com | Singapore +65 6535 5189 - info@freightinvestor.asia | Shanghai +86 21 63012568

22 April 2022

Oil and Energy Market News

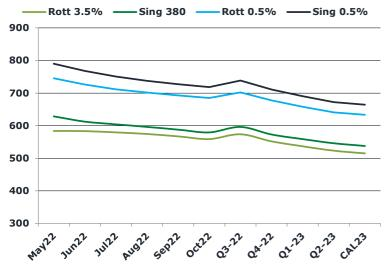
At 10:40 am Singapore time (0240 GMT), the ICE June Brent futures contract was down 67 cents/b (0.62%) from the previous close at \$107.66/b, while the NYMEX June light sweet crude contract fell 68 cents/b (0.66%) at \$103.11/b.

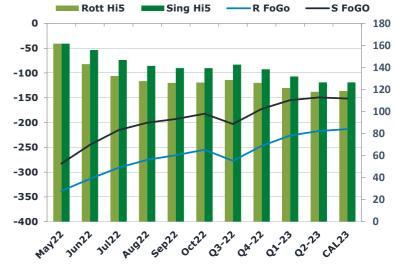
Powell said April 21 that the Fed stood ready to raise interest rates much more aggressively this year, starting with its next meeting over May 3-4. "Fifty basis points will be on the table for the May meeting," Powell said at a meeting of the International Monetary Fund.

The comments sent financial markets tumbling overnight, with the Asian session picking up on the dour mood April 22. Most regional equity indices were starting the day in the red. Analysts said investors were pricing in three back-to-back 50 basis-point hikes in the Fed's next three Federal Reserve Open Market Committee meetings. (S&P Global Platts)

Brent

	106.84	Barges 3.5 %	Sing 380cst	Rott 0.5%	Sing 0.5%	Sing Hi5
	May22	583.85	628.60	745.45	790.25	162
	Jun22	583.10	612.35	726.20	768.25	156
	Jul22	579.10	604.10	711.45	751.00	147
	Aug22	574.35	596.10	701.95	737.50	141
	Sep22	567.10	587.85	693.20	727.25	139
	Oct22	558.85	579.35	685.20	718.75	139
	Q3-22	573.50	596.00	702.20	738.60	143
	Q4-22	551.68	572.68	677.78	711.08	138
	Q1-23	536.60	558.60	658.03	690.50	132
	Q2-23	523.10	545.77	640.95	672.25	126
	CAL23	514.73	537.79	633.35	664.21	126





Fuel Oil Market News

OIL MARKET ROUND-UP: (Bloomberg)

- * Gasoline Imports Flowing to U.S. West Coast Near-Record Pace
- * Valero, Motiva Were Buyers in Biden's Latest Oil Reserves
- * Russia Energy Exports Will Be Hard to Replace Globally: Sorokin
- * Exxon Mobil May Completely Withdraw From Russia by June 24: Rtrs
- * Nigeria Expects to Hit Its Daily Crude Output Quota in Two Weeks
- * Singapore's Fuel Stockpiles Jump Most Since 2017 on China
- * Japan to Auction Oil From 3 National Reserves: Trade Minister
- * U.S Sour Crude Premium Surges After Strategic Reserve Oil

	Rott GOFO	Sing GOFO	R FoGo	S FoGO	Rott Hi5
May22	499.49	444.74	-338.00	-283.00	162
Jun22	456.75	400.65	-313.75	-244.75	143
Jul22	423.43	361.96	-291.00	-215.00	132
Aug22	402.91	341.65	-275.25	-200.25	128
Sep22	391.79	332.40	-265.75	-193.00	126
Oct22	381.19	321.53	-254.75	-182.25	126
Q3-22	406.05	345.31	-277.25	-202.75	129
Q4-22	373.42	310.93	-247.25	-172.50	126
Q1-23	347.67	286.53	-226.25	-154.75	121
Q2-23	334.94	275.67	-217.00	-149.25	118
CAL23	332.02	277.81	-213.50	-151.50	119

EMISSIONS | OIL | FERROUS | FREIGHT | AGRI | METALS | ENERGY | PHYSICAL FREIGHT |

FIS

Fuel Oil Daily Morning Report

London +44 20 7090 1134 - info@freightinvestor.com | Singapore +65 6535 5189 - info@freightinvestor.asia | Shanghai +86 21 63012568

22 April 2022

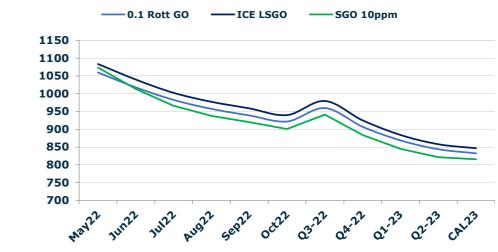
TIME SPREADS FUEL

	Barges 3.5	S 380	Rott 0.5%	Sing 0.5%
May22/Jun22	0.75	16.25	19.25	22.00
Jun22/Jul22	4.00	8.25	14.75	17.25
Jul22/Aug22	4.75	8.00	9.50	13.50
Aug22/Sep22	7.25	8.25	8.75	10.25
Sep22/Oct22	8.25	8.50	8.00	8.50
Q3-22/Q4-22	21.82	23.32	24.42	27.52
Q4-22/Q1-23	15.08	14.08	19.75	20.58
Q1-23/Q2-23	13.50	12.83	17.08	18.25
CAL23/CAL24	35.00	31.50	33.6	12.92

GASOIL CURVES

	Rott 0.1	SGO 10ppm	ICE GO
May22	1059.3	1073.3	1083.3
Jun22	1017.9	1013.0	1039.9
Jul22	982.5	966.1	1002.5
Aug22	957.3	937.8	977.3
Sep22	938.9	920.2	958.9
Oct22	922.0	900.9	940.0
Q3-22	959.6	941.3	979.6
Q4-22	907.1	883.6	925.1
Q1-23	868.9	845.1	884.3
Q2-23	844.0	821.4	858.0
CAL23	832.4	815.6	846.7

EW SPREAD



Contact US:

Luke Longhurst

Email: lukel@freightinvestor.com **Mobile:** (+44) 7966 968761

Jessie Deng

Email: jessied@freightinvestor.com Mobile: (+86) 13524516743 **Ricky Forman**

Email: rickyf@freightinvestor.com **Mobile:** (+44) 7868 708719

Jarryd Smith

Email: jarryds@freightinvestor.com

Mobile: (+65) 8798 4987

Sam Twyford

Email: samt@freightinvestor.com Mobile: (+44) 7729 118643

The information provided in this communication is not intended for retail clients. It is general in nature only and does not constitute advice or an offer to sell, or the solicitation of an offer to purchase any swap or other financial instruments, nor constitute any recommendation on our part. The information has been prepared without considering your investment objectives, financial situation, or knowledge and experience. This material is not a research report and is not intended as such. FIS is not responsible for any trading decisions taken based on this communication. Trading swaps and over-the-counter derivatives, exchange-traded derivatives, and options involve substantial risk and are not suitable for all investors. You are advised to perform an independent investigation to determine whether a transaction is suitable for you. No part of this material may be copied or duplicated in any form by any means or redistributed without our prior written consent. Freight Investor Services Ltd (FIS) is authorised and regulated by the Financial Conduct Authority (FRN: 211452) and is a member of the National Futures Association ("NFA"). Freight Investor Services PTE Ltd ('FIS PTE') is a private limited company, incorporated and registered in Singapore with company number 200603922G, and has subsidiary offices in India and Shanghai. Freight Investor Solutions DMCC ('FIS DMCC') is a private limited company, incorporated and registered in Dubai with company number DMCC1225. Further information about FIS including the location of its offices can be found on our website at freightinvestorservices.com