EMISSIONS | OIL | FERROUS | FREIGHT | AGRI | METALS | ENERGY | PHYSICAL FREIGHT |

FIS

Fuel Oil Daily Morning Report

London +44 20 7090 1134 - info@freightinvestor.com | Singapore +65 6535 5189 - info@freightinvestor.asia | Shanghai +86 21 63012568

26 April 2022

Oil and Energy Market News

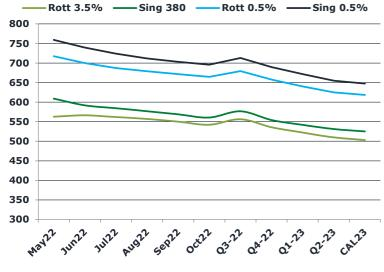
At 10:42 am Singapore time (0242 GMT), the ICE June Brent futures contract was up 85 cents/b (0.83%) from the previous close at \$103.17/b, while the NYMEX June light sweet crude contract rose 63 cents/b (0.63%) to \$99.17/b.

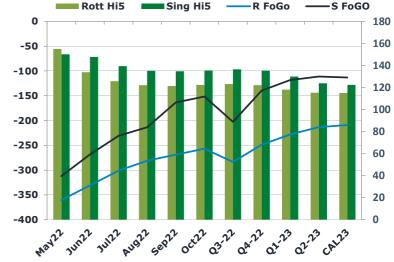
Chinese authorities on April 24 tightened restrictions in parts of Shanghai, including erecting fences around apartment buildings with COVID-19 infected individuals. Similarly, authorities in Beijing have ordered 3.5 million residents and workers in the biggest district of Chaoyang to report for three coronavirus tests this week to stem a surge in cases, according to media reports. (S&P Global Platts)

We are constitently seeing sub \$100 fail to hold, we believe its funds closing out and its more likely that a news article has to be attached to the sell off rather than it being headline of fundamentally driven. In this instance it was again the fear of lockdown impacts on demand in China which is not going to hold the weight it needs to see a true sell off hold in our opinion.

Brent

| 100.00 | D 0.5.0/ | Circ -: 000+ | D-# 0 50/ | 0: 0 50/ | Oir r. Hif |
|--------|--------------|--------------|-----------|-----------|------------|
| 102.90 | Barges 3.5 % | Sing 380cst | Rott 0.5% | Sing 0.5% | Sing Hi5 |
| May22 | 562.65 | 608.90 | 717.60 | 759.15 | 150 |
| Jun22 | 566.15 | 591.90 | 700.10 | 739.65 | 148 |
| Jul22 | 561.65 | 584.40 | 687.35 | 723.90 | 140 |
| Aug22 | 556.90 | 576.65 | 679.10 | 711.90 | 135 |
| Sep22 | 550.15 | 568.65 | 671.60 | 703.40 | 135 |
| Oct22 | 542.15 | 560.40 | 664.60 | 695.90 | 136 |
| Q3-22 | 556.25 | 576.55 | 679.35 | 713.05 | 137 |
| Q4-22 | 535.73 | 554.23 | 657.93 | 689.57 | 135 |
| Q1-23 | 522.07 | 541.73 | 640.10 | 671.65 | 130 |
| Q2-23 | 509.65 | 531.07 | 624.93 | 654.98 | 124 |
| CAL23 | 503.07 | 524.84 | 618.12 | 647.30 | 122 |





Fuel Oil Market News

OIL MARKET ROUND-UP: (Bloomberg)

- * Russia's Rosneft Fails to Award Big Oil Tender With Buyers Wary
- * Russia Oil Flows Jump to Four Million Barrels a Day as
- * Energy-Hungry Europe Buys Up Supertanker-Sized U.S. Oil Cargoes
- * Brent Crude's Prompt Spread Collapses as Supply Fears Fase
- * Libya's Oil Ministry Says Closed Fields May Reopen Within Days
- * U.S. Gets First European Jet Fuel of 2022; Gasoline Flows Ease

| - | | | | | |
|-------------|-----------|-----------|---------|---------|----------|
| | Rott GOFO | Sing GOFO | R FoGo | S FoGO | Rott Hi5 |
| May22 | 515.74 | 462.49 | -360.75 | -312.25 | 155 |
| Jun22 | 464.65 | 416.16 | -330.75 | -268.50 | 134 |
| Jul22 | 426.58 | 370.02 | -301.00 | -230.50 | 126 |
| Aug22 | 403.29 | 348.72 | -281.00 | -213.50 | 122 |
| Sep22 | 390.30 | 298.24 | -268.75 | -163.50 | 121 |
| Oct22 | 379.23 | 287.12 | -256.75 | -151.50 | 122 |
| Q3-22 | 406.70 | 339.06 | -283.50 | -202.50 | 123 |
| Q4-22 | 370.96 | 274.91 | -248.75 | -139.50 | 122 |
| Q1-23 | 346.09 | 248.04 | -228.00 | -118.25 | 118 |
| Q2-23 | 328.58 | 235.07 | -213.25 | -111.25 | 115 |
| CAL23 | 323.95 | 235.45 | -209.00 | -113.00 | 115 |
| | | | | | |

EMISSIONS | OIL | FERROUS | FREIGHT | AGRI | METALS | ENERGY | PHYSICAL FREIGHT |

Fuel Oil Daily Morning Report

London +44 20 7090 1134 - info@freightinvestor.com | Singapore +65 6535 5189 - info@freightinvestor.asia | Shanghai +86 21 63012568

26 April 2022

TIME SPREADS FUEL

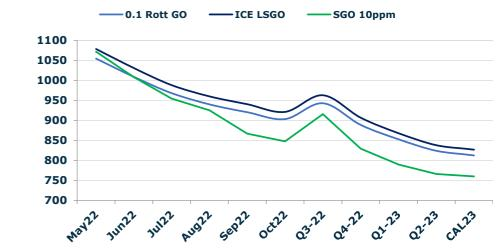
| | Barges 3.5 | S 380 | Rott 0.5% | Sing 0.5% |
|-------------|------------|-------|-----------|-----------|
| May22/Jun22 | -3.50 | 17.00 | 17.50 | 19.50 |
| Jun22/Jul22 | 4.50 | 7.50 | 12.75 | 15.75 |
| Jul22/Aug22 | 4.75 | 7.75 | 8.25 | 12.00 |
| Aug22/Sep22 | 6.75 | 8.00 | 7.50 | 8.50 |
| Sep22/Oct22 | 8.00 | 8.25 | 7.00 | 7.50 |
| | | | | |
| Q3-22/Q4-22 | 20.52 | 22.32 | 21.42 | 23.48 |
| Q4-22/Q1-23 | 13.67 | 12.50 | 17.83 | 17.92 |
| Q1-23/Q2-23 | 12.42 | 10.67 | 15.17 | 16.67 |
| | | | | |
| CAL23/CAL24 | 35.00 | 32.50 | 32.1 | 31.96 |

GASOIL CURVES

| - | | | |
|-------|----------|-----------|--------|
| | Rott 0.1 | SGO 10ppm | ICE GO |
| May22 | 1054.4 | 1071.4 | 1078.4 |
| Jun22 | 1008.8 | 1008.1 | 1030.8 |
| Jul22 | 968.2 | 954.4 | 988.2 |
| Aug22 | 940.2 | 925.4 | 960.2 |
| Sep22 | 920.5 | 866.9 | 940.5 |
| Oct22 | 903.4 | 847.5 | 921.4 |
| Q3-22 | 943.0 | 915.6 | 963.0 |
| Q4-22 | 888.7 | 829.1 | 906.7 |
| Q1-23 | 852.8 | 789.8 | 868.2 |
| Q2-23 | 824.2 | 766.1 | 838.2 |
| CAL23 | 812.7 | 760.3 | 827.0 |

EW SPREAD

| | EW380 | EW0.5% |
|-------|-------|--------|
| May22 | 46.25 | 41.55 |
| Jun22 | 25.75 | 39.55 |
| Jul22 | 22.75 | 36.55 |
| Aug22 | 19.75 | 32.80 |
| Sep22 | 18.50 | 31.80 |
| Oct22 | 18.25 | 31.30 |
| Q3-22 | 20.30 | 33.70 |
| Q4-22 | 18.50 | 31.63 |
| Q1-23 | 19.67 | 31.55 |
| Q2-23 | 21.42 | 30.05 |
| CAL23 | 25.50 | 29.17 |



Contact US:

Luke Longhurst

Email: lukel@freightinvestor.com Mobile: (+44) 7966 968761

Jessie Deng

Email: jessied@freightinvestor.com Mobile: (+86) 13524516743

Ricky Forman

Email: rickyf@freightinvestor.com

Mobile: (+44) 7868 708719

Jarryd Smith

Email: jarryds@freightinvestor.com

Mobile: (+65) 8798 4987

Sam Twyford

Email: samt@freightinvestor.com

Mobile: (+44) 7729 118643

The information provided in this communication is not intended for retail clients. It is general in nature only and does not constitute advice or an offer to sell, or the solicitation of an offer to purchase any swap or other financial instruments, nor constitute any recommendation on our part. The information has been prepared without considering your investment objectives, financial situation, or knowledge and experience. This material is not a research report and is not intended as such. FIS is not responsible for any trading decisions taken based on this communication. Trading swaps and over-the-counter derivatives, exchange-traded derivatives, and options involve substantial risk and are not suitable for all investors. You are advised to perform an independent investigation to determine whether a transaction is suitable for you. No part of this material may be copied or duplicated in any form by any means or redistributed without our prior written consent. Freight Investor Services Ltd (FIS) is authorised and regulated by the Financial Conduct Authority (FRN: 211452) and is a member of the National Futures Association ("NFA"). Freight Investor Services PTE Ltd ('FIS PTE') is a private limited company, incorporated and registered in Singapore with company number 200603922G, and has subsidiary offices in India and Shanghai. Freight Investor Solutions DMCC ('FIS DMCC') is a private limited company, incorporated and registered in Dubai with company number DMCC1225. Further information about FIS including the location of its offices can be found on our website at freightinvestorservices.com