EMISSIONS | OIL | FERROUS | FREIGHT | AGRI | METALS | ENERGY | PHYSICAL FREIGHT |

# FIS

# **Fuel Oil Daily Evening Report**

London +44 20 7090 1134 - info@freightinvestor.com | Singapore +65 6535 5189 - info@freightinvestor.asia | Shanghai +86 21 63012568

## 26 April 2022

### **Oil and Energy Market News**

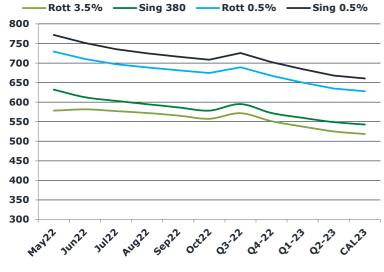
Brent crude oil front month futures ended the day up, printing \$104.60 at 1640BST. Highs in the day reached \$104.79 and lows touched \$101.08.

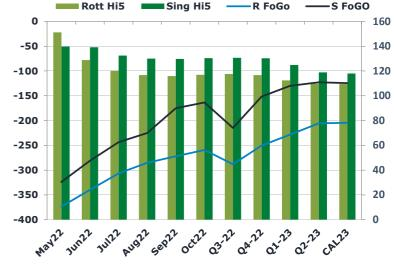
POLAND'S RUSSIAN GAS FLOW HALTED DUE TO NON-PAYMENT IN RUBLES.

European gas price jumped as much as 17% following the news that Russia has halted gas deliveries to Poland under the Yamal contract Europe is trying to replace Russian gas (mainly with LNG)

### **Brent**

104.60	Barges 3.5 %	Sing 380cst	Rott 0.5%	Sing 0.5%	Sing Hi5
May22	578.00	632.00	729.15	771.70	140
Jun22	581.50	612.50	710.40	751.70	139
Jul22	577.00	603.25	697.15	735.70	132
Aug22	572.25	594.75	688.90	724.70	130
Sep22	565.50	586.50	681.40	716.20	130
Oct22	557.50	578.25	674.40	708.70	130
Q3-22	571.60	594.85	689.15	725.55	131
Q4-22	551.08	572.08	667.73	702.37	130
Q1-23	537.42	559.58	649.90	684.45	125
Q2-23	525.00	548.92	634.73	667.87	119
CAL23	518.42	542.69	627.92	660.68	118





### Fuel Oil Market News

The Barges crack opened at -14.25 this morning and ended the day printing -13.20. The Cal 23 crack was valued at -10.00.

The Singapore 0.5% crack ended the day trading at 17.30, with the Rott 0.5% crack printing 10.85 on both front months, respectively.

	Rott GOFO	Sing GOFO	R FoGo	S FoGO	Rott Hi5
May22	525.07	464.07	-374.00	-324.25	151
Jun22	468.66	420.24	-339.75	-281.00	129
Jul22	426.60	375.85	-306.50	-243.50	120
Aug22	401.81	355.30	-285.25	-225.25	117
Sep22	387.94	305.07	-272.00	-175.25	116
Oct22	376.04	293.95	-259.25	-163.50	117
Q3-22	405.45	345.34	-288.00	-214.75	118
Q4-22	367.15	281.74	-250.50	-151.50	117
Q1-23	340.84	254.88	-228.25	-130.00	112
Q2-23	315.35	241.90	-205.50	-123.00	110
CAL23	313.89	242.28	-204.50	-124.25	110

EMISSIONS | OIL | FERROUS | FREIGHT | AGRI | METALS | ENERGY | PHYSICAL FREIGHT |

# FIS

# **Fuel Oil Daily Evening Report**

London +44 20 7090 1134 - info@freightinvestor.com | Singapore +65 6535 5189 - info@freightinvestor.asia | Shanghai +86 21 63012568

### 26 April 2022

#### **TIME SPREADS FUEL**

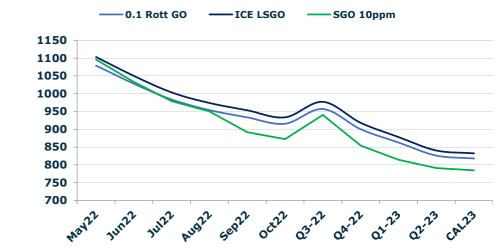
	Barges 3.5	S 380	Rott 0.5%	Sing 0.5%
May22/Jun22	-3.50	19.50	18.75	20.00
Jun22/Jul22	4.50	9.25	13.25	16.00
Jul22/Aug22	4.75	8.50	8.25	11.00
Aug22/Sep22	6.75	8.25	7.50	8.50
Sep22/Oct22	8.00	8.25	7.00	7.50
Q3-22/Q4-22	20.52	22.77	21.42	23.18
Q4-22/Q1-23	13.67	12.50	17.83	17.92
Q1-23/Q2-23	12.42	10.67	15.17	16.58
CAL23/CAL24	35.00	32.50	26.5	27.49

#### **GASOIL CURVES**

	Rott 0.1	SGO 10ppm	ICE GO
May22	1079.1	1096.1	1103.1
Jun22	1028.2	1032.7	1050.2
Jul22	983.6	979.1	1003.6
Aug22	954.1	950.0	974.1
Sep22	933.4	891.6	953.4
Oct22	915.5	872.2	933.5
Q3-22	957.1	940.2	977.1
Q4-22	900.2	853.8	918.2
Q1-23	862.9	814.5	878.3
Q2-23	826.4	790.8	840.4
CAL23	818.0	785.0	832.3

### **EW SPREAD**

	EW380	EW0.5%
May22	54.00	42.55
Jun22	31.00	41.30
Jul22	26.25	38.55
Aug22	22.50	35.80
Sep22	21.00	34.80
Oct22	20.75	34.30
Q3-22	23.25	36.40
Q4-22	21.00	34.63
Q1-23	22.17	34.55
Q2-23	23.92	33.13
CAL23	25.50	32.76



### **Contact US:**

**Luke Longhurst** 

**Email:** lukel@freightinvestor.com **Mobile:** (+44) 7966 968761

Jessie Deng

Email: jessied@freightinvestor.com Mobile: (+86) 13524516743 **Ricky Forman** 

**Jarryd Smith** 

**Email:** rickyf@freightinvestor.com **Mobile:** (+44) 7868 708719

Email: jarryds@freightinvestor.com

Mobile: (+65) 8798 4987

Sam Twyford

 $\textbf{Email:} \ samt@freightinvestor.com$ 

Mobile: (+44) 7729 118643

The information provided in this communication is not intended for retail clients. It is general in nature only and does not constitute advice or an offer to sell, or the solicitation of an offer to purchase any swap or other financial instruments, nor constitute any recommendation on our part. The information has been prepared without considering your investment objectives, financial situation, or knowledge and experience. This material is not a research report and is not intended as such. FIS is not responsible for any trading decisions taken based on this communication. Trading swaps and over-the-counter derivatives, exchange-traded derivatives, and options involve substantial risk and are not suitable for all investors. You are advised to perform an independent investigation to determine whether a transaction is suitable for you. No part of this material may be copied or duplicated in any form by any means or redistributed without our prior written consent. Freight Investor Services Ltd (FIS) is authorised and regulated by the Financial Conduct Authority (FRN: 211452) and is a member of the National Futures Association ("NFA"). Freight Investor Services PTE Ltd ('FIS PTE') is a private limited company, incorporated and registered in Singapore with company number 200603922G, and has subsidiary offices in India and Shanghai. Freight Investor Solutions DMCC ('FIS DMCC') is a private limited company, incorporated and registered in Dubai with company number DMCC1225. Further information about FIS including the location of its offices can be found on our website at freightinvestorservices.com