EMISSIONS | OIL | FERROUS | FREIGHT | AGRI | METALS | ENERGY | PHYSICAL FREIGHT |

# FIS

# **Fuel Oil Daily Evening Report**

London +44 20 7090 1134 - info@freightinvestor.com | Singapore +65 6535 5189 - info@freightinvestor.asia | Shanghai +86 21 63012568

## 27 April 2022

### **Oil and Energy Market News**

Brent crude oil front month futures ended the day up, printing \$104.75 at 1640BST. Highs in the day reached \$106.33 and lows touched \$103.27.

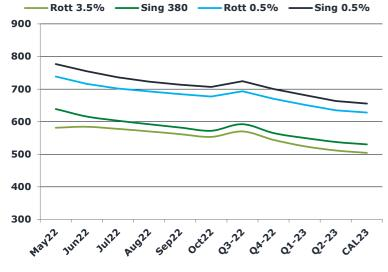
## EIA weekly oil and products inventories for week ending 4/22

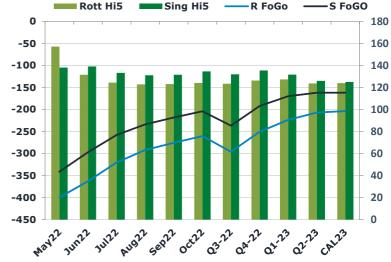
Crude oil: +0.7M SPR: -2.9M Cushing: +1.3M Gasoline: -1.6M Distillates: -1.4M Refiner utilz: 90.3%

Impld mogas demand: 8.74Mbpd Domestic prod: 11.9MMbpd.

### **Brent**

104.75	Barges 3.5 %	Sing 380cst	Rott 0.5%	Sing 0.5%	Sing Hi5
May22	581.40	638.90	738.55	777.00	138
Jun22	584.40	615.65	716.05	754.75	139
Jul22	577.65	602.90	702.05	736.25	133
Aug22	570.15	591.90	693.05	723.00	131
Sep22	561.65	581.90	684.80	713.50	132
Oct22	553.15	572.15	677.30	706.75	135
Q3-22	569.80	592.25	693.30	724.25	132
Q4-22	544.15	564.82	670.47	700.33	136
Q1-23	524.40	549.90	651.80	681.58	132
Q2-23	511.40	537.57	635.13	663.58	126
CAL23	503.90	530.36	627.88	655.33	125





### Fuel Oil Market News

The Barges crack opened at -13.20 this morning and ended the day printing -12.80. The Cal 23 crack was valued at -10.00.

The Singapore 0.5% crack ended the day trading at 17.95, with the Rott 0.5% crack printing 11.90 on both front months, respectively.

i	D # 0050	0' 0050	5.5.0	25.22	
	Rott GOFO	Sing GOFO	R FoGo	S FoGO	Rott Hi5
May22	557.12	479.62	-400.00	-341.50	157
Jun22	494.46	435.82	-362.75	-296.75	132
Jul22	444.29	391.20	-320.00	-257.75	124
Aug22	414.95	364.95	-292.00	-233.75	123
Sep22	398.66	349.62	-275.50	-218.00	123
Oct22	384.52	338.51	-260.25	-204.00	124
Q3-22	419.30	368.43	-295.75	-236.50	124
Q4-22	376.53	327.47	-250.25	-192.00	126
Q1-23	350.89	301.54	-223.50	-169.75	127
Q2-23	330.55	287.79	-206.75	-161.75	124
CAL23	327.69	286.81	-203.75	-161.75	124

EMISSIONS | OIL | FERROUS | FREIGHT | AGRI | METALS | ENERGY | PHYSICAL FREIGHT |

# FIS

# **Fuel Oil Daily Evening Report**

London +44 20 7090 1134 - info@freightinvestor.com | Singapore +65 6535 5189 - info@freightinvestor.asia | Shanghai +86 21 63012568

### 27 April 2022

#### **TIME SPREADS FUEL**

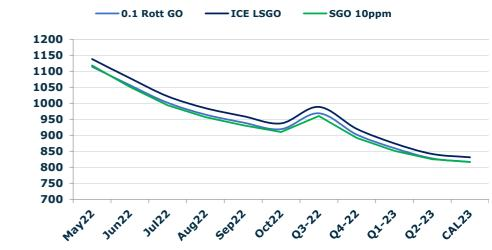
	Barges 3.5	S 380	Rott 0.5%	Sing 0.5%
May22/Jun22	-3.00	23.25	22.50	22.25
Jun22/Jul22	6.75	12.75	14.00	18.50
Jul22/Aug22	7.50	11.00	9.00	13.25
Aug22/Sep22	8.50	10.00	8.25	9.50
Sep22/Oct22	8.50	9.75	7.50	6.75
Q3-22/Q4-22	25.65	27.43	22.83	23.92
Q4-22/Q1-23	19.75	14.92	18.67	18.75
Q1-23/Q2-23	13.00	12.33	16.67	18.00
CAL23/CAL24	34.50	31.75	40.5	33.73

#### **GASOIL CURVES**

	Rott 0.1	SGO 10ppm	ICE GO
May22	1114.5	1118.5	1138.5
Jun22	1056.9	1051.5	1078.9
Jul22	1001.9	994.1	1021.9
Aug22	965.1	956.9	985.1
Sep22	940.3	931.5	960.3
Oct22	919.7	910.7	937.7
Q3-22	969.1	960.7	989.1
Q4-22	902.7	892.3	920.7
Q1-23	860.0	851.4	875.3
Q2-23	828.0	825.4	842.0
CAL23	817.3	817.2	831.6

### **EW SPREAD**

	EW380	EW0.5%
May22	57.50	38.45
Jun22	31.25	38.70
Jul22	25.25	34.20
Aug22	21.75	29.95
Sep22	20.25	28.70
Oct22	19.00	29.45
Q3-22	22.45	30.95
Q4-22	20.67	29.87
Q1-23	25.50	29.78
Q2-23	26.17	28.45
CAL23	25.50	27.45



### **Contact US:**

**Luke Longhurst** 

**Email:** lukel@freightinvestor.com **Mobile:** (+44) 7966 968761

Jessie Deng

Email: jessied@freightinvestor.com Mobile: (+86) 13524516743 **Ricky Forman** 

Email: rickyf@freightinvestor.com Mobile: (+44) 7868 708719

**Jarryd Smith** 

Email: jarryds@freightinvestor.com

Mobile: (+65) 8798 4987

Sam Twyford

Email: samt@freightinvestor.com Mobile: (+44) 7729 118643

The information provided in this communication is not intended for retail clients. It is general in nature only and does not constitute advice or an offer to sell, or the solicitation of an offer to purchase any swap or other financial instruments, nor constitute any recommendation on our part. The information has been prepared without considering your investment objectives, financial situation, or knowledge and experience. This material is not a research report and is not intended as such. FIS is not responsible for any trading decisions taken based on this communication. Trading swaps and over-the-counter derivatives, exchange-traded derivatives, and options involve substantial risk and are not suitable for all investors. You are advised to perform an independent investigation to determine whether a transaction is suitable for you. No part of this material may be copied or duplicated in any form by any means or redistributed without our prior written consent. Freight Investor Services Ltd (FIS) is authorised and regulated by the Financial Conduct Authority (FRN: 211452) and is a member of the National Futures Association ("NFA"). Freight Investor Services PTE Ltd ('FIS PTE') is a private limited company, incorporated and registered in Singapore with company number 200603922G, and has subsidiary offices in India and Shanghai. Freight Investor Solutions DMCC ('FIS DMCC') is a private limited company, incorporated and registered in Dubai with company number DMCC1225. Further information about FIS including the location of its offices can be found on our website at freightinvestorservices.com