EMISSIONS | OIL | FERROUS | FREIGHT | AGRI | METALS | ENERGY | PHYSICAL FREIGHT |

FIS

Fuel Oil Daily Evening Report

London +44 20 7090 1134 - info@freightinvestor.com | Singapore +65 6535 5189 - info@freightinvestor.asia | Shanghai +86 21 63012568

28 April 2022

Oil and Energy Market News

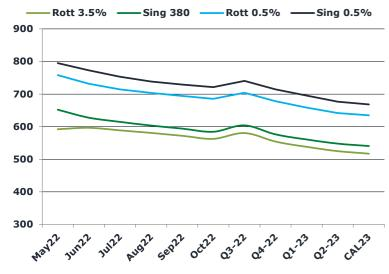
Brent crude oil front month futures ended the day up, printing \$106.61 at 1640BST. Highs in the day reached \$107.32 and lows touched \$103.29.

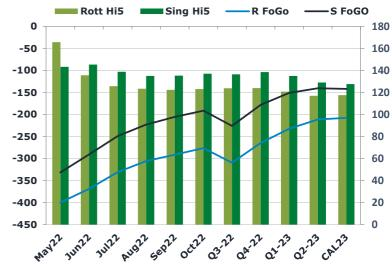
GERMANY DROPS OPPOSITION TO EUROPEAN UNION EMBARGO ON RUSSIAN OIL -- GERMAN OFFICIALS

Oil Spikes After EU Says Russian Embargo 'Imminent' As Germany Drops Opposition

Brent

106.61	Barges 3.5 %	Sing 380cst	Rott 0.5%	Sing 0.5%	Sing Hi5
May22	592.30	651.80	758.00	795.15	143
Jun22	596.30	627.55	732.00	772.90	145
Jul22	588.80	614.55	714.50	753.40	139
Aug22	580.55	603.55	704.00	738.65	135
Sep22	572.05	593.80	694.50	729.15	135
Oct22	562.55	584.30	685.75	721.40	137
Q3-22	580.45	603.95	704.35	740.40	136
Q4-22	554.22	576.13	678.25	714.73	139
Q1-23	537.80	560.55	658.67	695.65	135
Q2-23	524.80	547.80	641.83	676.90	129
CAL23	517.07	540.43	634.63	668.15	128





Fuel Oil Market News

The Barges crack opened at -12.80 this morning and ended the day printing -13.00. The Cal 23 crack was valued at -10.00.

The Singapore 0.5% crack ended the day trading at 18.95, with the Rott 0.5% crack printing 13.10 on both front months, respectively.

d ended the day 00.	•
18.95, with the s, respectively.	

-					
	Rott GOFO	Sing GOFO	R FoGo	S FoGO	Rott Hi5
May22	565.59	475.09	-400.00	-331.75	166
Jun22	504.77	436.01	-369.00	-290.75	136
Jul22	456.56	387.92	-330.75	-249.00	126
Aug22	429.17	357.95	-305.75	-222.75	123
Sep22	413.60	340.88	-291.25	-205.50	122
Oct22	399.33	328.03	-276.25	-191.00	123
Q3-22	433.10	362.32	-309.25	-225.75	124
Q4-22	388.90	316.58	-264.75	-178.00	124
Q1-23	353.13	285.85	-232.25	-150.75	121
Q2-23	327.91	269.54	-211.00	-140.50	117
CAL23	324.93	269.47	-207.50	-141.75	118

EMISSIONS | OIL | FERROUS | FREIGHT | AGRI | METALS | ENERGY | PHYSICAL FREIGHT |

Fuel Oil Daily Evening Report

London +44 20 7090 1134 - info@freightinvestor.com | Singapore +65 6535 5189 - info@freightinvestor.asia | Shanghai +86 21 63012568

28 April 2022

TIME SPREADS FUEL

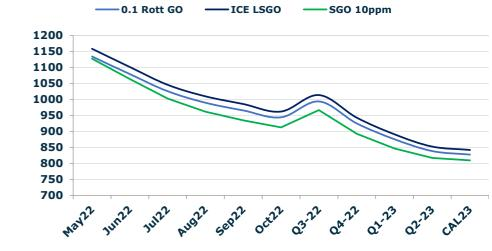
	Barges 3.5	S 380	Rott 0.5%	Sing 0.5%
May22/Jun22	-4.00	24.25	26.00	22.25
Jun22/Jul22	7.50	13.00	17.50	19.50
Jul22/Aug22	8.25	11.00	10.50	14.75
Aug22/Sep22	8.50	9.75	9.50	9.50
Sep22/Oct22	9.50	9.50	8.75	7.75
Q3-22/Q4-22	26.23	27.82	26.10	25.67
Q4-22/Q1-23	16.42	15.58	19.58	19.08
Q1-23/Q2-23	13.00	12.75	16.83	18.75
CAL23/CAL24	34.50	31.75	34.1	36.47

GASOIL CURVES

-			
	Rott 0.1	SGO 10ppm	ICE GO
May22	1133.9	1126.9	1157.9
Jun22	1079.1	1063.6	1101.1
Jul22	1025.4	1002.5	1045.4
Aug22	989.7	961.5	1009.7
Sep22	965.6	934.7	985.6
Oct22	943.9	912.3	961.9
Q3-22	993.6	966.3	1013.6
Q4-22	925.1	892.7	943.1
Q1-23	875.6	846.4	890.9
Q2-23	838.7	817.3	852.7
CAL23	827.7	809.9	842.0

EW SPREAD

	EW380	EW0.5%
May22	59.50	37.15
Jun22	31.25	40.90
Jul22	25.75	38.90
Aug22	23.00	34.65
Sep22	21.75	34.65
Oct22	21.75	35.65
Q3-22	23.50	36.05
Q4-22	21.92	36.48
Q1-23	22.75	36.98
Q2-23	23.00	35.07
CAL23	25.50	33.53



Contact US:

Luke Longhurst

Email: lukel@freightinvestor.com Mobile: (+44) 7966 968761

Jessie Deng

Email: jessied@freightinvestor.com Mobile: (+86) 13524516743

Ricky Forman

Email: rickyf@freightinvestor.com Mobile: (+44) 7868 708719

Jarryd Smith

Email: jarryds@freightinvestor.com

Mobile: (+65) 8798 4987

Sam Twyford

Email: samt@freightinvestor.com

Mobile: (+44) 7729 118643

The information provided in this communication is not intended for retail clients. It is general in nature only and does not constitute advice or an offer to sell, or the solicitation of an offer to purchase any swap or other financial instruments, nor constitute any recommendation on our part. The information has been prepared without considering your investment objectives, financial situation, or knowledge and experience. This material is not a research report and is not intended as such. FIS is not responsible for any trading decisions taken based on this communication. Trading swaps and over-the-counter derivatives, exchange-traded derivatives, and options involve substantial risk and are not suitable for all investors. You are advised to perform an independent investigation to determine whether a transaction is suitable for you. No part of this material may be copied or duplicated in any form by any means or redistributed without our prior written consent. Freight Investor Services Ltd (FIS) is authorised and regulated by the Financial Conduct Authority (FRN: 211452) and is a member of the National Futures Association ("NFA"). Freight Investor Services PTE Ltd ('FIS PTE') is a private limited company, incorporated and registered in Singapore with company number 200603922G, and has subsidiary offices in India and Shanghai. Freight Investor Solutions DMCC ('FIS DMCC') is a private limited company, incorporated and registered in Dubai with company number DMCC1225. Further information about FIS including the location of its offices can be found on our website at freightinvestorservices.com