EMISSIONS | OIL | FERROUS | FREIGHT | AGRI | METALS | ENERGY | PHYSICAL FREIGHT |

FIS

Fuel Oil Daily Evening Report

London +44 20 7090 1134 - info@freightinvestor.com | Singapore +65 6535 5189 - info@freightinvestor.asia | Shanghai +86 21 63012568

05 May 2022

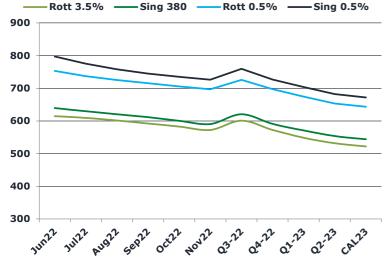
Oil and Energy Market News

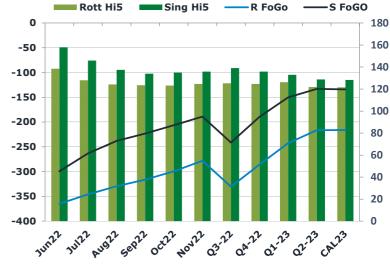
Brent crude oil front month futures ended the day up, printing \$110.84 at 1630BST. Highs in the day reached \$114.00 and lows touched \$109.98.

- → OPEC+ maintains policy
- EU embargo on Russian crude & refined product by YE
- → US inventories drop by 1.8 mmb
- → China eyes exit of lockdowns
- → Summer demand season around corner
- → Biden administration launches plan to refill emergency oil reserve

Brent

110.84	Barges 3.5 %	Sing 380cst	Rott 0.5%	Sing 0.5%	Sing Hi5
Jun22	614.55	639.55	753.00	797.45	158
Jul22	609.30	629.55	737.25	775.45	146
Aug22	601.30	620.55	725.50	757.95	137
Sep22	592.05	611.30	715.50	745.20	134
Oct22	582.80	600.30	706.00	735.20	135
Nov22	572.30	590.55	697.00	726.45	136
Q3-22	600.90	620.45	726.10	759.55	139
Q4-22	572.55	590.88	697.25	726.70	136
Q1-23	548.30	570.72	674.50	703.62	133
Q2-23	531.55	553.47	653.50	682.20	129
CAL23	521.76	543.74	643.31	671.95	128





Fuel Oil Market News

The Barges crack opened at -11.85 this morning and ended the day printing -12.30. The Cal 23 crack was valued at -9.50.

The Singapore 0.5% crack ended the day trading at 16.50, with the Rott 0.5% crack printing 9.50 on both front months, respectively.

-					
	Rott GOFO	Sing GOFO	R FoGo	S FoGO	Rott Hi5
Jun22	503.33	457.33	-365.00	-299.50	138
Jul22	474.03	409.22	-346.00	-263.25	128
Aug22	453.74	375.38	-329.50	-238.00	124
Sep22	439.67	357.06	-316.25	-223.25	123
Oct22	422.37	341.24	-299.25	-206.25	123
Nov22	402.58	324.92	-278.00	-189.00	125
Q3-22	455.80	380.46	-330.50	-241.25	125
Q4-22	410.26	325.08	-285.50	-189.25	125
Q1-23	368.65	282.92	-242.50	-150.00	126
Q2-23	338.43	261.92	-216.50	-133.25	122
CAL23	337.84	262.28	-216.25	-134.00	122

EMISSIONS | OIL | FERROUS | FREIGHT | AGRI | METALS | ENERGY | PHYSICAL FREIGHT |

FIS

Fuel Oil Daily Evening Report

London +44 20 7090 1134 - info@freightinvestor.com | Singapore +65 6535 5189 - info@freightinvestor.asia | Shanghai +86 21 63012568

05 May 2022

TIME SPREADS FUEL

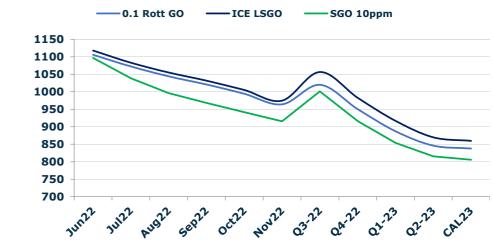
	Barges 3.5	S 380	Rott 0.5%	Sing 0.5%
Jun22/Jul22	5.25	10.00	15.75	22.00
Jul22/Aug22	8.00	9.00	11.75	17.50
Aug22/Sep22	9.25	9.25	10.00	12.75
Sep22/Oct22	9.25	11.00	9.50	10.00
Oct22/Nov22	10.50	9.75	9.00	8.75
Q3-22/Q4-22	28.35	29.57	28.85	32.85
Q4-22/Q1-23	24.25	20.17	22.75	23.08
Q1-23/Q2-23	16.75	17.25	21.00	21.42
CAL23/CAL24	44.50	42.50	48.1	47.71
CAL23/CAL24	44.50	42.50	48.1	47.71

GASOIL CURVES

i			
	Rott 0.1	SGO 10ppm	ICE GO
Jun22	1105.9	1096.9	1117.9
Jul22	1072.6	1038.8	1083.3
Aug22	1044.3	995.9	1055.0
Sep22	1021.0	968.4	1031.7
Oct22	994.4	941.5	1005.2
Nov22	964.1	915.5	974.9
Q3-22	1019.9	1000.9	1056.7
Q4-22	950.4	916.0	982.8
Q1-23	887.2	853.6	917.0
Q2-23	846.2	815.4	870.0
CAL23	838.0	806.0	859.6

EW SPREAD

	EW380	EW0.5%
Jun22	25.00	44.45
Jul22	20.25	38.20
Aug22	19.25	32.45
Sep22	19.25	29.70
Oct22	17.50	29.20
Nov22	18.25	29.45
Q3-22	19.55	33.45
Q4-22	18.33	29.45
Q1-23	22.42	29.12
Q2-23	21.92	28.70
CAL23	23.00	28.64



Contact US:

Luke Longhurst

Email: lukel@freightinvestor.com **Mobile:** (+44) 7966 968761

Jessie Deng

Email: jessied@freightinvestor.com Mobile: (+86) 13524516743 **Ricky Forman**

Email: rickyf@freightinvestor.com **Mobile:** (+44) 7868 708719

, ,

Jarryd Smith

Email: jarryds@freightinvestor.com

Mobile: (+65) 8798 4987

Sam Twyford

 $\textbf{Email:} \ samt@freightinvestor.com$

Mobile: (+44) 7729 118643

The information provided in this communication is not intended for retail clients. It is general in nature only and does not constitute advice or an offer to sell, or the solicitation of an offer to purchase any swap or other financial instruments, nor constitute any recommendation on our part. The information has been prepared without considering your investment objectives, financial situation, or knowledge and experience. This material is not a research report and is not intended as such. FIS is not responsible for any trading decisions taken based on this communication. Trading swaps and over-the-counter derivatives, exchange-traded derivatives, and options involve substantial risk and are not suitable for all investors. You are advised to perform an independent investigation to determine whether a transaction is suitable for you. No part of this material may be copied or duplicated in any form by any means or redistributed without our prior written consent. Freight Investor Services Ltd (FIS) is authorised and regulated by the Financial Conduct Authority (FRN: 211452) and is a member of the National Futures Association ("NFA"). Freight Investor Services PTE Ltd ('FIS PTE') is a private limited company, incorporated and registered in Singapore with company number 200603922G, and has subsidiary offices in India and Shanghai. Freight Investor Solutions DMCC ('FIS DMCC') is a private limited company, incorporated and registered in Dubai with company number DMCC1225. Further information about FIS including the location of its offices can be found on our website at freightinvestorservices.com