EMISSIONS | OIL | FERROUS | FREIGHT | AGRI | METALS | ENERGY | PHYSICAL FREIGHT |

FIS

Fuel Oil Daily Evening Report

London +44 20 7090 1134 - info@freightinvestor.com | Singapore +65 6535 5189 - info@freightinvestor.asia | Shanghai +86 21 63012568

16 May 2022

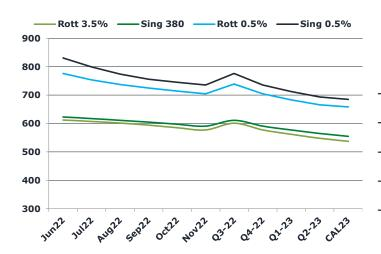
Oil and Energy Market News

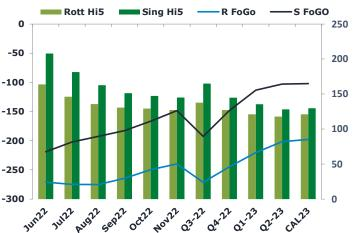
Brent crude oil front month futures ended the day up, printing \$112.15 at 1630BST. Highs in the day reached \$112.70 and lows touched \$108.40.

-Russian President Vladimir Putin warned that the decision by Sweden and Finland to join NATO "will produce our response," as German Foreign Minister Annalena Baerbock said she expects the European Union to impose sanctions on Russian oil within the next few days. (BBG)

Brent

	112.15	Barges 3.5 %	Sing 380cst	Rott 0.5%	Sing 0.5%	Sing Hi5
1	112.15	barges 3.5 %	Sing 360cst	K011 0.5%	311g 0.5%	Silig His
	Jun22	612.25	622.75	776.05	830.70	208
	Jul22	607.25	617.25	753.55	798.70	181
	Aug22	601.25	611.00	737.05	773.70	163
	Sep22	594.25	604.75	725.05	755.95	151
	Oct22	585.00	597.25	714.30	744.70	147
	Nov22	577.25	590.50	704.55	735.45	145
	Q3-22	600.90	611.00	738.55	776.10	165
	Q4-22	577.50	590.83	704.80	735.70	145
	Q1-23	561.75	577.00	682.80	712.45	135
	Q2-23	547.92	564.92	665.80	693.03	128
	CAL23	537.00	554.81	658.07	684.72	130





Fuel Oil Market News

The Barges crack opened at -13.80 this morning and ended the day printing -13.60. The Cal 23 crack was valued at -9.50.

The Singapore 0.5% crack ended the day trading at 20.70, with the Rott 0.5% crack printing 12.10 on both front months, respectively.

	Rott GOFO	Sing GOFO	R FoGo	S FoGO	Rott Hi5
Jun22	434.89	426.64	-271.00	-218.75	164
Jul22	421.00	383.71	-274.75	-202.25	146
Aug22	410.78	355.32	-275.00	-192.50	136
Sep22	395.08	334.00	-264.25	-182.75	131
Oct22	379.13	313.94	-249.75	-166.50	129
Nov22	366.91	293.12	-239.50	-148.25	127
Q3-22	408.95	357.50	-271.25	-192.50	138
Q4-22	371.69	292.79	-244.50	-148.00	127
Q1-23	341.19	248.69	-220.25	-113.25	121
Q2-23	319.36	230.85	-201.50	-102.75	118
CAL23	318.80	231.82	-197.75	-102.00	121

EMISSIONS | OIL | FERROUS | FREIGHT | AGRI | METALS | ENERGY | PHYSICAL FREIGHT |

FIS

Fuel Oil Daily Evening Report

London +44 20 7090 1134 - info@freightinvestor.com | Singapore +65 6535 5189 - info@freightinvestor.asia | Shanghai +86 21 63012568

16 May 2022

TIME SPREADS FUEL

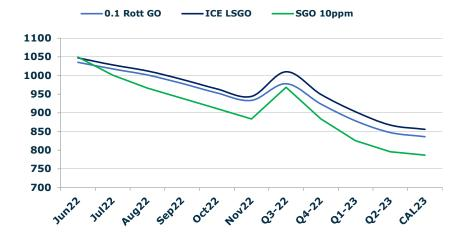
	Barges 3.5	S 380	Rott 0.5%	Sing 0.5%
Jun22/Jul22	5.00	5.50	22.50	32.00
Jul22/Aug22	6.00	6.25	16.50	25.00
Aug22/Sep22	7.00	6.25	12.00	17.75
Sep22/Oct22	9.25	7.50	10.75	11.25
Oct22/Nov22	7.75	6.75	9.75	9.25
Q3-22/Q4-22	23.40	20.17	33.75	40.40
Q4-22/Q1-23	15.75	13.83	22.00	23.25
Q1-23/Q2-23	13.83	12.08	17.00	19.42
CAL23/CAL24	44.50	42.50	47.6	49.41

GASOIL CURVES

	Rott 0.1	SGO 10ppm	ICE GO
Jun22	1035.1	1049.4	1047.1
Jul22	1017.5	1001.0	1028.3
Aug22	1001.3	966.3	1012.0
Sep22	978.6	938.8	989.3
Oct22	953.4	911.2	964.1
Nov22	933.4	883.6	944.2
Q3-22	977.8	968.5	1009.9
Q4-22	923.5	883.6	949.2
Q1-23	878.5	825.7	902.9
Q2-23	847.2	795.8	867.3
CAL23	836.1	786.6	855.8

EW SPREAD

	EW380	EW0.5%
Jun22	10.50	54.65
Jul22	10.00	45.15
Aug22	9.75	36.65
Sep22	10.50	30.90
Oct22	12.25	30.40
Nov22	13.25	30.90
Q3-22	10.10	37.55
Q4-22	13.33	30.90
Q1-23	15.25	29.65
Q2-23	17.00	27.23
CAL23	19.75	26.65



Contact US:

Luke Longhurst

Email: lukel@freightinvestor.com Mobile: (+44) 7966 968761

Jessie Deng

Email: jessied@freightinvestor.com

Mobile: (+86) 13524516743

Ricky Forman

Email: rickyf@freightinvestor.com Mobile: (+44) 7868 708719

Jarryd Smith

Email: jarryds@freightinvestor.com

Mobile: (+65) 8798 4987

Sam Twyford

Email: samt@freightinvestor.com Mobile: (+44) 7729 118643

The information provided in this communication is not intended for retail clients. It is general in nature only and does not constitute advice or an offer to sell, or the solicitation of an offer to purchase any swap or other financial instruments, nor constitute any recommendation on our part. The information has been prepared without considering your investment objectives, financial situation, or knowledge and experience. This material is not a research report and is not intended as such. FIS is not responsible for any trading decisions taken based on this communication. Trading swaps and over-the-counter derivatives, exchange-traded derivatives, and options involve substantial risk and are not suitable for all investors. You are advised to perform an independent investigation to determine whether a transaction is suitable for you. No part of this material may be copied or duplicated in any form by any means or redistributed without our prior written consent. Freight Investor Services Ltd (FIS) is authorised and regulated by the Financial Conduct Authority (FRN: 211452) and is a member of the National Futures Association ("NFA"). Freight Investor Services PTE Ltd ('FIS PTE') is a private limited company, incorporated and registered in Singapore with company number 200603922G, and has subsidiary offices in India and Shanghai. Freight Investor Solutions DMCC ('FIS DMCC') is a private limited company, incorporated and registered in Dubai with company number DMCC1225. Further information about FIS including the location of its offices can be found on our website at freightinvestorservices.com