EMISSIONS | OIL | FERROUS | FREIGHT | AGRI | METALS | ENERGY | PHYSICAL FREIGHT |

FIS

Fuel Oil Daily Morning Report

London +44 20 7090 1134 - info@freightinvestor.com | Singapore +65 6535 5189 - info@freightinvestor.asia | Shanghai +86 21 63012568

17 May 2022

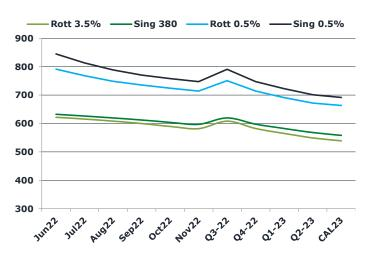
Oil and Energy Market News

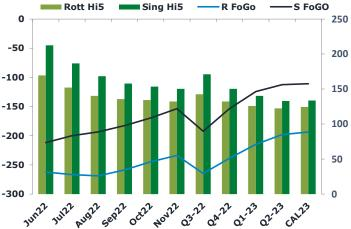
Overall sentiment on prices remained bullish amid optimism about demand recovery in China as it looks to ease COVID restrictions that have hurt its economy, analysts said. Shanghai on Tuesday achieved the long-awaited milestone of three consecutive days with no new COVID-19 cases outside quarantine zones and set out on Monday its clearest timetable yet for exiting a lockdown now in its seventh week. (Reuters)

Expensive offshore exploration setbacks for international oil majors including Shell Plc and Exxon Mobil Corp. are throwing cold water on their plans to turn Brazil into a profit center. (BBG)

Brent

114.24		Barges 3.5 %	Sing 380cst	Rott 0.5%	Sing 0.5%	Sing Hi5
	Jun22	621.85	632.35	791.40	844.75	212
	Jul22	615.60	626.35	767.65	813.00	187
	Aug22	608.35	619.60	748.65	788.00	168
	Sep22	599.85	612.35	735.40	770.25	158
	Oct22	589.60	603.85	723.90	757.50	154
	Nov22	581.85	597.10	714.15	747.25	150
	Q3-22	607.95	619.45	750.55	790.40	171
	Q4-22	582.18	597.43	714.40	747.58	150
	Q1-23	565.10	582.35	690.90	722.58	140
	Q2-23	549.35	568.10	671.90	701.08	133
	CAL23	538.79	558.18	663.30	691.71	134





Fuel Oil Market News						
OIL MARKET ROUND-UP: (Bloomberg)						
* Diesel Ships in Focus for South Africa as Power Cuts						
Rise						
* Wheat Surges Amid Fears of Shortages as India						
Restricts Exports						
* Russian Oil Output Rises for First Time Since War on						
Home Demand						
* OPEC+ Ministers Say Pumping More Oil Won't Ease						
Gasoline Prices						
* US Gasoline Refining Margin Tops Diesel as Summer						
Nears						
* Flotilla of Tankers Takes Russian Oil Through Suez Canal						
to Asia						
* UK Diesel Prices at the Pump Hit Record High, RAC Says						
* Shell Joins Exxon With \$1 Billion Brazil Oil-Drilling						
Setback						

	Rott GOFO	Sing GOFO	R FoGo	S FoGO	Rott Hi5
Jun22	431.74	424.24	-262.25	-211.75	170
Jul22	418.53	386.66	-266.50	-200.00	152
Aug22	408.98	361.75	-268.75	-193.25	140
Sep22	394.18	340.69	-258.75	-182.75	136
Oct22	378.69	323.11	-244.50	-169.50	134
Nov22	366.14	303.79	-233.75	-153.75	132
Q3-22	407.20	362.83	-264.50	-192.00	143
Q4-22	370.93	303.95	-238.75	-153.75	132
Q1-23	340.56	264.40	-214.75	-124.25	126
Q2-23	320.46	245.50	-198.00	-112.50	123
CAL23	318.35	244.18	-193.75	-110.75	125

EMISSIONS | OIL | FERROUS | FREIGHT | AGRI | METALS | ENERGY | PHYSICAL FREIGHT |

FIS

Fuel Oil Daily Morning Report

London +44 20 7090 1134 - info@freightinvestor.com | Singapore +65 6535 5189 - info@freightinvestor.asia | Shanghai +86 21 63012568

17 May 2022

TIME SPREADS FUEL

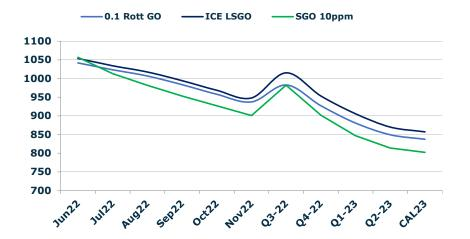
	Barges 3.5	S 380	Rott 0.5%	Sing 0.5%
Jun22/Jul22	6.25	6.00	23.75	31.75
Jul22/Aug22	7.25	6.75	19.00	25.00
Aug22/Sep22	8.50	7.25	13.25	17.75
Sep22/Oct22	10.25	8.50	11.50	12.75
Oct22/Nov22	7.75	6.75	9.75	10.25
				-
Q3-22/Q4-22	25.77	22.02	36.15	42.82
Q4-22/Q1-23	17.08	15.08	23.50	25.00
Q1-23/Q2-23	15.75	14.25	19.00	21.50
CAL23/CAL24	53.18	43.39	59.7	53.91

GASOIL CURVES

	Rott 0.1	SGO 10ppm	ICE GO
Jun22	1041.6	1056.6	1053.6
Jul22	1023.4	1013.0	1034.1
Aug22	1006.6	981.3	1017.3
Sep22	983.3	953.0	994.0
Oct22	957.5	927.0	968.3
Nov22	937.2	900.9	948.0
Q3-22	982.5	982.3	1015.2
Q4-22	927.1	901.4	953.1
Q1-23	880.7	846.7	905.7
Q2-23	849.5	813.6	869.8
CAL23	837.2	802.4	857.1

EW SPREAD

	EW380	EW0.5%
Jun22	10.50	53.35
Jul22	10.75	45.35
Aug22	11.25	39.35
Sep22	12.50	34.85
Oct22	14.25	33.60
Nov22	15.25	33.10
Q3-22	11.50	39.85
Q4-22	15.25	33.18
Q1-23	17.25	31.68
Q2-23	18.75	29.18
CAL23	20.00	28.41



Contact US:

Luke Longhurst

Email: lukel@freightinvestor.com Mobile: (+44) 7966 968761

Jessie Deng

Email: j essied@freightinvestor.com

Mobile: (+86) 13524516743

Ricky Forman

Email: rickyf@freightinvestor.com Mobile: (+44) 7868 708719

Jarryd Smith

Email: jarryds@freightinvestor.com

Mobile: (+65) 8798 4987

Sam Twyford

Email: samt@freightinvestor.com Mobile: (+44) 7729 118643

The information provided in this communication is not intended for retail clients. It is general in nature only and does not constitute advice or an offer to sell, or the solicitation of an offer to purchase any swap or other financial instruments, nor constitute any recommendation on our part. The information has been prepared without considering your investment objectives, financial situation, or knowledge and experience. This material is not a research report and is not intended as such. FIS is not responsible for any trading decisions taken based on this communication. Trading swaps and over-the-counter derivatives, exchange-traded derivatives, and options involve substantial risk and are not suitable for all investors. You are advised to perform an independent investigation to determine whether a transaction is suitable for you. No part of this material may be copied or duplicated in any form by any means or redistributed without our prior written consent. Freight Investor Services Ltd (FIS) is authorised and regulated by the Financial Conduct Authority (FRN: 211452) and is a member of the National Futures Association ("NFA"). Freight Investor Services PTE Ltd ("FIS PTE") is a private limited company, incorporated and registered in Singapore with company number 200603922G, and has subsidiary offices in India and Shanghai. Freight Investor Solutions DMCC ("FIS DMCC") is a private limited company, incorporated and registered in Dubai with company number DMCC1225. Further information about FIS including the location of its offices can be found on our website at freightinvestorservices.com