Fuel Oil Daily Morning Report

London +44 20 7090 1134 - info@freightinvestor.com | Singapore +65 6535 5189 - info@freightinvestor.asia | Shanghai +86 21 63012568

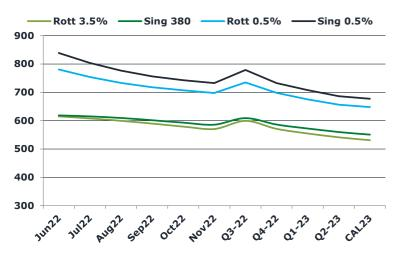
18 May 2022

Brent

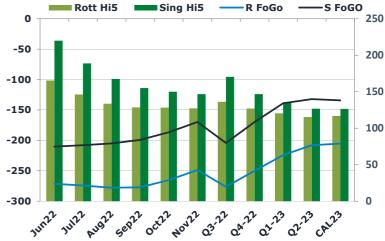
Oil and Energy Market News

Morning. The oil market has seen a partial recovery in early morning trading today, after Brent settled more than 2% lower yesterday. Reports that the US is looking to ease some sanctions against Venezuela contributed to yesterday's weakness, with it thought that the easing could see a partial resumption of Venezuelan oil to Europe. Any increase is likely to be rather limited, at least in the short term.

There are growing concerns over the refined products market. What started out as a tight middle distillate market appears to be spreading into the gasoline market, at least for the US. At a time when US gasoline inventories should be building ahead of the driving season, inventories instead have declined for most of this year. These are now below the low end of the 5year range. (ING)



112.08	Barges 3.5 %	Sing 380cst	Rott 0.5%	Sing 0.5%	Sing Hi5
Jun22	615.25	618.75	780.70	838.80	220
Jul22	608.00	615.25	754.45	804.05	189
Aug22	599.50	609.50	733.20	777.05	168
Sep22	589.75	601.75	718.45	756.80	155
Oct22	579.25	593.00	707.70	743.05	150
Nov22	570.75	586.00	697.95	732.80	147
Q3-22	599.10	608.85	735.35	779.30	170
Q4-22	571.17	586.42	698.28	733.13	147
Q1-23	554.92	572.42	675.45	708.13	136
Q2-23	541.17	560.00	656.53	686.80	127
CAL23	531.21	550.63	648.16	677.32	127



Fuel Oil Market News		Rott GOFO	Sing GOFO	R FoGo	S FoGO	Rott Hi5
OIL MARKET ROUND-UP: (Bloomberg)	Jun22	436.77	430.27	-271.25	-210.25	165
* JPMorgan Sees US Gasoline Hitting \$6.20 a Gallon by	Jul22	420.42	396.52	-274.00	-207.75	146
August	Aug22	411.33	372.47	-277.75	-205.00	134
* US to Ease Sanctions on Venezuela, Enabling Cargoes to	Sep22	405.64	354.15	-277.00	-199.00	129
Europe	Oct22	393.45	336.45	-265.00	-186.50	128
* US to Allow Chevron to Negotiate Venezuela Oil License	Nov22	375.63	316.63	-248.50	-169.75	127
* Europe Gas Prices Halt Decline as Ruble-Payment	Q3-22	412.45	374.55	-276.25	-204.00	136
Dilemma Lingers	Q4-22	376.94	316.21	-249.75	-169.50	127
	Q1-23	344.58	274.36	-224.00	-138.75	121
	Q2-23	323.15	258.72	-207.75	-132.00	115

CAL23

322.14

260.62

-205.25

-134.00

117

5 Fuel Oil Daily Morning Report

London +44 20 7090 1134 - info@freightinvestor.com | Singapore +65 6535 5189 - info@freightinvestor.asia | Shanghai +86 21 63012568

18 May 2022

TIME SPREADS FUEL

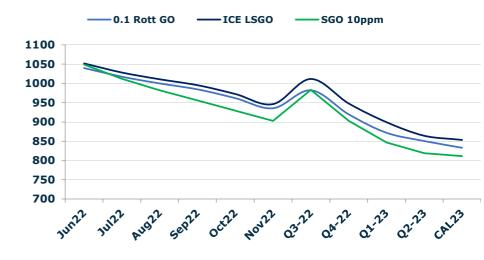
Barges 3.5	S 380	Rott 0.5%	Sing 0.5%
7.25	3.50	26.25	34.75
8.50	5.75	21.25	27.00
9.75	7.75	14.75	20.25
10.50	8.75	10.75	13.75
8.50	7.00	9.75	10.25
27.93	22.43	37.07	46.17
16.25	14.00	22.83	25.00
13.75	12.42	18.92	21.33
53.18	43.39	52.1	47.09
	7.25 8.50 9.75 10.50 8.50 27.93 16.25 13.75	7.25 3.50 8.50 5.75 9.75 7.75 10.50 8.75 8.50 7.00 27.93 22.43 16.25 14.00 13.75 12.42	7.25 3.50 26.25 8.50 5.75 21.25 9.75 7.75 14.75 10.50 8.75 10.75 8.50 7.00 9.75 27.93 22.43 37.07 16.25 14.00 22.83 13.75 12.42 18.92

GASOIL CURVES

	Rott 0.1	SGO 10ppm	ICE GO
Jun22	1040.0	1049.0	1052.0
Jul22	1017.7	1011.8	1028.4
Aug22	1000.1	982.0	1010.8
Sep22	984.6	955.9	995.4
Oct22	961.9	929.5	972.7
Nov22	935.6	902.6	946.4
Q3-22	982.2	983.4	1011.6
Q4-22	919.8	902.6	948.1
Q1-23	872.0	846.8	899.5
Q2-23	850.5	818.7	864.3
CAL23	833.2	811.2	853.3

EW SPREAD

	EW380	EW0.5%
Jun22	3.50	58.10
Jul22	7.25	49.60
Aug22	10.00	43.85
Sep22	12.00	38.35
Oct22	13.75	35.35
Nov22	15.25	34.85
Q3-22	9.75	43.95
Q4-22	15.25	34.85
Q1-23	17.50	32.68
Q2-23	18.83	30.27
CAL23	19.00	29.16



Contact US:

Luke Longhurst Email: lukel@freightinvestor.com Mobile: (+44) 7966 968761

Jessie Deng

Email: jessied@freightinvestor.com Mobile: (+86) 13524516743

Ricky Forman

Email: rickyf@freightinvestor.com Mobile: (+44) 7868 708719

Jarryd Smith

Email: jarryds@freightinvestor.com Mobile: (+65) 8798 4987 Sam Twyford Email: samt@freightinvestor.com Mobile: (+44) 7729 118643

The information provided in this communication is not intended for retail clients. It is general in nature only and does not constitute advice or an offer to sell, or the solicitation of an offer to purchase any swap or other financial instruments, nor constitute any recommendation on our part. The information has been prepared without considering your investment objectives, financial situation, or knowledge and experience. This material is not a research report and is not intended as such. FIS is not responsible for any trading decisions taken based on this communication. Trading swaps and over-the-counter derivatives, exchange-traded derivatives, and options involve substantial risk and are not suitable for all investors. You are advised to perform an independent investigation to determine whether a transaction is suitable for you. No part of this material may be copied or duplicated in any form by any means or redistributed without our prior written consent. Freight Investor Services Ltd (FIS) is authorised and regulated by the Financial Conduct Authority (FRN: 211452) and is a member of the National Futures Association ("NFA"). Freight Investor Services PTE Ltd ('FIS PTE') is a private limited company, incorporated and registered in Singapore with company number 200603922G, and has subsidiary offices in India and Shanghai. Freight Investor Solutions DMCC ('FIS DMCC') is a private limited company, incorporated and registered in Dubai with company number DMCC1225. Further information about FIS including the location of its offices can be found on our website at freightinvestorservices.com