Fuel Oil Daily Morning Report

London +44 20 7090 1134 - info@freightinvestor.com | Singapore +65 6535 5189 - info@freightinvestor.asia | Shanghai +86 21 63012568

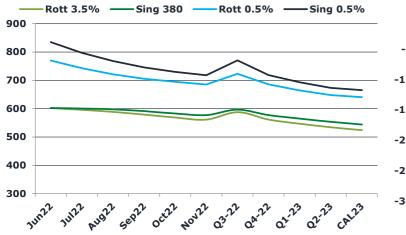
19 May 2022

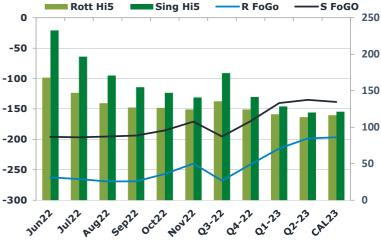
Brent

Oil and Energy Market News

It was a sea of red across the commodities complex yesterday. The complex was swept up in the risk-off move seen across assets, driven by equities. Whilst lockdowns in Shanghai are slowly unwinding, rising Covid cases in parts of Beijing and the port city of Tianjin have led to some districts going into lockdown, which has not helped sentiment. Further lockdowns in Tianjin is a key risk, given that its port is the largest in Northern China. It is pretty clear that with China's Covid-zero policy, demand risks will continue to linger. ICE Brent settled more than 2.5% lower yesterday, although it has managed to recover somewhat in early morning trading today.

110.53	Barges 3.5 %	Sing 380cst	Rott 0.5%	Sing 0.5%	Sing Hi5
Jun22	602.00	602.25	769.95	835.05	233
Jul22	595.75	600.75	742.95	797.55	197
Aug22	588.50	597.75	721.45	768.55	171
Sep22	579.00	591.25	705.95	746.05	155
Oct22	568.60	582.85	695.20	730.05	147
Nov22	561.35	577.10	685.70	718.05	141
Q3-22	587.75	596.60	723.45	770.70	174
Q4-22	561.52	577.27	685.95	718.72	141
Q1-23	546.60	564.77	664.53	693.30	129
Q2-23	534.27	553.35	648.20	673.63	120
CAL23	524.12	544.04	640.60	665.45	121





-138.25

116

-196.50

Fuel Oil Market News			Rott GOFO	Sing GOFO	R FoGo	S FoGO	Rott Hi5
OIL MARKET ROUND-UP: (Bloomberg)		Jun22	430.31	428.56	-262.25	-195.75	168
* Russia Oil Output Seen Down 10% in New Outlook,		Jul22	412.45	393.18	-265.25	-196.50	147
		Aug22	402.08	366.01	-269.25	-195.25	133
* Singapore Diesel Jumps to 20-Year High Amid Global Rally		Sep22	395.78	348.29	-268.75	-193.50	127
		Oct22	383.31	332.48	-256.75	-185.25	127
* Venezuela Oil Output May Rise 200KBD if Sanctions Eased		Nov22	363.78	311.78	-239.50	-170.75	124
* Shanghai Lockdown Easing Doesn't Mean End to		Q3-22	403.45	369.29	-267.75	-195.25	136
Shipping Snarls		Q4-22	365.35	311.54	-241.00	-170.00	124
* China Covid Cases Trending Down But Lockdown Threat		Q1-23	332.86	268.79	-215.00	-140.25	118
Remains		Q2-23	312.12	255.35	-198.25	-135.00	114

CAL23

312.95

259.74

Fuel Oil Daily Morning Report

London +44 20 7090 1134 - info@freightinvestor.com | Singapore +65 6535 5189 - info@freightinvestor.asia | Shanghai +86 21 63012568

19 May 2022

TIME SPREADS FUEL

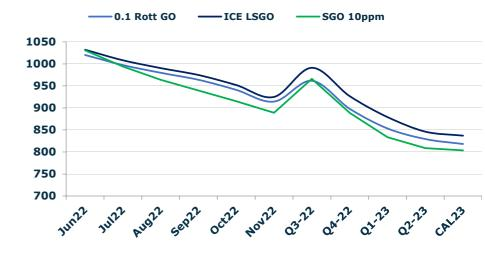
	Barges 3.5	S 380	Rott 0.5%	Sing 0.5%
Jun22/Jul22	6.25	1.50	27.00	37.50
Jul22/Aug22	7.25	3.00	21.50	29.00
Aug22/Sep22	9.50	6.50	15.50	22.50
Sep22/Oct22	10.40	8.40	10.75	16.00
Oct22/Nov22	7.25	5.75	9.50	12.00
Q3-22/Q4-22	26.23	19.33	37.50	51.98
Q4-22/Q1-23	14.92	12.50	21.42	25.42
Q1-23/Q2-23	12.33	11.42	16.33	19.67
CAL23/CAL24	53.18	43.39	51.7	41.80

GASOIL CURVES

	Rott 0.1	SGO 10ppm	ICE GO
Jun22	1020.3	1030.8	1032.3
Jul22	997.4	993.9	1008.2
Aug22	979.8	963.8	990.6
Sep22	964.0	939.5	974.8
Oct22	941.2	915.3	951.9
Nov22	914.4	888.9	925.1
Q3-22	961.7	965.9	991.2
Q4-22	898.3	888.8	926.9
Q1-23	853.6	833.6	879.5
Q2-23	829.4	808.7	846.4
CAL23	818.1	803.8	837.1

EW SPREAD

	EW380	EW0.5%
Jun22	0.25	65.10
Jul22	5.00	54.60
Aug22	9.25	47.10
Sep22	12.25	40.10
Oct22	14.25	34.85
Nov22	15.75	32.35
Q3-22	8.85	47.25
Q4-22	15.75	32.77
Q1-23	18.17	28.77
Q2-23	19.08	25.43
CAL23	19.00	24.85



Contact US:

Luke Longhurst Email: lukel@freightinvestor.com Mobile: (+44) 7966 968761

Jessie Deng

Email: jessied@freightinvestor.com Mobile: (+86) 13524516743

Ricky Forman

Email: rickyf@freightinvestor.com Mobile: (+44) 7868 708719

Jarryd Smith

Email: jarryds@freightinvestor.com Mobile: (+65) 8798 4987 Sam Twyford Email: samt@freightinvestor.com Mobile: (+44) 7729 118643

The information provided in this communication is not intended for retail clients. It is general in nature only and does not constitute advice or an offer to sell, or the solicitation of an offer to purchase any swap or other financial instruments, nor constitute any recommendation on our part. The information has been prepared without considering your investment objectives, financial situation, or knowledge and experience. This material is not a research report and is not intended as such. FIS is not responsible for any trading decisions taken based on this communication. Trading swaps and over-the-counter derivatives, exchange-traded derivatives, and options involve substantial risk and are not suitable for all investors. You are advised to perform an independent investigation to determine whether a transaction is suitable for you. No part of this material may be copied or duplicated in any form by any means or redistributed without our prior written consent. Freight Investor Services Ltd (FIS) is authorised and regulated by the Financial Conduct Authority (FRN: 211452) and is a member of the National Futures Association ("NFA"). Freight Investor Services PTE Ltd ('FIS PTE') is a private limited company, incorporated and registered in Singapore with company number 200603922G, and has subsidiary offices in India and Shanghai. Freight Investor Solutions DMCC ('FIS DMCC') is a private limited company, incorporated and registered in Dubai with company number DMCC1225. Further information about FIS including the location of its offices can be found on our website at freightinvestorservices.com