EMISSIONS | OIL | FERROUS | FREIGHT | AGRI | METALS | ENERGY | PHYSICAL FREIGHT |

# FIS

# **Fuel Oil Daily Evening Report**

London +44 20 7090 1134 - info@freightinvestor.com | Singapore +65 6535 5189 - info@freightinvestor.asia | Shanghai +86 21 63012568

## 08 June 2022

### **Oil and Energy Market News**

Brent crude oil front month futures ended the day up, printing \$122.53 at 1630BST. Highs in the day reached \$122.73 and lows touched \$120.45.

### EIA data, week ending 6/3

Crude oil: +2.0M

Domestic prod: 11.9MMbpd

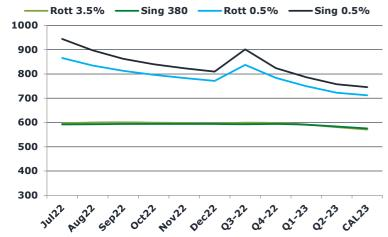
SPR: -7.3M Cushing: -1.6M Gasoline: -0.8M

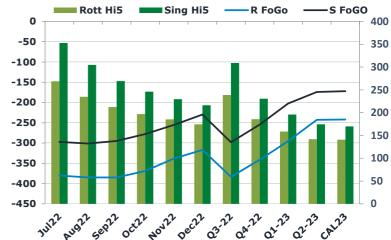
Impld mogas demand: 9.2Mbpd

Distillates: +2.6M Refiner utilz: 94.2% Total exports: 8.11Mbpd

### **Brent**

122.53	Barges 3.5 %	Sing 380cst	Rott 0.5%	Sing 0.5%	Sing Hi5
Jul22	596.60	591.60	865.50	944.25	353
Aug22	599.85	592.60	834.75	897.25	305
Sep22	600.35	593.60	812.75	862.75	269
Oct22	599.35	594.10	796.50	840.25	246
Nov22	598.10	593.60	783.50	823.25	230
Dec22	596.85	593.60	771.50	809.75	216
Q3-22	598.95	592.60	837.65	901.40	309
Q4-22	598.10	593.77	783.83	824.42	231
Q1-23	591.27	590.60	750.00	786.58	196
Q2-23	580.52	583.27	722.58	757.67	174
CAL23	570.91	575.12	711.81	745.23	170





### Fuel Oil Market News

The Barges crack opened at -25.95 this morning and ended the day printing -25.95. The Cal 23 crack was valued at -8.90.

The Singapore 0.5% crack ended the day trading at 28.80, with the Rott 0.5% crack printing 16.40 on both front months, respectively.

	Rott GOFO	Sing GOFO	R FoGo	S FoGO	Rott Hi5
Jul22	648.98	649.98	-380.00	-297.25	269
Aug22	619.72	605.77	-384.75	-301.00	235
Sep22	596.82	563.80	-384.50	-294.75	212
Oct22	565.90	523.81	-368.75	-277.75	197
Nov22	523.63	484.83	-338.25	-255.25	185
Dec22	491.48	445.72	-316.75	-229.50	175
Q3-22	621.80	606.48	-383.00	-297.75	239
Q4-22	527.00	484.79	-341.25	-254.25	186
Q1-23	453.62	398.55	-295.00	-202.50	159
Q2-23	384.62	348.40	-242.50	-174.00	142
CAL23	382.94	341.98	-242.00	-172.00	141

EMISSIONS | OIL | FERROUS | FREIGHT | AGRI | METALS | ENERGY | PHYSICAL FREIGHT |

# FIS

# **Fuel Oil Daily Evening Report**

London +44 20 7090 1134 - info@freightinvestor.com | Singapore +65 6535 5189 - info@freightinvestor.asia | Shanghai +86 21 63012568

## 08 June 2022

#### **TIME SPREADS FUEL**

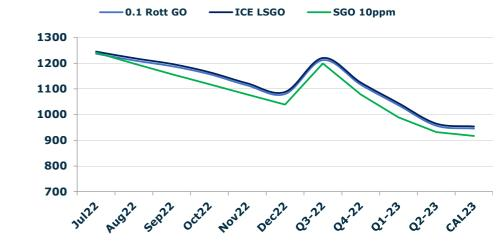
	Barges 3.5	S 380	Rott 0.5%	Sing 0.5%
Jul22/Aug22	-3.25	-1.00	30.75	47.00
Aug22/Sep22	-0.50	-1.00	22.00	34.50
Sep22/Oct22	1.00	-0.50	16.25	22.50
Oct22/Nov22	1.25	0.50	13.00	17.00
Nov22/Dec22	1.25	0.00	12.00	13.50
Q3-22/Q4-22	0.85	-1.17	53.82	76.98
Q4-22/Q1-23	6.83	3.17	33.83	37.83
Q1-23/Q2-23	10.75	7.33	27.42	28.92
CAL23/CAL24	55.00	44.50	77.9	89.61

### **GASOIL CURVES**

	Rott 0.1	SGO 10ppm	ICE GO
Jul22	1237.1	1241.6	1245.6
Aug22	1211.1	1198.4	1219.6
Sep22	1188.7	1157.4	1197.2
Oct22	1157.3	1117.9	1165.3
Nov22	1113.7	1078.4	1121.7
Dec22	1080.3	1039.3	1088.3
Q3-22	1212.3	1199.1	1220.8
Q4-22	1117.1	1078.6	1125.1
Q1-23	1036.9	989.2	1044.9
Q2-23	957.1	931.7	965.1
CAL23	945.8	917.1	953.8

## **EW SPREAD**

•		
	EW380	EW0.5%
Jul22	-5.00	78.75
Aug22	10.50	62.50
Sep22	-6.75	50.00
Oct22	-5.25	43.75
Nov22	-4.50	39.75
Dec22	-3.25	38.25
Q3-22	-6.35	63.75
Q4-22	-4.33	40.58
Q1-23	-0.67	36.58
Q2-23	2.75	35.08
CAL23	15.50	33.42



### **Contact US:**

Luke Longhurst

**Email:** lukel@freightinvestor.com **Mobile:** (+44) 7966 968761

**Jessie Deng** 

Email: jessied@freightinvestor.com

Mobile: (+86) 13524516743

**Ricky Forman** 

Email: rickyf@freightinvestor.com

Mobile: (+44) 7868 708719

**Jarryd Smith** 

Email: jarryds@freightinvestor.com

Mobile: (+65) 8798 4987

Sam Twyford

Email: samt@freightinvestor.com Mobile: (+44) 7729 118643

The information provided in this communication is not intended for retail clients. It is general in nature only and does not constitute advice or an offer to sell, or the solicitation of an offer to purchase any swap or other financial instruments, nor constitute any recommendation on our part. The information has been prepared without considering your investment objectives, financial situation, or knowledge and experience. This material is not a research report and is not intended as such. FIS is not responsible for any trading decisions taken based on this communication. Trading swaps and over-the-counter derivatives, exchange-traded derivatives, and options involve substantial risk and are not suitable for all investors. You are advised to perform an independent investigation to determine whether a transaction is suitable for you. No part of this material may be copied or duplicated in any form by any means or redistributed without our prior written consent. Freight Investor Services Ltd (FIS) is authorised and regulated by the Financial Conduct Authority (FRN: 211452) and is a member of the National Futures Association ("NFA"). Freight Investor Services PTE Ltd ('FIS PTE') is a private limited company, incorporated and registered in Singapore with company number 200603922G, and has subsidiary offices in India and Shanghai. Freight Investor Solutions DMCC ('FIS DMCC') is a private limited company, incorporated and registered in Dubai with company number DMCC1225. Further information about FIS including the location of its offices can be found on our website at freightinvestorservices.com