EMISSIONS | OIL | FERROUS | FREIGHT | AGRI | METALS | ENERGY | PHYSICAL FREIGHT |

FIS

Fuel Oil Daily Evening Report

London +44 20 7090 1134 - info@freightinvestor.com | Singapore +65 6535 5189 - info@freightinvestor.asia | Shanghai +86 21 63012568

20 June 2022

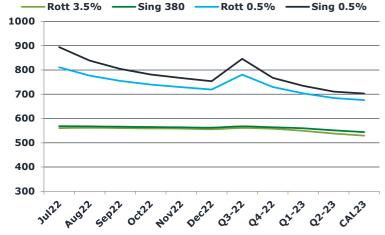
Oil and Energy Market News

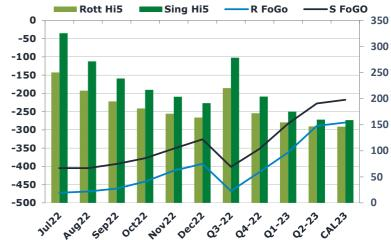
Brent crude oil front month futures ended the day up, printing \$113.82 at 1630BST. Highs in the day reached \$114.38 and lows touched \$111.52.

- *BIDEN SAYS US RECESSION ISN'T INEVITABLE
- *BIDEN SAYS IT'S `VERY LIKELY' UKRAINE TO BECOME EU MEMBER
- *BIDEN SAYS HIS TEAM IS MEETING OIL-COMPANY CEOS THIS WEEK
- *BIDEN SAYS OIL-FIRM CEOS TO BE ASKED TO JUSTIFY THEIR PROFITS

Brent

113.82	Barges 3.5 %	Sing 380cst	Rott 0.5%	Sing 0.5%	Sing Hi5
Jul22	560.40	568.40	810.60	893.80	325
Aug22	561.40	567.15	776.85	838.55	271
Sep22	560.15	565.90	754.85	804.55	239
Oct22	558.90	564.65	740.10	781.55	217
Nov22	558.15	563.40	729.35	767.05	204
Dec22	555.90	562.40	719.60	753.80	191
Q3-22	560.65	567.15	780.75	845.65	279
Q4-22	557.65	563.48	729.68	767.47	204
Q1-23	549.15	559.32	703.68	734.30	175
Q2-23	537.57	550.90	684.43	710.55	160
CAL23	529.50	543.67	675.70	702.38	159





Fuel Oil Market News

The Barges crack opened at -22.80 this morning and ended the day printing -22.75. The Cal 23 crack was valued at -11.00.

The Singapore 0.5% crack ended the day trading at 29.75, with the Rott 0.5% crack printing 16.65 on both front months, respectively.

	Rott GOFO	Sing GOFO	R FoGo	S FoGO	Rott Hi5
Jul22	722.42	730.42	-472.25	-405.00	250
Aug22	683.98	676.17	-468.50	-404.75	215
Sep22	655.43	631.97	-460.75	-393.25	195
Oct22	622.35	594.48	-441.25	-377.50	181
Nov22	582.98	554.76	-411.75	-351.00	171
Dec22	556.53	517.02	-392.75	-325.50	164
Q3-22	687.25	679.61	-467.25	-401.00	220
Q4-22	587.29	555.42	-415.25	-351.50	172
Q1-23	516.40	457.52	-361.75	-282.50	155
Q2-23	435.96	386.84	-289.00	-227.25	147
CAL23	426.14	376.16	-280.00	-217.50	146

EMISSIONS | OIL | FERROUS | FREIGHT | AGRI | METALS | ENERGY | PHYSICAL FREIGHT |

FIS

Fuel Oil Daily Evening Report

London +44 20 7090 1134 - info@freightinvestor.com | Singapore +65 6535 5189 - info@freightinvestor.asia | Shanghai +86 21 63012568

20 June 2022

TIME SPREADS FUEL

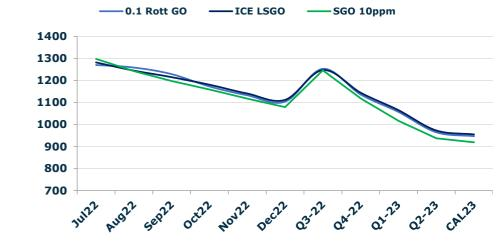
Jul22/Aug22 -3.00 1.25 33.75 55.25 Aug22/Sep22 -1.00 1.25 22.00 34.00 Sep22/Oct22 1.25 1.25 14.75 23.00 Oct22/Nov22 1.25 1.25 10.75 14.50 Nov22/Dec22 0.75 1.00 9.75 13.25		Barges 3.5	S 380	Rott 0.5%	Sing 0.5%
Sep22/Oct22 1.25 1.25 14.75 23.00 Oct22/Nov22 1.25 1.25 10.75 14.50	Jul22/Aug22	-3.00	1.25	33.75	55.25
Oct22/Nov22 1.25 1.25 10.75 14.50	Aug22/Sep22	-1.00	1.25	22.00	34.00
	Sep22/Oct22	1.25	1.25	14.75	23.00
Nov22/Dec22 0.75 1.00 9.75 13.25	Oct22/Nov22	1.25	1.25	10.75	14.50
	Nov22/Dec22	0.75	1.00	9.75	13.25
Q3-22/Q4-22 3.00 3.67 51.07 78.18	Q3-22/Q4-22	3.00	3.67	51.07	78.18
Q4-22/Q1-23 8.50 4.17 26.00 33.17	Q4-22/Q1-23	8.50	4.17	26.00	33.17
Q1-23/Q2-23 11.58 8.42 19.25 23.75	Q1-23/Q2-23	11.58	8.42	19.25	23.75
CAL23/CAL24 55.00 44.50 83.2 63.21	CAL23/CAL24	55.00	44.50	83.2	63.21

GASOIL CURVES

	Rott 0.1	SGO 10ppm	ICE GO
Jul22	1270.8	1298.8	1282.8
Aug22	1259.4	1243.3	1245.4
Sep22	1229.6	1197.9	1215.6
Oct22	1173.3	1159.1	1181.3
Nov22	1133.1	1118.2	1141.1
Dec22	1104.4	1079.4	1112.4
Q3-22	1253.3	1246.8	1247.9
Q4-22	1136.9	1118.9	1144.9
Q1-23	1057.5	1016.8	1065.5
Q2-23	965.5	937.7	973.5
CAL23	947.6	919.8	955.6

EW SPREAD

	EW380	EW0.5%
Jul22	8.00	83.20
Aug22	5.75	61.70
Sep22	5.75	49.70
Oct22	5.75	41.45
Nov22	5.25	37.70
Dec22	6.50	34.20
Q3-22	6.50	64.90
Q4-22	5.83	37.78
Q1-23	10.17	30.62
Q2-23	13.33	26.12
CAL23	4.25	26.68



Contact US:

Luke Longhurst

Email: lukel@freightinvestor.com Mobile: (+44) 7966 968761

Jessie Deng

Email: jessied@freightinvestor.com

Mobile: (+86) 13524516743

Ricky Forman

Email: rickyf@freightinvestor.com

Mobile: (+44) 7868 708719

Jarryd Smith

Email: jarryds@freightinvestor.com

Mobile: (+65) 8798 4987

Sam Twyford

Email: samt@freightinvestor.com

Mobile: (+44) 7729 118643

The information provided in this communication is not intended for retail clients. It is general in nature only and does not constitute advice or an offer to sell, or the solicitation of an offer to purchase any swap or other financial instruments, nor constitute any recommendation on our part. The information has been prepared without considering your investment objectives, financial situation, or knowledge and experience. This material is not a research report and is not intended as such. FIS is not responsible for any trading decisions taken based on this communication. Trading swaps and over-the-counter derivatives, exchange-traded derivatives, and options involve substantial risk and are not suitable for all investors. You are advised to perform an independent investigation to determine whether a transaction is suitable for you. No part of this material may be copied or duplicated in any form by any means or redistributed without our prior written consent. Freight Investor Services Ltd (FIS) is authorised and regulated by the Financial Conduct Authority (FRN: 211452) and is a member of the National Futures Association ("NFA"). Freight Investor Services PTE Ltd ('FIS PTE') is a private limited company, incorporated and registered in Singapore with company number 200603922G, and has subsidiary offices in India and Shanghai. Freight Investor Solutions DMCC ('FIS DMCC') is a private limited company, incorporated and registered in Dubai with company number DMCC1225. Further information about FIS including the location of its offices can be found on our website at freightinvestorservices.com