EMISSIONS | OIL | FERROUS | FREIGHT | AGRI | METALS | ENERGY | PHYSICAL FREIGHT |

# FIS

# **Fuel Oil Daily Evening Report**

London +44 20 7090 1134 - info@freightinvestor.com | Singapore +65 6535 5189 - info@freightinvestor.asia | Shanghai +86 21 63012568

# 27 June 2022

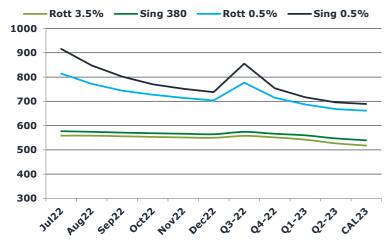
# **Oil and Energy Market News**

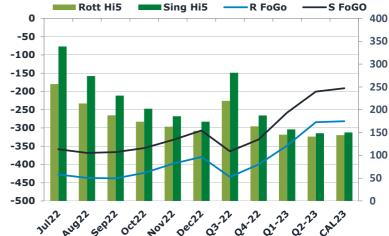
Russia's seaborne crude exports plunged last week, but the drop probably doesn't indicate that sanctions are starting to bite. Flows from Russian ports were down week-on-week by 20%, falling to their lowest level since the week ended March 25. They are expected to bounce back though, with the dip most likely due to maintenance work at the key Baltic port of Primorsk, or the pipeline serving it.

- \*Key Developments\* from the G7
- \*Expected to Agree on Exploring a Price Cap on Russian Oil
- \*Russia Defaults on Foreign Debt for First Time Since 1918
- \*Putin to Leave Russia for First Time Since the Ukraine Invasion

### **Brent**

114.74	Barges 3.5 %	Sing 380cst	Rott 0.5%	Sing 0.5%	Sing Hi5
Jul22	558.00	576.75	814.20	915.50	339
Aug22	558.25	574.00	772.20	847.75	274
Sep22	555.75	571.00	743.70	802.00	231
Oct22	553.25	568.00	726.95	770.25	202
Nov22	551.00	566.00	713.95	751.75	186
Dec22	549.50	564.00	703.45	738.00	174
Q3-22	557.35	573.90	776.70	855.10	281
Q4-22	551.25	566.00	714.78	753.33	187
Q1-23	541.83	559.58	687.12	716.58	157
Q2-23	526.67	547.17	668.03	695.83	149
CAL23	517.17	538.83	661.37	689.13	150





### Fuel Oil Market News

The Barges crack opened weaker at -21.90 this morning and ended the day printing -22.70. The Cal 23 crack was valued at -10.35.

The Singapore 0.5% crack ended the day trading at 33.60, with the Rott 0.5% crack printing 17.65 on both front months, respectively.

	Rott GOFO	Sing GOFO	R FoGo	S FoGO	Rott Hi5
Jul22	683.73	696.98	-427.50	-358.25	256
Aug22	650.46	642.00	-436.50	-368.25	214
Sep22	626.04	596.94	-438.00	-366.00	188
Oct22	596.78	557.48	-423.00	-355.25	174
Nov22	561.04	518.50	-398.00	-332.75	163
Dec22	533.11	480.65	-379.25	-306.75	154
Q3-22	653.40	645.29	-434.00	-364.00	219
Q4-22	563.64	518.88	-400.00	-331.50	164
Q1-23	493.59	414.78	-348.25	-257.75	145
Q2-23	425.44	348.98	-284.00	-200.25	141
CAL23	425.92	341.19	-281.75	-191.00	144

EMISSIONS | OIL | FERROUS | FREIGHT | AGRI | METALS | ENERGY | PHYSICAL FREIGHT |



# Fuel Oil Daily Evening Report

London +44 20 7090 1134 - info@freightinvestor.com | Singapore +65 6535 5189 - info@freightinvestor.asia | Shanghai +86 21 63012568

# 27 June 2022

#### **TIME SPREADS FUEL**

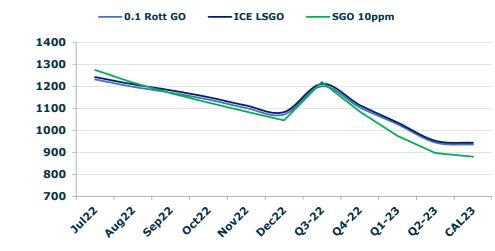
#### Barges 3.5 S 380 Rott 0.5% Sing 0.5% Jul22/Aug22 -4.25 2.75 42.00 67.75 28.50 Aug22/Sep22 -0.25 3.00 45.75 16.75 Sep22/Oct22 2.50 3.00 31.75 Oct22/Nov22 2.50 2.00 13.00 18.50 2.25 2.00 10.50 Nov22/Dec22 13.75 Q3-22/Q4-22 6.10 7.90 61.92 101.77 9.42 6.42 27.67 Q4-22/Q1-23 36.75 Q1-23/Q2-23 12.42 19.08 15.17 20.75 47.50 42.00 73.7 52.29 CAL23/CAL24

### **GASOIL CURVES**

	Rott 0.1	SGO 10ppm	ICE GO
Jul22	1230.7	1273.7	1241.7
Aug22	1197.7	1216.0	1208.7
Sep22	1170.8	1167.9	1181.8
Oct22	1139.0	1125.5	1150.0
Nov22	1101.0	1084.5	1112.0
Dec22	1071.6	1044.6	1082.6
Q3-22	1199.8	1219.2	1210.8
Q4-22	1103.9	1084.9	1114.9
Q1-23	1027.4	974.4	1035.4
Q2-23	944.1	896.1	952.1
CAL23	935.1	880.0	943.1

#### **EW SPREAD**

	EW380	EW0.5%
Jul22	18.75	101.30
Aug22	15.75	75.55
Sep22	15.25	58.30
Oct22	14.75	43.30
Nov22	15.00	37.80
Dec22	14.50	34.55
Q3-22	16.55	78.40
Q4-22	14.75	38.55
Q1-23	17.75	29.47
Q2-23	20.50	27.80
CAL23	5.00	27.76



#### **Contact US:**

**Luke Longhurst** 

Email: lukel@freightinvestor.com Mobile: (+44) 7966 968761

**Jessie Deng** 

Email: jessied@freightinvestor.com

Mobile: (+86) 13524516743

**Ricky Forman** 

Email: rickyf@freightinvestor.com

Mobile: (+44) 7868 708719

**Jarryd Smith** 

Email: jarryds@freightinvestor.com

Mobile: (+65) 8798 4987

Sam Twyford

Email: samt@freightinvestor.com Mobile: (+44) 7729 118643

The information provided in this communication is not intended for retail clients. It is general in nature only and does not constitute advice or an offer to sell, or the solicitation of an offer to purchase any swap or other financial instruments, nor constitute any recommendation on our part. The information has been prepared without considering your investment objectives, financial situation, or knowledge and experience. This material is not a research report and is not intended as such. FIS is not responsible for any trading decisions taken based on this communication. Trading swaps and over-the-counter derivatives, exchange-traded derivatives, and options involve substantial risk and are not suitable for all investors. You are advised to perform an independent investigation to determine whether a transaction is suitable for you. No part of this material may be copied or duplicated in any form by any means or redistributed without our prior written consent. Freight Investor Services Ltd (FIS) is authorised and regulated by the Financial Conduct Authority (FRN: 211452) and is a member of the National Futures Association ("NFA"). Freight Investor Services PTE Ltd ('FIS PTE') is a private limited company, incorporated and registered in Singapore with company number 200603922G, and has subsidiary offices in India and Shanghai. Freight Investor Solutions DMCC ('FIS DMCC') is a private limited company, incorporated and registered in Dubai with company number DMCC1225. Further information about FIS including the location of its offices can be found on our website at freightinvestorservices.com