EMISSIONS | <mark>OIL</mark> | FERROUS | FREIGHT | AGRI | METALS | ENERGY | PHYSICAL FREIGHT |

FIS

Fuel Oil Daily Evening Report

London +44 20 7090 1134 - info@freightinvestor.com | Singapore +65 6535 5189 - info@freightinvestor.asia | Shanghai +86 21 63012568

28 July 2022

Oil and Energy Market News

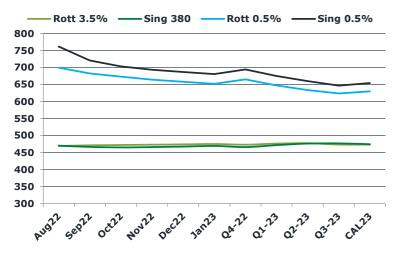
Brent Crude Futures for September rose over \$1 a barrel today, segueing yesterdays \$2.22 rise. This came off the back of higher risk appetite from investors since a there's been a rebound in US Gasoline demand and much lower than expected inventories of crude.

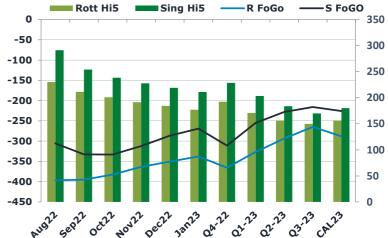
Soaring oil and gas prices have seen energy companies such as Repsol, TotalEnergies and Shell recording record high profits for Q222. Repsol saw quadruple the earnings in Q2 compared to the same period in 2021.

Brent Crude is pegged at \$107.65 1650 BST.

Brent

107.65	Barges 3.5 %	Sing 380cst	Rott 0.5%	Sing 0.5%	Sing Hi5
Aug22	469.25	470.50	699.45	761.65	291
Sep22	471.25	466.50	682.70	720.65	254
Oct22	472.25	465.00	673.20	703.40	238
Nov22	473.00	466.00	664.45	693.65	228
Dec22	474.00	467.50	658.20	686.65	219
Jan23	475.25	469.50	652.20	680.65	211
Q4-22	473.10	466.15	665.30	694.55	228
Q1-23	476.42	471.75	647.28	675.23	203
Q2-23	477.33	476.33	633.87	659.98	184
Q3-23	473.58	476.92	623.53	646.82	170
CAL23	473.44	474.54	629.78	654.42	180





Fuel Oil Market News

Vitol Bunkers has expanded to the UAE's largest container port, Jebel Ali, in a bid to bolster its Physical supply field. Here, they will offer conventional marine fuels produced at their Fujairah refinery as well as biofuel blends.

Shipping firm NYK has launched its first trial of 100% bunker biofuel – testing biodiesel from a Finnish refiner Neste in a Japanese ship.

The low sulphur Euro crack saw some good liquidity today, trading heavily from 1600 BST between \$7.50 and \$7.65.

The Sing.5 crack is pegged at \$17.35 at the UK market close.

	D # 0050	0: 0050	D.E. O.	0.5.00	D 11 1175
	Rott GOFO	Sing GOFO	R FoGo	S FoGO	Rott Hi5
Aug22	626.79	596.54	-396.50	-305.50	230
Sep22	606.17	586.76	-394.75	-332.50	211
Oct22	583.40	571.50	-382.50	-333.00	201
Nov22	554.71	539.95	-363.25	-312.25	191
Dec22	534.34	505.67	-350.25	-286.50	184
Jan23	514.79	480.20	-337.75	-269.00	177
Q4-22	557.45	539.23	-365.25	-310.75	192
Q1-23	497.63	458.58	-326.75	-255.00	171
Q2-23	450.03	411.54	-293.50	-228.00	157
Q3-23	414.90	385.62	-265.00	-215.75	150
CAL23	444.36	405.51	-288.00	-225.75	156

EMISSIONS | OIL | FERROUS | FREIGHT | AGRI | METALS | ENERGY | PHYSICAL FREIGHT |

FIS

Fuel Oil Daily Evening Report

London +44 20 7090 1134 - info@freightinvestor.com | Singapore +65 6535 5189 - info@freightinvestor.asia | Shanghai +86 21 63012568

28 July 2022

TIME SPREADS FUEL

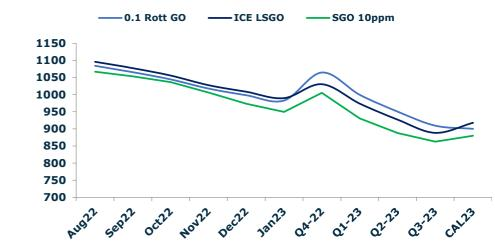
	Barges 3.5	S 380	Rott 0.5%	Sing 0.5%
Aug22/Sep22	-2.00	4.00	16.75	41.00
Sep22/Oct22	-1.00	1.50	9.50	17.25
Oct22/Nov22	-0.75	-1.00	8.75	9.75
Nov22/Dec22	-1.00	-1.50	6.25	7.00
Dec22/Jan23	-1.25	-2.00	6.00	6.00
Q4-22/Q1-23	-3.32	-5.60	18.02	19.32
Q1-23/Q2-23	-0.92	-4.58	13.42	15.25
Q2-23/Q3-23	3.75	-0.58	10.33	13.17
CAL23/CAL24	12.00	4.00	28.3	38.75

GASOIL CURVES

	Rott 0.1	SGO 10ppm	ICE GO
Aug22	1084.0	1067.0	1096.0
Sep22	1065.4	1053.3	1077.4
Oct22	1044.7	1036.5	1055.7
Nov22	1017.7	1006.0	1027.7
Dec22	998.3	973.2	1008.3
Jan23	983.0	949.7	990.0
Q4-22	1064.7	1005.4	1030.6
Q1-23	999.7	930.3	974.0
Q2-23	950.8	887.9	927.4
Q3-23	909.6	862.5	888.5
CAL23	900.3	880.0	917.8

EW SPREAD

EW380	EW0.5%
1.25	62.20
-4.75	37.95
-7.25	30.20
-7.00	29.20
-6.50	28.45
-5.75	28.45
-6.95	29.25
-4.67	27.95
-1.00	26.12
3.33	23.28
2.70	24.64
	1.25 -4.75 -7.25 -7.00 -6.50 -5.75 -6.95 -4.67 -1.00 3.33



Contact US:

Luke Longhurst

Email: lukel@freightinvestor.com **Mobile:** (+44) 7966 968761

Jessie Deng

Email: jessied@freightinvestor.com

Mobile: (+86) 13524516743

Ricky Forman

Email: rickyf@freightinvestor.com **Mobile:** (+44) 7868 708719

Jarryd Smith

Email: jarryds@freightinvestor.com

Mobile: (+65) 8798 4987

Sam Twyford

Email: samt@freightinvestor.com Mobile: (+44) 7729 118643

The information provided in this communication is not intended for retail clients. It is general in nature only and does not constitute advice or an offer to sell, or the solicitation of an offer to purchase any swap or other financial instruments, nor constitute any recommendation on our part. The information has been prepared without considering your investment objectives, financial situation, or knowledge and experience. This material is not a research report and is not intended as such. FIS is not responsible for any trading decisions taken based on this communication. Trading swaps and over-the-counter derivatives, exchange-traded derivatives, and options involve substantial risk and are not suitable for all investors. You are advised to perform an independent investigation to determine whether a transaction is suitable for you. No part of this material may be copied or duplicated in any form by any means or redistributed without our prior written consent. Freight Investor Services Ltd (FIS) is authorised and regulated by the Financial Conduct Authority (FRN: 211452) and is a member of the National Futures Association ("NFA"). Freight Investor Services PTE Ltd ("FIS PTE") is a private limited company, incorporated and registered in Singapore with company number 200603922G, and has subsidiary offices in India and Shanghai. Freight Investor Solutions DMCC ("FIS DMCC") is a private limited company, incorporated and registered in Dubai with company number DMCC1225. Further information about FIS including the location of its offices can be found